

Kuriyama of America, Inc.





Index of Products by Series

2001™ Series Hose	10	SBDC™ TigerClamps™	59
2020™ Series Hose	12	SBDCR™ TigerClamps™	59
AL-MHA	59	SH™ Series Hose	
AL-MHD	59	SLV-DRP™ Banding Sleeves	58
AL-MHM	59	SLV-VAP™ Banding Sleeves	58
AL-MHS	59	SLV-VLT™ Banding Sleeves	58
AMPH™ Amphibian™ Series Hose	24	STIG™ Series Hose	25
BARK™ "Bark Hose" Series Hose	35	TAQ™	16
BCCF™ Banding Coils	57	TBLU™ Tiger™ Blue Series Hose	
BCRT™ Banding Coils	57	TG™ Tiger™ Green Series Hose	50
BCWF™ Banding Coils		TR1™ Tiger™ Series Hose	
BW™ "Blue Water" Series Hose	42	THT™ Tiger™ Series Hose	23
CF™ Cold Flex™ Series Hose	43	TRED™ Tiger™ Red Series Hose	52
CG™/CG-SL™ "Cover Guard" Series Hose	39	TSD™ Tiger™ Series Hose	53
F™ Tiger™ Suction Series Hose	41	TY™ Tiger™ Yellow Series Hose	51
FMCR [™] "Spa Hose" Series Hose	49	UBK™ Series Hose	29
FT™ Series Hose	19	UF1™ Ureflex™ Series Hose	27
G™ Tiger™ Suction Series Hose	41	UF2™ Ureflex™ Series Hose	26
GC-C [™] "Ground Cover" Series Hose	33	UFC™ Ureflex™ Series Hose	28
GT™ Series Hose	38	UV1™ Urevac™ Series Hose	37
GTF™ Series Hose	20	UVE™ Urevac™ Series Hose	37
GTFE™ Series Hose	20	UV2™ Urevac™ Series Hose	31
GTG™ Series Hose	38	UV3™ Urevac™ Series Hose	30
H™ Series Hose	40	UVF™ Series Hose	21
J™ Series Hose	40	UVFE™ Series Hose	21
K™ Series Hose	40	UVPE™ Series Hose	
LK™ Lawn King™ Series Hose	36	VLT-SD™ Voltbuster™ Series Hose	13
LKC™ Lawn King™ Series Hose	36	VOLT™ Voltbuster™ Series Hose	11
MH™ "Marine Hose" Series Hose	48	W™ Series Hose	44
MILK™ Series Hose	18	WBS™ Series Hose	15
MILK-LT™ Series Hose	18	WE™ Series Hose	9
MULCH™ Series Hose	34	WG™ Series Hose	47
MULCH-LT™ Series Hose	34	WH™ Series Hose	45
ORV™ Series Hose	55	WOR™ Series Hose	54
OV™ Oil Vac™ Series Hose	56	WST™ Series Hose	46
PF™ Plas-T-Flow™ Series Hose	14	WSTF™ Series Hose	17
S™ Tiger™ Suction Series Hose	41	WT™ Series Hose	8

Index of Reference Pages

Accessories59	Index of Products by Series	2
Application Guide6-7	Index of Reference Pages	2
Care and Maintenance65	PVC and Polyurethane Resistance Guide69-	-72
Cautionary Statement and Limited Warranty Back Cover	Quality Assurance	.63
Chemical Resistance Guides and Warning 68-74	Recommended Practices	.6
Compliance Footnotes for Tigerflex [™] Catalog Products63	SBR Chemical Resistance Guide	.74
Effect of Temperature on Working Pressure & Vacuum Ratings67	Storage and Handling	.66
EPDM Chemical Resistance Guide73	Table of Contents	3
Features and Advantages Catalog Icon Guide4	Tigerflex [™] Accessories Compatability Chart60-	-62
Features and Advantages Guide by Hose Series5	Tigerflex [™] Products Custom Inquiry Form	.75
Flexibility64	Working Pressure Ratings	.67

NOTE: Although every effort has been made to accurately show the color of the Tigerflex™ hoses in this catalog, because of the limitations of four-color process printing some of the colors shown herein may not be exact.

Table of Contents

Application Guide6-7	
Features and Advantages Catalog Icon Guide 4	
Features and Advantages Guide by Hose Series5	
Index of Products by Series2	
Index of Reference Pages2	
Table of Contents3	
Food Grade:	
WT™ Series Hose8	Ī
WE™ Series Hose9	
2001™ Series Hose10	
Voltbuster™ VOLT™ Series Hose12	
2020™ Series Hose	
Voltbuster™ VLT-SD™ Series Hose14	
WBS™ Series Hose15	
TAQ™ Series Hose16	
WSTF™ Series Hose17	
MILK TM Series Hose	
MILK-LT™ Series Hose18	
FT™ Series Hose19	
GTF TM Series Hose20	
GTFE™ Series Hose20	
UVF TM Series Hose21	
UVFE™ Series Hose21	
Plas-T-Flow TM PF TM Series Hose14	
Material Handling:	
Tiger™ TR1™ Series Hose22	
Tiger™ TR1™ Series Hose	
Tiger™ TR1™ Series Hose 22 Tiger™ THT™ Series Hose 23 Amphibian™ AMPH™ Series Hose 24	
Tiger™ TR1™ Series Hose 22 Tiger™ THT™ Series Hose 23 Amphibian™ AMPH™ Series Hose 24 Ureflex™ UF2™ Series Hose 26	
Tiger™ TR1™ Series Hose 22 Tiger™ THT™ Series Hose 23 Amphibian™ AMPH™ Series Hose 24 Ureflex™ UF2™ Series Hose 26 Ureflex™ UF1™ Series Hose 27	
Tiger™ TR1™ Series Hose 22 Tiger™ THT™ Series Hose 23 Amphibian™ AMPH™ Series Hose 24 Ureflex™ UF2™ Series Hose 26 Ureflex™ UF1™ Series Hose 27 UBK™ Series Hose 29	
Tiger™ TR1™ Series Hose 22 Tiger™ THT™ Series Hose 23 Amphibian™ AMPH™ Series Hose 24 Ureflex™ UF2™ Series Hose 26 Ureflex™ UF1™ Series Hose 27 UBK™ Series Hose 29 Ureflex™ UFC™ Series Hose 28	
Tiger™ TR1™ Series Hose 22 Tiger™ THT™ Series Hose 23 Amphibian™ AMPH™ Series Hose 24 Ureflex™ UF2™ Series Hose 26 Ureflex™ UF1™ Series Hose 27 UBK™ Series Hose 29 Ureflex™ UFC™ Series Hose 28 Urevac™ UV3™ Series Hose 30	
Tiger™ TR1™ Series Hose 22 Tiger™ THT™ Series Hose 23 Amphibian™ AMPH™ Series Hose 24 Ureflex™ UF2™ Series Hose 26 Ureflex™ UF1™ Series Hose 27 UBK™ Series Hose 29 Ureflex™ UFC™ Series Hose 28 Urevac™ UV3™ Series Hose 30 Urevac™ UV2™ Series Hose 31	
Tiger™ TR1™ Series Hose 22 Tiger™ THT™ Series Hose 23 Amphibian™ AMPH™ Series Hose 24 Ureflex™ UF2™ Series Hose 26 Ureflex™ UF1™ Series Hose 27 UBK™ Series Hose 29 Ureflex™ UFC™ Series Hose 28 Urevac™ UV3™ Series Hose 30 Urevac™ UV2™ Series Hose 31 UVPE™ Series Hose 32	
Tiger™ TR1™ Series Hose 22 Tiger™ THT™ Series Hose 23 Amphibian™ AMPH™ Series Hose 24 Ureflex™ UF2™ Series Hose 26 Ureflex™ UF1™ Series Hose 27 UBK™ Series Hose 29 Ureflex™ UFC™ Series Hose 28 Urevac™ UV3™ Series Hose 30 Urevac™ UV2™ Series Hose 31 UVPE™ Series Hose 32 "Ground Cover" GC-C™ Series Hose 33	
Tiger™ TR1™ Series Hose 22 Tiger™ THT™ Series Hose 23 Amphibian™ AMPH™ Series Hose 24 Ureflex™ UF2™ Series Hose 26 Ureflex™ UF1™ Series Hose 27 UBK™ Series Hose 29 Ureflex™ UFC™ Series Hose 28 Urevac™ UV3™ Series Hose 30 Urevac™ UV2™ Series Hose 31 UVPE™ Series Hose 32 "Ground Cover" GC-C™ Series Hose 33 MULCH™ Series Hose 34	
Tiger™ TR1™ Series Hose 22 Tiger™ THT™ Series Hose 23 Amphibian™ AMPH™ Series Hose 24 Ureflex™ UF2™ Series Hose 26 Ureflex™ UF1™ Series Hose 27 UBK™ Series Hose 29 Ureflex™ UFC™ Series Hose 28 Urevac™ UV3™ Series Hose 30 Urevac™ UV2™ Series Hose 31 UVPE™ Series Hose 32 "Ground Cover" GC-C™ Series Hose 33 MULCH™ Series Hose 34 MULCH-LT™ Series Hose 34	
Tiger™ TR1™ Series Hose 22 Tiger™ THT™ Series Hose 23 Amphibian™ AMPH™ Series Hose 24 Ureflex™ UF2™ Series Hose 26 Ureflex™ UF1™ Series Hose 27 UBK™ Series Hose 29 Ureflex™ UFC™ Series Hose 28 Urevac™ UV3™ Series Hose 30 Urevac™ UV2™ Series Hose 31 UVPE™ Series Hose 32 "Ground Cover" GC-C™ Series Hose 33 MULCH™ Series Hose 34 MULCH-LT™ Series Hose 34 "Bark Hose" BARK™ Series Hose 35	
Tiger™ TR1™ Series Hose 22 Tiger™ THT™ Series Hose 23 Amphibian™ AMPH™ Series Hose 24 Ureflex™ UF2™ Series Hose 26 Ureflex™ UF1™ Series Hose 27 UBK™ Series Hose 29 Ureflex™ UFC™ Series Hose 28 Urevac™ UV3™ Series Hose 30 Urevac™ UV2™ Series Hose 31 UVPE™ Series Hose 32 "Ground Cover" GC-C™ Series Hose 33 MULCH™ Series Hose 34 MULCH-LT™ Series Hose 34 "Bark Hose" BARK™ Series Hose 35 STIG™ Series Hose 24	
Tiger™ TR1™ Series Hose 22 Tiger™ THT™ Series Hose 23 Amphibian™ AMPH™ Series Hose 24 Ureflex™ UF2™ Series Hose 26 Ureflex™ UF1™ Series Hose 27 UBK™ Series Hose 29 Ureflex™ UFC™ Series Hose 28 Urevac™ UV3™ Series Hose 30 Urevac™ UV2™ Series Hose 31 UVPE™ Series Hose 32 "Ground Cover" GC-C™ Series Hose 33 MULCH™ Series Hose 34 MULCH-LT™ Series Hose 34 MULCH-LT™ Series Hose 35 STIG™ Series Hose 24 Ducting:	
Tiger™ TR1™ Series Hose 22 Tiger™ THT™ Series Hose 23 Amphibian™ AMPH™ Series Hose 24 Ureflex™ UF2™ Series Hose 26 Ureflex™ UF1™ Series Hose 27 UBK™ Series Hose 29 Ureflex™ UFC™ Series Hose 28 Urevac™ UV3™ Series Hose 30 Urevac™ UV2™ Series Hose 31 UVPE™ Series Hose 32 "Ground Cover" GC-C™ Series Hose 33 MULCH™ Series Hose 34 MULCH-LT™ Series Hose 34 "Bark Hose" BARK™ Series Hose 35 STIG™ Series Hose 24 Ducting: Lawn King™ LK™ Series Hose 36	
Tiger™ TR1™ Series Hose 22 Tiger™ THT™ Series Hose 23 Amphibian™ AMPH™ Series Hose 24 Ureflex™ UF2™ Series Hose 26 Ureflex™ UF1™ Series Hose 27 UBK™ Series Hose 29 Ureflex™ UFC™ Series Hose 28 Urevac™ UV3™ Series Hose 30 Urevac™ UV2™ Series Hose 31 UVPE™ Series Hose 32 "Ground Cover" GC-C™ Series Hose 33 MULCH™ Series Hose 34 MULCH-LT™ Series Hose 34 "Bark Hose" BARK™ Series Hose 35 STIG™ Series Hose 24 Ducting: Lawn King™ LK™ Series Hose 36 Lawn King™ LK™ Series Hose 36	
Tiger™ TR1™ Series Hose 22 Tiger™ THT™ Series Hose 23 Amphibian™ AMPH™ Series Hose 24 Ureflex™ UF2™ Series Hose 26 Ureflex™ UF1™ Series Hose 27 UBK™ Series Hose 29 Ureflex™ UFC™ Series Hose 28 Urevac™ UV3™ Series Hose 30 Urevac™ UV2™ Series Hose 31 UVPE™ Series Hose 32 "Ground Cover" GC-C™ Series Hose 33 MULCH™ Series Hose 34 MULCH-LT™ Series Hose 34 "Bark Hose" BARK™ Series Hose 35 STIG™ Series Hose 24 Ducting: Lawn King™ LK™ Series Hose 36 Urevac™ UV1™/UVE™ Series Hose 37	
Tiger™ TR1™ Series Hose 22 Tiger™ THT™ Series Hose 23 Amphibian™ AMPH™ Series Hose 24 Ureflex™ UF2™ Series Hose 26 Ureflex™ UF1™ Series Hose 27 UBK™ Series Hose 29 Ureflex™ UFC™ Series Hose 28 Urevac™ UV3™ Series Hose 30 Urevac™ UV2™ Series Hose 31 UVPE™ Series Hose 32 "Ground Cover" GC-C™ Series Hose 33 MULCH™ Series Hose 34 MULCH-LT™ Series Hose 34 "Bark Hose" BARK™ Series Hose 35 STIG™ Series Hose 24 Ducting: Lawn King™ LK™ Series Hose 36 Lawn King™ LK™ Series Hose 36 Urevac™ UV1™/UVE™ Series Hose 36 Urevac™ UV1™/UVE™ Series Hose 37 GT™ Series Hose 38	
Tiger™ TR1™ Series Hose 22 Tiger™ THT™ Series Hose 23 Amphibian™ AMPH™ Series Hose 24 Ureflex™ UF2™ Series Hose 26 Ureflex™ UF1™ Series Hose 27 UBK™ Series Hose 29 Ureflex™ UFC™ Series Hose 28 Urevac™ UV3™ Series Hose 30 Urevac™ UV2™ Series Hose 31 UVPE™ Series Hose 32 "Ground Cover" GC-C™ Series Hose 33 MULCH™ Series Hose 34 MULCH-LT™ Series Hose 34 "Bark Hose" BARK™ Series Hose 35 STIG™ Series Hose 24 Ducting: Lawn King™ LK™ Series Hose 36 Urevac™ UV1™/UVE™ Series Hose 37	

Liquid Suction:	
H™ Series Hose40)
J™ Series Hose40)
K™ Series Hose40)
Tiger™ Suction F™ Series Hose41	l
Tiger™ Suction G™ Series Hose41	l
Tiger™ Suction S™ Series Hose41	l
"Blue Water" BW™ Series Hose42	2
Coldflex TM CF TM Series Hose43	3
W™ Series Hose44	1
WH [™] Series Hose45	5
SH™ Series Hose45	5
WST™ Series Hose46	3
WG [™] Series Hose47	7
"Marine Hose" MH™ Series Hose48	3
"Spa Hose" FMCR™ Series Hose49)
Tiger™ Green TG™ Series Hose50)
Tiger™ Yellow TY™ Series Hose51	l
Tiger™ Red TRED™ Series Hose52	2
Tiger™ Blue TBLU™ Series Hose52	2
Tiger™ TSD™ Series Hose53	3
WOR™ Series Hose54	1
ORV™ Series Hose55	5
Oil Vac TM OV TM Series Hose56	
Oil Vac [™] OV [™] Series Hose	5
Oil Vac™ OV™ Series Hose 56 Accessories: 57 Banding Coils 57 Banding Sleeves 58	7
Oil Vac™ OV™ Series Hose 56 Accessories: 57 Banding Coils 57 Banding Sleeves 58 Full Flow Swivel Couplings NEW 59	7 3
Oil Vac™ OV™ Series Hose 56 Accessories: 57 Banding Coils 57 Banding Sleeves 58 Full Flow Swivel Couplings NEW TigerClamps™ 59	7 3
Oil Vac™ OV™ Series Hose 56 Accessories: 57 Banding Coils 57 Banding Sleeves 58 Full Flow Swivel Couplings 59 TigerClamps™ 59 Tigerflex™ Accessories Compatability Chart 60-62	7 3
Oil Vac™ OV™ Series Hose 56 Accessories: 57 Banding Coils 57 Banding Sleeves 58 Full Flow Swivel Couplings NEW TigerClamps™ 59	7 3
Oil Vac™ OV™ Series Hose 56 Accessories: 57 Banding Coils 57 Banding Sleeves 58 Full Flow Swivel Couplings 59 TigerClamps™ 59 Tigerflex™ Accessories Compatability Chart 60-62 References: Quality Assurance 63	6 7 3 9 9
Oil Vac TM OV TM Series Hose	6 7 8 9 9 8 8
Oil Vac [™] OV [™] Series Hose	3 9 9 1
Oil Vac [™] OV [™] Series Hose	6 7 8 9 9 9 1 1 5
Oil Vac [™] OV [™] Series Hose	3 3 4 5 5
Oil Vac TM OV TM Series Hose	3 3 4 5 5 6
Oil Vac™ OV™ Series Hose 56 Accessories: 57 Banding Coils 57 Banding Sleeves 58 Full Flow Swivel Couplings 59 TigerClamps™ 59 Tigerflex™ Accessories Compatability Chart 60-62 References: 63 Quality Assurance 63 Compliance Footnotes for Tigerflex™ Catalog Products 63 Flexibility 64 Care and Maintenance 65 Recommended Practices 65 Storage and Handling 66 Effect of Temperature on Working Pressure & Vacuum Ratings 67	3 3 4 5 5 7
Oil Vac™ OV™ Series Hose 56 Accessories: Banding Coils 57 Banding Sleeves 58 Full Flow Swivel Couplings 59 TigerClamps™ 59 Tigerflex™ Accessories Compatability Chart 60-62 References: Quality Assurance 63 Compliance Footnotes for Tigerflex™ Catalog Products 63 Flexibility 64 Care and Maintenance 65 Recommended Practices 65 Storage and Handling 66 Effect of Temperature on Working Pressure & Vacuum Ratings 67 Working Pressure Ratings 67	3 3 4 5 5 7 7
Oil Vac TM OV TM Series Hose	6 7 3 9 9 9 8 8 4 7 7 8
Oil Vac TM OV TM Series Hose	3 3 4 5 5 7 7 3 2
Oil Vac TM OV TM Series Hose	77 33 33 33 33 34 45 55 77 77 77 33 32 33
Oil Vac [™] OV [™] Series Hose	77 33 33 33 34 45 57 77 77 33 34 41
Oil Vac TM OV TM Series Hose	77 33 39 33 34 45 55 77 77 33 34 44 55

The trademarks contained in this publication are trademarks of Kuriyama of America, Inc. The "Tigerflex" design trademarks contained in this publication are trademarks of Tigers Polymer Corporation.

NOTE: Although every effort has been made to accurately show the color of the Tigerflex[™] hoses in this catalog, because of the limitations of four-color process printing some of the colors shown herein may not be exact.

Features & Advantages Catalog Icon Guide



Abrasion Resistant - Indicates hoses designed to help resist internal wear caused by the transfer of abrasive materials.



Abrasion Resistant Plus - Indicates hoses designed to help resist internal wear caused by the transfer of highly abrasive materials.



"Cold-Flex" Materials – Indicates hoses formulated to remain flexible in sub-zero temperatures.



Easy Slide – Indicates hoses with an external rigid helix designed to slide easily over rough surfaces. Easy-to-handle.



Food Grade – Indicates hoses which comply with applicable FDA requirements for food contact. Several of these hoses also meet USDA and 3-A requirements.



Oil Resistant – Indicates hoses which exhibit resistance to animal and petroleum based oils.



Static Dissipative - Indicates hoses formulated with static dissipative compounds or hoses containing a grounding wire to help prevent the build-up of static electricity.



Transparent Construction - Indicates hoses with a transparent or semitransparent tube. These hoses allow the user visual confirmation of material flow, and the ability to see if material or condensation has collected in the hose tube.



Water - Indicates hoses which can be used for freshwater and saltwater transfer.

Features & Advantages Guide By Hose Series



















ABRASION	
RESISTANT	

	ABRASION RESISTANT	ABRASION RESISTANT PLUS	"COLD-FLEX" MATERIALS	EASY SLIDE	FOOD GRADE	OIL RESISTANT	STATIC DISSIPATIVE	TRANSPARENT CONSTRUCTION	WATER
Food Grade:									
2001		х			х	х	х	х	
2020		x	х	х	х	×	х	х	
FT					х			х	х
GTF				х	х			х	х
GTFE				x	х		х	х	x
MILK					×			x	x
MILK-LT			Х		х			x	Х
PF		х	x	х		×	х	x	
TAQ				х	х	<u> </u>	X	X	Х
UVF	х		х	X	X	X		х	
							ν,		
UVFE	Х		X	Х	Х	X	Х	Х	
VOLT/VLT-SD		х	х	х	Х	х	х	х	
WBS	х				х		х	х	Х
WE	х				х		х	х	х
WSTF				Х	Х			Х	Х
WT	х				х			х	х
Material Handling:									
АМРН		х	х			х	х		х
BARK	х			х				х	х
GC-C	х		X			х		х	
MULCH	х							х	х
MULCH-LT	х		х					х	х
STIG		х	х			х	х		
TR1		х	X				х		х
THT	х		X	х			х		X
UBK		х	x	х		x	х		
UF1		х	х			х	х		
UF2		х	х			х	х		
UFC		х	х			х	х	х	
UV-2	х		х	х		х	х	х	
UV-3		х	х	х		х	х	х	
UVPE	х	i i	х			х	х	х	
Ducting:									
CG/CG-SL				х				х	х
GT		i		х				х	х
GTG				х					х
LK	х	1	х	х					х
LKC	х		х	х				х	х
UV1/UVE	х		х	х		х	х	х	
Liquid Suction:									
BW			Х					х	Х
CF	Х		X				х		X
F/G/S								х	X
H/J/K								X	X
MH								^	X
ORV						X			X
OV		X	Х			X		х	
SPA		^	^					^	Х
TG/TY/TRED/TBLU			Х	х					X
TSD			X	X					X
W			X	^				х	X
WG			^					^	X
WH/SH			V					~	
			Х			3.5		Х	X
WOR						Х		\ <u></u>	X
WST								х	х

NOTE: For details regarding the features & advantages listed, refer to the catalog page for each product.

Application Guide

+ = Primary Applications✓ = Secondary Applications	Food Grade										Material Handling													
	2001	2020	FT	GTF/ GT FE	MILK/ MILK- LT	PF	TAQ	UVF/ UVFE	VLT- SD	VOLT	WBS	WE	WSTF	WT	AMPH	BARK	GC- C	MULCH/ MULCH- LT	STIG	TR1	ТНТ	UBK	UF1	UF2
Agricultural dry fertilizers Agricultural liquid fertilizers															+						+	+	+	
Agri-foam systems Air seeder lines		1				\vdash									+							+	+	\vdash
Bulk truck and railcar unloading Cable and hose bundle protection	~	+				+			+	+		~		~	-				~	~		-	~	~
Concrete resurfacing dust collection Drain lines														,							~			
Ducting, ventilation & fume removal				+				+													~			
Dust collection Fish suction				~				+					V								~			
Fly ash collection										+					+				+	+	+	+	+	+
Food grade blower and ducting systems				+			+	+																
Food grade liquids - water, beer, wine and juice			+		+		+						+	+										
Food grade material handling - heavy duty abrasive	+	+							+	+	~	~		~										
Food grade material handling - standard duty Gold dredging	~	~	~	~				~	~	~	+	+	+	+				~						
Hydro excavation															+					+	+			
Ice transfer Industrial vacuum equipment	~	,	+	~	+		+		+	+	~	7	+	V	+				+	+	+	+	+	+
Insulation blowing Irrigation lines																								
Lawn and leaf collection Liquid manure handling																+	~	~						
Marine bilge discharge Marine plumbing																								
Material chutes	~	~		~		1		_	+	+	~	1		1	~				+	~	+	_	+	+
Material handling - heavy duty abrasive	+	+		<u> </u>		+		<u> </u>	+	+	~	~		V	+		+		+	+	~	+	+	+
Material handling - standard duty	~	~	~	1		-		~	1	1	+	+		+	~	+	+	+	~	+	+	1	~	1
Material handling - light duty				+				~			~	~		~							~			
Milk and dairy product transfer			+		+																			
Milling machine scrap recovery						+			+	+					+				+	+	+	+	+	+
Mining applications (MSHA)						<u> </u>								<u> </u>								Щ		\square
Mulch, bark, wood chips, other surfacing materials																+	+	+						
Oil skimming Oil sluries															~									
Oil suction		~				V			~	~					~				~			~	~	~
Pharmaceutical product transfer	+			+				+		+	+	+	V	+										
Plastic processing equipment	+	~	~	~		+		~	+	+	+	+		+								~	~	
Pneumatic conveying systems	+		~						+	+	+	+		+										
Poultry processing			+		1									+										
Pumps, rental and construction dewatering					<u> </u>	L				<u> </u>				<u> </u>							~	Щ		Ш
Pumps, trash																								
Recreational vehicle (RV) pluming Rock dusting																					1			
Rock, gravel, sand and crushed concrete vacuuming						V									+				+	+	+	+	+	+
Septic and wastewater handling						Ĺ															,			
Sewer truck boom hose															+				~	+	+	~	~	~
Shot blast recovery															+				+	+		+	+	+
Slurry handling															+					+	+			
Soil, seed and compost delivery																+	+	+						
Spa, pool and hot tub pluming																								
Suction and discharge		+					+		+				+							_				
Wand hose			-				-						-			~				+		~		
Water suction - heavy duty			+				+						+		-				~	~				~
Water suction - standard duty			~		+		~				~		~	~										

CAUTION NOTE: This application guide provides information on typical hose applications. Actual results may vary due to variances in the operating conditions involving temperature, chemical resistance, working pressure, etc. Please refer to the specifications printed for each product in this catalog, along with information regarding chemical resistance and our Cautionary Statement, to better insure successful results.

Application Guide

+ = Primary Applications✓ = Secondary Applications			eri dlii			Du	ıcti	ng	g Liquid Suction														
	UFC	UV2	UV3	UVPE	CG/ CG-SL	GT/ GTG	LK/ LKC	UV1/ UVE	UVFE	BW	CF	F/G/S	H/J/K	МН	ov	SPA	TG/TY/ TRED/ TBLU	TSD	W	WG	WH/ SH	WOR/ ORV	WST
Agricultural dry fertilizers	+	+									V	~	V										
Agricultural liquid fertilizers										~	V	~	+				+	+	~	~			
Agri-foam systems											V	~	~				~	+					
Air seeder lines	+	+									~	~	+										
Bulk truck and railcar unloading																							
Cable and hose bundle protection					+	~	~														~		
Concrete resurfacing dust collection		~						+															
Drain lines					V	+				~		~	+	+		+			1	~	+		
Ducting, ventilation & fume removal					V	+	1	+	+														
Dust collection		+	+		~	+	+	+	+												+		
Fish suction		-	-			-	-	-	_	~									+	+	-		+
Fly ash collection																			١.	•			•
Food grade blower and ducting systems									+					 									
Food grade liquids - water, beer, wine and juice									•														
Food grade material handling - heavy duty abrasive																							
Food grade material handling - standard duty									~														
Gold dredging										V									+	+	+		V
Hydro excavation																							
Ice transfer										V	~								~				
Industrial vacuum equipment	+		1	~																			
Insulation blowing		1	1			1		+											1	~	1		
Irrigation lines		<u> </u>	<u> </u>			<u> </u>		-		~	+	+	+				+	~	V	~	<u> </u>		+
Lawn and leaf collection						1	+	_				•									V		
							_				.,						+	+					
Liquid manure handling	\vdash									~	V		~	+			+	-			~	\vdash	
Marine bilge discharge														1			_				-		
Marine plumbing	_							_						+									
Material chutes	+	+	~	~		~	~	+	~					1	+			_	_				
Material handling - heavy duty abrasive	+	~	+	+											+								
Material handling - standard duty	~	+	~	+		-	~	+	~		+				~				~	~			
Material handling - light duty						+	+	~	~												~		
Milk and dairy product transfer																							
Milling machine scrap recovery	+		+	~											~								
Mining applications (MSHA)					+								+										
Mulch, bark, wood chips, other surfacing materials						~	~																
Oil skimming															~							+	
Oil sluries															~							+	
Oil suction	~	~	~	~											+							+	
Pharmaceutical product transfer									+														
Plastic processing equipment	+		+	+					~														
Pneumatic conveying systems																							
Poultry processing																							
Pumps, rental and construction dewatering										+	+	+	+				+	+	+	+			+
Pumps, trash										+	+	+	+				+	+	+	+			+
Recreational vehicle (RV) pluming														+							~		
Rock dusting												~	+							+			
Rock, gravel, sand and crushed concrete vacuuming			V	V																			
Septic and wastewater handling										~	~						+	+					
Sewer truck boom hose																		_					
Shot blast recovery	+		~																				
Slurry handling										~	+	_						1	+		V		
Soil, seed and compost delivery							~												_				
	\vdash															+							
Spa, pool and hot tub pluming																7							
Suction and discharge		_																+					+
							V	V															
Wand hose		+				_								1								-	
Wand hose Water suction - heavy duty Water suction - standard duty		_								٧ +	+	+	٧ +	~	~	~	+	+	+	+	+	_	+













General Applications:

- Food grade liquids such as potable water, beer, wine and juice
- Food grade material handling standard duty
- Material handling standard duty
- Pharmaceutical product transfer
- Plastic processing equipment
- Pneumatic conveying equipment
- Poultry processing

Construction: PVC tube with rigid PVC helix.

Service Temperature Range:

-4°F (-20°C) to +150°F (+65°C)*

Features and Advantages:

 Superior Product Design - Tigerflex™ WT™ series hoses are an industry standard for pneumatic material handling due to our specially engineered compound, innovative design and uncompromising quality control. Provides the ideal combination of light weight, flexibility and durability.



- Food Grade Materials Hose complies with applicable FDA⁽⁰³⁾, 3-A⁽⁰¹⁾ and USDA⁽¹²⁾ requirements.
- Transparent Construction "See-the-flow." Allows for visual confirmation of material flow.
- Convoluted Outer Cover Provides increased hose flexibility.
- Phthalate Free

Nomina	Nominal Specifications														
Series	ı	D	0	D		king re (psi)		uum Hg (in)	Min. Bending Radius	Standard Length	Weight				
Number	(in)	(mm)	(in)			104°F	68°F	104°F	at 68°F (in)	(ft)	(lbs/ft)				
WT100	1	25.4	1.30	33.0	55	30	28	28	2	100/50	0.21				
WT125	1-1/4	31.7	1.60	40.6	50	25	28	28	2	100/50	0.28				
WT150	1-1/2	38.1	1.92	48.8	50	25	28	28	3	100/50	0.35				
WT200	2	50.8	2.40	61.0	40	20	28	24	4	100/50	0.56				
WT225	2-1/4	57.2	2.74	69.6	40	20	28	24	4.5	100/50	0.65				
WT250	2-1/2	63.5	2.99	75.9	40	20	28	24	5	100/50	0.77				
WT300	3	76.2	3.64	92.5	40	20	28	24	6	100/50	1.10				
WT350	3-1/2	88.9	4.21	107.0	35	18	28	24	8	100/50	1.48				
WT400	4	101.6	4.72	120.0	35	18	24	22	10	100/50	1.80				
WT500	5	127.0	5.74	145.8	30	15	24	22	16	100/50/20	2.34				
WT600	6	152.4	6.91	175.5	30	15	24	22	18	100/50/20	3.70				
WT800	8	203.2	8.97	227.8	20	10	20	18	36	50/20	5.53				
WT45M	1.77	45.0	2.09	53.0	45	25	28	24	4	100/50	0.44				
WT57M	2.24	57.0	2.68	68.0	40	20	28	24	4.5	100/50	0.64				
WT60M	2.36	60.0	2.8	71.1	40	20	28	24	4.5	100/50	0.71				

NOTE: Service life may vary depending on operating conditions and type of material being conveyed.

NOTE: For details of the following compliances, refer to footnotes listed on page 63.

*Actual service temperature range is application dependent.

3A⁽⁰¹⁾, BSE/TSE⁽⁰²⁾, FDA⁽⁰³⁾, PHTHALATE FREE⁽¹⁰⁾, RoHS⁽¹¹⁾, USDA⁽¹²⁾
Because we continually examine ways to improve our products, we reserve the right to alter specifications or discontinue products without prior notice.















WE[™] Series

Food Grade PVC Material Handling Hose With Grounding Wire



General Applications:

- Food grade material handling standard duty
- Material handling standard duty
- Pharmaceutical product transfer
- Plastic processing equipment
- Pneumatic conveying equipment

Construction: PVC tube with rigid PVC helix and grounding wire.

Service Temperature Range:

-4°F (-20°C) to +150°F (+65°C)*

- Grounding Wire Multi-strand wire helps prevent the build-up of static electricity for added safety and to help keep material flowing smoothly. It's embedded within the rigid helix to prevent contamination of transferred materials.
- Transparent Construction "See-the-flow." Allows for visual confirmation of material flow.
- Convoluted Outer Cover Provides increased hose flexibility.
- Phthalate Free

Features and Advantages:

- Superior Product Design Tigerflex™ WE™ series hoses are an industry standard for pneumatic material handling, due to our specially engineered compound, innovative design and uncompromising quality control. Provides the ideal combination of light weight, flexibility and durability.
- Food Grade Materials Hose complies with applicable FDA(03), 3-A(01) and USDA(12) requirements.

	Nomina	lominal Specifications														
	Series	I	D	OD			king re (psi)		uum Hg (in)	Min. Bending Radius	Standard Length	Weight				
	Number	(in)	(mm)	(in)	(mm)	68°F	104°F	68°F	104°F	at 68°F (in)	(ft)	(lbs/ft)				
П	WE100	1	25.4	1.30	33.0	55	30	28	28	2	100/50	0.21				
	WE125	1-1/4	32.0	1.65	42.0	50	25	28	28	2	100/60/50	0.33				
	WE150	1-1/2	38.1	1.93	49.0	50	25	28	28	3	100/60/50	0.43				
	WE200	2	50.8	2.48	63.0	40	20	28	24	4	100/60/50	0.58				
	WE225	2-1/4	57.2	2.80	71.0	40	20	28	24	4.5	100/60/50	0.65				
	WE250	2-1/2	63.5	3.07	76.5	40	20	28	24	5	100/60/50	0.89				
	WE300	3	76.2	3.64	91.5	40	20	28	24	6	100/60/50	1.25				
	WE350	3-1/2	88.9	4.27	108.5	35	18	28	24	8	100/60/50	1.55				
	WE400	4	101.6	4.72	120.0	35	18	24	20	10	100/60/50	1.93				
	WE500	5	127.0	5.74	146.0	30	15	24	20	16	60/50/20	2.40				
	WE600	6	152.4	6.81	175.5	30	15	24	20	18	60/50/20	3.70				
	WE800	8	204.8	9.06			10	20	18	36	20	5.62				
	WE45M	45M 1.77 45.0 2.20 55.8					25	28	24	4	60	0.46				
	WE57M	2.24	57.0	2.76	70.0	40	20	28	24	4.5	60	0.64				
	WE60M	2.36	60.0	2.80	71.1	40	20	28	24	4.5	100/50	0.71				

NOTE: Service life may vary depending on operating conditions and type of material being conveyed.

NOTE: For details of the following compliances, refer to footnotes listed on page 63.

*Actual service temperature range is application dependent.

✓ CAUTION: This product is designed to dissipate static electricity when the embedded grounding wire is physically extracted and securely connected to ground, through the fitting or by other means.

BSE/TSE⁽⁰²⁾, **FDA**⁽⁰³⁾, **PHTHALATE FREE**⁽¹⁰⁾, **RoHS**⁽¹¹⁾, **USDA**⁽¹²⁾
Because we continually examine ways to improve our products, we reserve the right to alter specifications or discontinue products without prior notice.











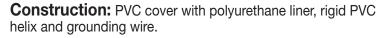


2001[™] Series

Heavy Duty Food Grade Polyurethane Lined Material Handling Hose With Grounding Wire

General Applications:

- Food grade material handling
 heavy duty abrasive
- Material handling heavy duty abrasive
- Pharmaceutical product transfer
- Plastic processing equipment
- Pneumatic conveying equipment



Service Temperature Range:

-4°F (-20°C) to +150°F (+65°C)*

Features and Advantages:

- Extra Thick Abrasion Resistant Polyurethane Liner Designed for dry applications where severe abrasion is a factor. Provides for longer hose life and lower operating costs versus rubber or PVC hoses.
- Food Grade Materials Hose Cover complies with applicable FDA (03) requirements. Hose Liner (Product Contact Surface) complies with applicable FDA (04) requirements and USDA (12) requirements.
- Phthalate Free







- Grounding Wire Multi-strand wire helps prevent the build-up of static electricity for added safety and to help keep material flowing smoothly. It's embedded within the rigid helix to prevent contamination of transferred materials.
- **Transparent Construction** "See-the-flow." Allows for visual confirmation of material flow.
- Convoluted Outer Cover Provides increased hose flexibility.
- Oil Resistant Polyurethane Liner Resists most animal and petroleum based oils.

Nominal Specifications																				
Series	ı	D	C)D		king ire (psi)		uum Hg (in)	Min. Bending Radius	Standard Length	Weight									
Number	ber (in) (mm)		(in) (mm)		68°F	68°F 104°F		104°F	at 68°F (in)	(ft)	(lbs/ft)									
2001-150	1-1/2	38.1	1.88	47.8	50	25	Full	28	6	60	0.48									
2001-200	2	50.8	2.44	62.0	40	20	Full	28	7	60	0.67									
2001-250	2-1/2	63.5	3.12	77.2	40	20	Full	28	8	60	0.92									
2001-300	3	76.2	3.70	94.1	40	20	Full	28	9	60	1.35									
2001-400	4	101.6	4.80	122.0	35	18	Full	28	15	60/20	2.17									
2001-500	5	127.0	5.81	147.6	35	18	28	25	23	60/20	2.77									
2001-600	6	152.4	6.93	176.0	30	15										28	25	26	60/20	3.90
2001-700	7	178.8	8.08 205.2		30	15	28 25		30	60/20	5.20									
2001-800					30	15	28	25	36	20	6.65									

NOTE: Service life may vary depending on operating conditions and type of material being conveyed.

NOTE: For details of the following compliances, refer to footnotes listed on page 63.

BSE/TSE⁽⁰²⁾, FDA⁽⁰³⁾, FDA⁽⁰⁴⁾, PHTHALATE FREE⁽¹⁰⁾, RoHS⁽¹¹⁾, USDA⁽¹²⁾



^{*}Actual service temperature range is application dependent.

[✓] CAUTION: This product is designed to dissipate static electricity when the embedded grounding wire is physically extracted and securely connected to ground, through the fitting or by other means.



















VOLT™ Series

Heavy Duty Food Grade Static Dissipative Polyurethane Material Handling Hose

General Applications:

- Bulk truck and railcar unloading
- Fly ash collection
- Food grade material handling heavy duty abrasive
- Material handling heavy duty abrasive
- Milling machine scrap recovery
- Pharmaceutical product transfer
- Plastic processing equipment
- Pneumatic conveying equipment

Construction: Static dissipative polyurethane tube, rigid helix and grounding wire (patent pending).

Service Temperature Range:

-40°F (-40°C) to +150°F (+65°C)*

Features and Advantages:

- Superior Static Protection! A properly grounded Voltbuster[™] hose will not retain an electrostatic charge sufficient to create a propagating brush discharge. Hose material, using the embedded grounding wire, shows a charge decay time constant of < 1 second, based on independent lab testing.
- Food Grade Materials Hose tube complies with FDA⁽⁰⁵⁾ requirements. Grounding wire embedded in external helix to prevent material contamination.
- Extra Thick Abrasion Resistant Single-Ply Polyurethane Tube - Provides for longer hose life and lower operating costs versus rubber or PVC hoses.
- Transparent Construction "See-the-flow". Allows for visual confirmation of material flow.
- "Cold-Flex" Materials Hose remains flexible in sub-zero temperatures.
- Easy Slide Helix Rigid helix design protects hose tube from wear; allows hose to slide easily over rough surfaces. Easy to handle.
- Phthalate Free

Nominal Specifications

Sarias	eries ID		0	D		king re (psi)		uum Hg (in)	Min. Bending Radius	Standard Length	Weight
Number	(in)	(mm)	(in)	(mm)	68°F	104°F	68°F	104°F	at 68°F (in)	(ft)	(lbs/ft)
VOLT150	1-1/2	38.1	1.87	47.5	40	20	Full	28	2	100/60	0.31
VOLT200	2	51.1	2.52	63.9	40	20	Full	28	6	100/60	0.61
VOLT250	2-1/2	63.5	2.96	75.2	40	20	Full	28	7	100	0.76
VOLT300	3	76.2	3.60	91.4	40	20	Full	28	9	100/60/20	0.91
VOLT400	4	101.6	4.69	121.0	35	17	28	25	12	100/60/20	1.70
VOLT500	5	127.0	5.75	146.8	35	17	28	25	14	60/20	2.13
VOLT600	6	153.4	6.81	173.2	30	15	25	20	16	60/20	2.53
VOLT800	8	203.5	8.76	223.3	30	15	25	20	18	20	3.30
VOLT1000	10	255.5	11.04	280.5	25	10	22	16	25	20	4.99

NOTE: Service life may vary depending on operating conditions and type of material being conveyed.

NOTE: For details of the following compliances, refer to footnotes listed on page 63.

✓ CAUTION: This product is designed to dissipate static electricity when the embedded grounding wire is physically extracted and securely connected to ground, through the fitting or by other means.

BSE/TSE(02), **FDA**(05), **PHTHALATE FREE**(10), **RoHS**(11)

Because we continually examine ways to improve our products, we reserve the right to alter specifications or discontinue products without prior notice.

^{*}Actual service temperature range is application dependent.



















Heavy Duty Food Grade Polyurethane Fabric Reinforced Material Handling Hose With Grounding Wire

General Applications:

- Bulk truck and railcar unloading
- Food grade material handling heavy duty abrasive
- Material handling heavy duty abrasive
- Suction and discharge

Construction: Extra thick double-ply polyurethane tube, polyester fabric reinforcement, rigid PVC helix and grounding wire.

Service Temperature Range:

-40°F (-40°C) to +150°F (+65°C)*

Features and Advantages:

- Extra Thick Abrasion Resistant Double-Ply **Polyurethane Tube –** Designed for dry applications where severe abrasion is a factor. Provides for longer hose life and lower operating costs versus rubber or PVC hoses.
- Food Grade Materials Hose Liner (Product Contact Surface) complies with applicable FDA (04) and USDA(12) requirements.
- Fabric Reinforcement Designed with high tensile strength, food grade(05), polyester yarn jacket to handle both suction, and higher pressure discharge applications.



- Grounding Wire Multi-strand wire helps prevent the build-up of static electricity for added safety and to help keep material flowing smoothly. It's embedded within the rigid helix to prevent contamination of transferred materials.
- Transparent Construction "See-the-flow." Allows for visual confirmation of material flow.
- "Cold-Flex" Materials Hose remains flexible in subzero temperatures.
- Easy Slide Helix Rigid helix design protects hose tube from cover wear, and allows hose to slide easily over rough surfaces. Easy-to-handle.
- Oil Resistant Polyurethane Tube Resists most animal and petroleum based oils.
- Phthalate Free

Nominal Specifications														
Series		ID	()D		king re (psi)		uum Hg (in)	Min. Bending Radius	Standard Length	Weight			
Number	(in)	(mm)	(in)	(mm)	68°F	104°F	68°F	104°F	at 68°F (in)	(ft)	(lbs/ft)			
2020-200	2	50.1	2.65	67.5	75	40	Full	28	9	100	0.94			
2020-300	3	76.2	3.78	96.0	70	35	Full	28	10	100/50/20	1.20			
2020-400	4	101.6	4.84	123.0	65	30	Full	28	12	100/50/20	1.60			
2020-500	5	127.0	5.79	147.0	45	22	28	25	14	50/25/20	2.45			
2020-600	6	152.4	6.93	176.0	40	22	28	25	16	50/25/20	2.86			
2020-800	8	206.0	9.21	234.0	30	15	24	20	22	50/20	4.69			

NOTE: Service life may vary depending on operating conditions and type of material being conveyed.

NOTE: For details of the following compliances, refer to footnotes listed on page 63.

CAUTION: This product is designed to dissipate static electricity when the embedded grounding wire is physically extracted and securely connected to ground, through the fitting or by other means.

BSE/TSE⁽⁰²⁾, FDA⁽⁰⁴⁾, FDA⁽⁰⁵⁾, PHTHALATE FREE⁽¹⁰⁾, RoHS⁽¹¹⁾, USDA⁽¹²⁾

^{*}Actual service temperature range is application dependent.



















VLT-SD™ Series

Heavy Duty Food Grade Static Dissipative Polyurethane Fabric Reinforced Material Handling Hose

General Applications:

- Bulk truck and railcar unloading
- Food grade material handling heavy duty abrasive
- Material handling heavy duty abrasive
- Milling machine scrap recovery
- Plastic processing equipment
- Pneumatic conveying equipment
- Suction and discharge

Construction: Static dissipative polyurethane tube, polyester fabric reinforcement, rigid helix and grounding wire (patent pending).

Service Temperature Range:

-40°F (-40°C) to +150°F (+65°C)*

Features and Advantages: • Superior Static Protection! - A properly

- grounded Voltbuster™ hose will not retain an electrostatic charge sufficient to create a propagating brush discharge. Hose material, using the embedded grounding wire, shows a charge decay time constant of < 1 second, based on independent lab testing.
- Food Grade Materials Hose tube complies with FDA⁽⁰⁵⁾ requirements. Grounding wire embedded in external helix to prevent material contamination.
- Extra Thick Abrasion Resistant Double-Ply Polyurethane Tube - Provides for longer hose life and lower operating costs versus rubber or PVC hoses.
- Fabric Reinforcement Designed with high tensile strength, food grade FDA⁽⁰⁶⁾, polyester yarn jacket to handle both suction, and higher pressure discharge applications.
- Transparent Construction "See-the-flow". Allows for visual conformation of material flow.
- "Cold-Flex" Materials Hose remains flexible in sub-zero temperatures.
- Easy Slide Helix Rigid helix design protects hose from wear; allows hose to slide easily over rough surfaces. Easy to handle.

Nominal Specifications

Sarias	Series ID			OD		king ıre (psi)		uum Hg (in)	Min. Bending Radius	Standard Length	Weight		
Number	(in)	(mm)	(in)	(mm)	68°F	104°F	68°F	104°F	at 68°F (in)	(ft)	(lbs/ft)		
VLT-SD200	2	51.1	2.67	67.0	75	40	Full	28	9	100/50	0.77		
VLT-SD300	3	77.0	3.78	96.0	70	35	Full	28	12	100/20	1.22		
VLT-SD400	4	102.2	4.84	123.0	65	30	Full	28	13	100/60/20	1.85		
VLT-SD500	5	128.0	5.79	152.0	45	22	28	25	14	60/20	2.43		
VLT-SD600	6	153.4	6.93	177.4	40	22	28	25	17	60/20	3.05		
VLT-SD800	8	206.0	9.25	235.0	35	25	26	20	23	20	4.70		

NOTE: Service life may vary depending on operating conditions and type of material being conveyed.

NOTE: For details of the following compliances, refer to footnotes listed on page 63.

*Actual service temperature range is application dependent.

✓ CAUTION: This product is designed to dissipate static electricity when the embedded grounding wire is physically extracted and securely connected to ground, through the fitting or by other means.

BSE/TSE⁽⁰²⁾. FDA⁽⁰⁵⁾. FDA⁽⁰⁶⁾. PHTHALATE FREE⁽¹⁰⁾. RoHS⁽¹¹⁾



















Heavy Duty Food Grade Polyurethane Material Handling Hose With Grounding Wire



- Bulk truck & railcar unloading
- Material handling heavy duty abrasive
- Milling machine scrap recovery
- Plastic processing equipment

Construction: Polyurethane tube with rigid PVC helix and grounding wire.

Service Temperature:

-40°F (-40°C) to +150°F (+65°C)*

Features and Advantages:

- Extra Thick Single-Ply Abrasion Resistant Polyurethane Tube - Our thickest single-ply polyurethane tube! Designed for dry applications where severe abrasion is a factor. Provides for longer hose life and lower operating costs versus rubber or PVC hoses.
- Grounding Wire Multi-strand wire helps prevent the build-up of static electricity for added safety and to help keep material flowing smoothly. It's embedded within the rigid helix to prevent contamination of transferred materials.
- Transparent Construction "See-the-flow."



- Allows for visual confirmation of material flow.
- "Cold-Flex" Materials Hose remains flexible in sub-zero temperatures.
- Easy Slide Helix Rigid helix design protects hose tube from cover wear, and allows hose to slide easily over rough surfaces. Easy-to-handle.
- Oil Resistant Polyurethane Tube Resists most animal and petroleum based oils.
- Phthalate Free

Nominal Specifications

	ID		OD			king ire (psi)		uum Hg (in)	Min. Bending Radius	Standard				
Series Number	(in) (mm)		(in)	(mm)	68°F	104°F	68°F	104°F	at 68°F (in)	Length (ft)	Weight (lbs/ft)			
PF300	3	76.2	3.39	86.0	35	15	28	25	10	100/20	1.50			
PF400	4	101.6	4.84	123.0	30	15	28	25	12	100/50/20	1.96			
PF500	5	127.0	5.87	149.0	30	15	25	22	13	100/50/20	2.50			
PF600	6	152.4	6.91	175.5	30	15	25	22	16	100/50/20	3.18			

NOTE: Service life may vary depending on operating conditions and type of material being conveyed.

NOTE: For details of the following compliances, refer to footnotes listed on page 63.

*Actual service temperature range is application dependent.

✓ CAUTION: This product is designed to dissipate static electricity when the embedded grounding wire is physically extracted and securely con
the control of the con nected to ground, through the fitting or by other means.

 $\textbf{BSE/TSE}^{(02)}, \textbf{FDA}^{(03)}, \textbf{FDA}^{(04)}, \textbf{PhTHALATE} \ \textbf{FREE}^{(10)}, \ \textbf{RoHS}^{(11)}, \ \textbf{USDA}^{(12)}$ Because we continually examine ways to improve our products, we reserve the right to alter specifications or discontinue products without prior notice.



















WBS[™] Series

Food Grade PVC **Material Handling Hose** With Static Dissipative Additives

General Applications:

- Food grade material handling standard duty
- Material handling standard duty
- Pharmaceutical product transfer
- Plastic processing equipment
- Pneumatic conveying equipment

Construction: Static dissipative PVC tube with rigid PVC helix.

Service Temperature Range:

-4°F (-20°C) to +150°F (+65°C)*

Features and Advantages:

- Abrasion Resistant PVC Tube Formulated from highly durable PVC compounds for increased abrasion resistance.
- Food Grade Materials Hose complies with applicable FDA(03) requirements. Hose complies with applicable USDA(12) requirements.
- Static Dissipative Tube Specially formulated to help prevent the build-up of static electricity for added safety and to help keep material flowing smoothly.
- Transparent Construction "See-the-flow." Allows for visual confirmation of material flow.
- Convoluted Outer Cover Provides increased hose flexibility.
- Phthalate Free

Nominal Specifications													
Series	I	D	C	D		king re (psi)		uum Hg (in)	Min. Bending Radius	Standard Length	Weight		
Number	(in)	(mm)	(in)	(mm)	68°F	104°F	68°F	104°F	at 68°F (in)	(ft)	(lbs/ft)		
WBS150	1-1/2	38.1	1.92	48.8	50	25	28	28	3	100	0.35		
WBS200	2	50.8	2.40	61.0	40	20	28	24	4	100	0.56		
WBS250	2-1/2	63.5	2.99	75.9	40	20	28	24	5	100	0.77		
WBS300	3	76.2	3.64	92.5	40	20	28	24	6	100	1.10		
WBS400	4	101.6	4.76	121.0	35	20	24	20	10	100/50	1.92		

NOTE: Service life may vary depending on operating conditions and type of material being conveyed.

NOTE: The effectiveness of static dissipation is application-dependent, based upon humidity, material conveyed, and length of hose.

NOTE: For details of the following compliances, refer to footnotes listed on page 63.













Potable Water Suction and Discharge Hose



- Transfer of potable water in residential, oilfield, airport and marine (ship) applications
- Ice transfer
- Food grade liquids such as beer, wine, and juice

Construction: Double-ply PVC tube, polyester fabric reinforcement and rigid PVC helix

Service Temperature:

-40°F (-40°C) to +150°F (+65°C)*

Features and Advantages:

- NSF Listed Liner Hose liner material certified under NSF/ANSI/CAN 61 for use in potable water applications. Please refer to NOTE below for official NSF listing. The hose itself is not certified with NSF.
- Food Grade Materials Hose complies with applicable FDA⁽⁰³⁾ requirements.
- "Cold Flex" Materials Hose remains flexible in sub-zero temperatures.







- Opaque Construction Solid white cover reduces appearance of staining from conveyed materials, blocks out UV, reducing instances of algae growth.
- Fabric Reinforcement Designed with a high tensile strength, food grade⁽⁰⁵⁾, polyester yarn jacket to handle suction and pressure applications.
- Easy Slide Helix Rigid helix design protects hose tube from cover wear, and allows hose to slide easily over rough surfaces. Easy-to-handle.
- Phthalate Free

Nominal Specifications

	ID		OD			king re (psi)		uum Hg (in)	Min. Bending Radius	Standard	
Series Number	(in)	(mm)	(in)	(mm)	68°F	104°F	68°F	104°F	at 68°F (in)	Length (ft)	Weight (lbs/ft)
TAQ150	1-1/2	38.1	1.95	49.5	110	70	FULL	28	2.5	100	0.42
TAQ200	2	50.8	2.60	66.0	100	65	FULL	28	4	100	0.74
TAQ300	3	76.2	3.62	92.0	100	50	FULL	28	6	100	1.13
TAQ400	4	101.6	4.76	121.0	75	37	FULL	28	8	100	1.74
TAQ600	6	152.4	7.17	182.1	70	35	28	25	13	100/20	3.88
TAQ800	8	203.2	9.21	234.0	60	30	26	20	18	20	5.57

NOTE: Service life may vary depending on operating conditions and type of material being conveyed.

NOTE: NSF Liner Material Listing: http://info.nsf.org/Certified/PwsComponents/Listings.asp?Company=C0208288&Standard=061

NOTE: For details of the following compliances and material certifications, refer to footnotes listed on page 63.

*Actual service temperature range is application dependent.

BSE/TSE(02), **FDA**(03), **FDA**(05), **PHTHALATE FREE**(10), **RoHS**(11)

Because we continually examine ways to improve our products, we reserve the right to alter specifications or discontinue products without prior notice.













WSTF™ Series

Food Grade PVC Fabric Reinforced Suction & Discharge Hose

General Applications:

- Food grade liquids such as wine, beer and juice
- Food grade material handling standard duty
- Ice transfer
- Suction and discharge
- Water suction heavy duty

Construction: Double-ply PVC tube, polyester fabric reinforcement and rigid PVC helix.

Service Temperature Range: -4°F (-20°C) to +150°F (+65°C)*

Features and Advantages:

- Food Grade Materials Hose complies with applicable FDA⁽⁰³⁾ and 3-A⁽⁰¹⁾ requirements. Hose complies with applicable USDA(12) requirements.
- Fabric Reinforcement Designed with high tensile strength, food grade, FDA(06) polyester yarn jacket to handle both suction, and higher pressure discharge applications.
- Transparent Construction "See-the-flow." Allows for visual confirmation of material flow.
- Easy Slide Helix Rigid helix design protects hose tube from cover wear, and allows hose to slide easily over rough surfaces. Easy-to-handle.
- Phthalate Free

Nomir	Nominal Specifications													
Series	ı	D	C)D		king ire (psi)		uum Hg (in)	Min. Bending Radius	Standard Length	Weight			
Number	(in)	(mm)	(in)	(mm)	68°F	104°F	68°F	104°F at 68°F	at 68°F (in)	(ft)	(lbs/ft)			
WSTF150	1-1/2	38.1	1.95	49.5	110	70	Full	28	2.5	100	0.42			
WSTF200	2	50.8	2.60	66.0	100	65	Full	28	4	100	0.74			
WSTF300	3	76.2	3.62	92.0	100	50	Full	28	6	100/20	1.13			
WSTF400	4	101.6	4.76	121.0	75	37	Full	28	8	100/20	1.74			
WSTF600	6	152.4	7.17	182.1	70	35	28	25	13	100/20	3.88			

NOTE: Service life may vary depending on operating conditions and type of material being conveyed.

NOTE: For details of the following compliances, refer to footnotes listed on page 63.

3A⁽⁰¹⁾, BSE/TSE⁽⁰²⁾, FDA⁽⁰³⁾, FDA⁽⁰⁶⁾, PHTHALATE FREE⁽¹⁰⁾, RoHS⁽¹¹⁾, USDA⁽¹²⁾
Because we continually examine ways to improve our products, we reserve the right to alter specifications or discontinue products without prior notice.

^{*}Actual service temperature range is application dependent.











MILK™ Series

Food Grade PVC Liquid Suction Hose

MILK-LT™ Series

Low Temperature Food Grade PVC Liquid Suction Hose

General Applications:

- Food grade liquids such as milk, beer, wine and juice
- Ice transfer
- Milk and dairy product transfer
- Water suction standard duty

Construction: PVC tube with rigid PVC helix.

Service Temperature Range (MILK):

-4°F (-20°C) to +150°F (+65°C)*

Service Temperature Range (MILK-LT):

-40°F (-40°C) to +150°F (+65°C)*

Features and Advantages:

- Precision Controlled ID and OD Dimensions -Facilitates insertion of sanitary fittings.
- Food Grade Materials Hose complies with applicable FDA⁽⁰³⁾ and 3-A⁽⁰¹⁾ requirements. Hose complies with applicable USDA(12) requirements.



- "Cold-Flex" Materials (MILK-LT only) Hose remains flexible in severe sub-zero temperatures.
- Transparent Construction "See-the-flow." Allows for visual confirmation of material flow.
- Smooth Outer Cover Provides increased pressure rating and smooth surface for banding.
- Phthalate Free

Nominal Specifications														
Series	ı	D	O	D		king re (psi)		uum Hg (in)	Min. Bending Radius	Standard Length	Weight			
Number	(in)	(mm)	(in)	(mm)	68°F	104°F	68°F	104°F	at 68°F (in)	(ft)	(lbs/ft)			
MILK150	1-1/2	38.1	1.79	45.5	75	50	Full	26	4	100	0.45			
MILK200	2	50.8	2.33	59.2	75	50	28	25	6	100	0.63			
MILK250	2-1/2	63.5	2.87	73.0	55	40	28	24	10	100	0.81			
MILK300	3	76.2	3.42	86.9	55	40	28	24	11	100	1.18			
MILK-LT150	1-1/2	38.1	1.79	45.5	75	50	Full	26	4	100	0.45			
MILK-LT200	2	50.8	2.33	59.2	75	50	28	25	5	100	0.65			
MILK-LT250	2-1/2	63.5	2.87	73.0	55	40	28	24	8	100	0.84			
MILK-LT300	3	76.2	3.42	86.9	55	40	28	24	11	100	1.20			

NOTE: Service life may vary depending on operating conditions and type of material being conveyed.

NOTE: For details of the following compliances, refer to footnotes listed on page 63.

*Actual service temperature range is application dependent.

3A(01), BSE/TSE(02), FDA(03), PHTHALATE FREE(10), RoHS(11), USDA(12)











FT[™] Series

Heavy Duty Food Grade PVC Suction Hose

General Applications:

- Food grade liquids such as milk, beer, wine
- Food grade material handling standard duty
- Ice transfer
- Milk and dairy product transfer
- Poultry processing
- Water suction heavy duty

Construction: PVC tube with rigid PVC helix.

Service Temperature Range: -4°F (-20°C) to +150°F (+65°C)*

Features and Advantages:

• Food Grade Materials - Hose complies with applicable FDA⁽⁰³⁾ and 3-A⁽⁰¹⁾ requirements. Hose complies with applicable USDA(12) requirements.

- Transparent Construction "See-the-flow." Allows for visual confirmation of material flow.
- Smooth Outer Cover Provides increased pressure rating and smooth surface for banding.
- Phthalate Free

Nomir	Nominal Specifications														
Series	ı	D	C)D		king re (psi)		uum Hg (in)	Min. Bending Radius	Standard Length	Weight				
Number	(in)	(mm)	(in)	(mm)	68°F	104°F	68°F	104°F	at 68°F (in)	(ft)	(lbs/ft)				
FT075	3/4	19.0	0.94	24.0	115	75	Full	28	3	100	0.17				
FT100	1	25.5	1.28	32.5	100	70	Full	28	3	100	0.24				
FT125	1-1/4	32.0	1.56	39.6	90	65	Full	28	4	100	0.44				
FT150	1-1/2	38.1	1.80	46.5	85	60	Full	28	6	100	0.50				
FT200	2	50.8	2.36	60.0	85	60	Full	26	8	100	0.71				
FT250	2-1/2	63.5	2.88	73.2	65	45	Full	26	10	100	0.94				
FT300	3	76.2	3.42	86.9	55	40	Full	24	11	100	1.14				
FT400	4	101.6	4.51	114.6	50	35	Full	24	18	100/60	1.91				
FT500	5	127.0	5.51	140.0	40	25	28	23	28	100/20	2.41				
FT600	6	153.4	6.59	167.4	30	20	28	15	48	20	3.28				
FT800	8	204.7	8.85	224.7	25	15	28	10	60	20	5.67				

NOTE: Service life may vary depending on operating conditions and type of material being conveyed.

NOTE: For details of the following compliances, refer to footnotes listed on page 63.

*Actual service temperature range is application dependent.

3A⁽⁰¹⁾, BSE/TSE⁽⁰²⁾, FDA⁽⁰³⁾, PHTHALATE FREE⁽¹⁰⁾, RoHS⁽¹¹⁾, USDA⁽¹²⁾
Because we continually examine ways to improve our products, we reserve the right to alter specifications or discontinue products without prior notice.















GTF[™] Series

Food Grade PVC Ducting/Material Handling Hose

GTFE™ Series

Food Grade PVC **Ducting/Material Handling Hose** with Grounding Wire

General Applications:

- Ducting, ventilation and fume removal
- Food grade blower and ducting systems
- Material handling light duty
- Pharmaceutical product transfer


Construction: PVC tube with rigid PVC helix and grounding wire (GTFE Series).

Service Temperature Range:

-4°F (-20°C) to +150°F (+65°C)*

Features and Advantages:

- Food Grade Materials Hose complies with applicable FDA(03) and 3-A(01) requirements. Hose complies with applicable USDA(12) requirements.
- Grounding Wire (GTFE only) Multi-strand wire helps prevent the build-up of static electricity for added safety and to help keep material flowing smoothly. It's embedded within the rigid helix to prevent contamination of transferred materials.







- Transparent Construction "See-the-flow." Allows for visual confirmation of material flow.
- Easy Slide Helix Exposed rigid helix design protects hose tube from cover wear, and allows hose to slide easily over rough surfaces. Easy-tohandle.
- Phthalate Free

Nomina	Nominal Specifications														
Series		D	C)D		king re (psi)		uum Hg (in)	Min. Bending Radius	Standard Length	Weight				
Number	Number (in) (mm)		(in)	(mm)	68°F	104°F	68°F	104°F	at 68°F (in)	(ft)	(lbs/ft)				
GTF/GTFE150	1-1/2	38.1	1.82	46.2	20	7	22	14	1	100	0.23				
GTF/GTFE200	2	50.8	2.39	60.8	15	6	21	12	2	100	0.30				
GTF/GTFE250	2-1/2	63.5	2.89	73.4	10	5	19	10	2	100	0.39				
GTF/GTFE300	3	76.2	3.46	87.9	10	5	18	10	3	100/50	0.50				
GTF/GTFE400	4	101.6	4.50	114.3	8	4	13	7	3	100/50	0.77				
GTF/GTFE600	6	152.4	6.54	166.1	6	3	7	5	6	50	1.08				
GTF/GTFE800	8	203.2	8.59	218.2	4	2	5	3	8	50	1.74				

NOTE: Service life may vary depending on operating conditions and type of material being conveyed. Not for liquid handling use. NOTE: For details of the following compliances, refer to footnotes listed on page 63.

*Actual service temperature range is application dependent.

3A⁽⁰¹⁾, BSE/TSE⁽⁰²⁾, FDA⁽⁰³⁾, PHTHALATE FREE⁽¹⁰⁾, RoHS⁽¹¹⁾, USDA⁽¹²⁾
Because we continually examine ways to improve our products, we reserve the right to alter specifications or discontinue products without prior notice.



CAUTION: This product is designed to dissipate static electricity when the embedded grounding wire is physically extracted and securely connected to ground, through the fitting or by other means.


















Urevac[™] Food

UVF[™] Series

Food Grade Polyurethane Ducting/Material Handling Hose



Food Grade Polyurethane Ducting/Material Handling Hose with Grounding Wire

General Applications:

- Ducting, ventilation and fume removal
- Dust collection
- Food grade blower and ducting systems
- Food grade material handling standard duty
- Pharmaceutical product transfer

Construction:

Ester polyurethane (TPU) tube with rigid PVC helix and grounding wire (UVFE Series).

Service Temperature Range: -40°F (-40°C) to +150°F (+65°C)*

Features and Advantages:

- Durable Lightweight Polyurethane Tube Designed for dry applications where abrasion is a factor. Provides longer hose life and lower operating costs versus similar rubber or PVC hoses.
- Food Grade Materials Hose complies with applicable FDA⁽⁰³⁾ requirements. Hose complies with applicable USDA⁽¹²⁾ requirements.
- Grounding Wire (UVFE only) Multi-strand wire helps prevent the build-up of static electricity for added safety and to help keep material flowing smoothly.
 It's embedded within the rigid helix to prevent

contamination of transferred materials. **

- Transparent Construction "See-the-flow". Allows for visual confirmation of material flow.
- "Cold-Flex" Materials Hose remains flexible in sub-zero temperatures.
- Easy Slide Helix Exposed rigid helix design protects hose tube from cover wear, and allows hose to slide easily over rough surfaces. Easy-to-handle.
- Oil Resistant Polyurethane Hose Resists most animal and petroleum based oils.
- Phthalate Free.

Nomina	Nominal Specifications														
Series	I	D	0	D	Wor Pressu	king re (psi)		uum ı (in Hg)	Min. Bending	Standard Length	Weight				
Number	(in)	(mm)	(in)	(mm)	68°F	104°F	68°F	104°F	Radius (in) @ 68°F	(ft)	(lbs/ft)				
UVF150	1 1/2	38.1	1.82	46.2	20	7	22	14	1	50	0.23				
UVF200	2	50.8	2.39	60.7	15	6	21	12	1.5	50	0.32				
UVF250	2 1/2	63.5	2.89	73.4	10	5	19	10	1.5	50	0.39				
UVF300	3	76.2	3.46	87.9	10	5	18	10	2.5	50	0.55				
UVF/UVFE400	4	101.6	4.50	114.3	8	4	13	8	3	50	0.77				
UVF500	5	127.0	5.50	139.7	7	3	10	7	4	50	0.89				
UVF600	6	152.4	6.54	166.1	6	3	7	5	5	50	1.15				
UVF800	8	203.2	8.59	218.1	4	2	5	3	7	50/20	1.75				

NOTE: Service life may vary depending on operating conditions and type of material being conveyed.

NOTE: For details of the following compliances, refer to footnotes listed on page 26.

*Actual service temperature range is application dependent.

✓ CAUTION: This product is designed to dissipate static electricity when the metal wire is physically extracted and securely connected to ground, through the fitting or by other means.

BSE/TSE $^{(02)}$, FDA $^{(03)}$, Phthalate Free $^{(10)}$, RoHS $^{(11)}$, USDA $^{(12)}$













General Applications:

- Fly ash collection
- Grain Handling
- Hydro excavation
- Industrial vacuum equipment
- Material handling heavy duty abrasive
- Milling machine scrap recovery
- Rock, gravel, sand and crushed concrete vacuuming
- Sewer truck boom hose
- Shot blast recovery
- Slurry handling

Construction: SBR rubber tube with rigid PVC helix.

Service Temperature Range:

-40°F (-40°C) to +150°F (+65°C)*

Features and Advantages:

 Superior Rubber Compounds – Tigerflex™ uses specially engineered compounds which provide the ideal combination of excellent abrasion resistance, light weight, flexibility, static dissipation and superior long-lasting durability.





help prevent the build-up of static electricity for added safety and to help keep material flowing smoothly.

- "Cold-Flex" Materials Hose remains flexible in sub-zero temperatures.
- Convoluted Outer Cover Provides increased hose flexibility.
- Static Dissipative Tube Specially formulated to

Nominal Specifications														
Series	I	D	C)D		king ire (psi)		uum Hg (in)	Min. Bending Radius	Standard Length	Weight			
Number	(in)	(mm)	(in)	(mm)	68°F	104°F	68°F	104°F	at 68°F (in)	(ft)	(lbs/ft)			
TR1-150	1-1/2	38.5	1.94	49.2	35	26	Full	28	1.5	100	0.47			
TR1-200	2	50.8	2.38	60.5	32	23	Full	26	1.5	100/50	0.65			
TR1-250	2-1/2	63.4	3.05	77.5	30	22	Full	26	2.0	100/50	0.84			
TR1-300	3	76.2	3.56	90.5	28	20	Full	26	2.5	100/50/20	0.90			
TR1-400	4	101.6	4.67	118.5	26	18	Full	26	4.5	100/50/20	1.73			
TR1-500	5	126.8	5.73	145.5	21	16	28	24	5.0	100/50/20	3.00			
TR1-600	6	153.4	7.03	178.8	19	13	28	24	9.5	100/50/20	4.00			
TR1-800	8	204.8	9.27	255.6	19	13	27	23	14	50/20	7.40			

NOTE: Service life may vary depending on operating conditions and type of material being conveyed.

*Actual service temperature range is application dependent.

Available with grounding wire upon request. Minimum order required, contact Kuriyama customer service for details.

RoHS(11)















Tiger™ "HiTemp" THT™ Series

Wire Reinforced EPDM Wet or Dry Material Handling Hose

General Applications:

- Agricultural liquid fertilizer
- Fly ash collection
- Hydroexcavation
- Industrial vacuum equipment
- Material chutes
- Milling machine scrap recovery
- Sewer truck boom hose
- Slurry handling

Construction: EPDM tube and polyethylene helix with steel helical wire.

Service Temperature Range:

-40°F (-40°C) to +220°F (+104°C)*

Features and Advantages:

- Wire Reinforced Helix Highly durable steel helical wire provides strength and allows for use at higher temperatures without risk of hose deformation. Wire can be grounded for additional static dissipation.
- Static Dissipative Tube Specially formulated to help prevent the build-up of static electricity for added safety and to help keep material flowing smoothly.
- "Cold-Flex" Materials Hose remains flexible in sub-zero temperatures.
- Convoluted Cover Design Provides increased hose flexibility.

Nominal Specifications

	Carias	Series ID		OD		Worl Pressu			uum Hg (in)	Min. Bending	Standard	Wainbł
ı	Number	(in)	(mm)	(in)	(mm)	68°F	104°F	68°F	104°F	Radius at 68°F (in)	Length (ft)	Weight (lbs/ft)
	THT300	3	76.2	3.59	91.2	40	33	Full	28	5.5	100	1.33
	THT400	4	101.6	4.63	117.6	29	21	Full	26	5.5	100/20	1.90
	THT500	5	127.0	5.78	146.8	25	19	Full	25	8.5	100/20	2.95
	THT600	6	152.4	6.87	178.4	19	14	27	24	10.0	100/50/20	3.65
	THT800	8	204.8	9.06	229.8	14	10	27	24	15.0	50/20	5.94

NOTE: Service life may vary depending on operating conditions and type of material being conveyed.

✓ CAUTION: This product is designed to dissipate static electricity when the embedded grounding wire is physically extracted and securely connected to ground, through the fitting or by other means.

RoHS(11)

^{*}Actual service temperature range is application dependent.















Amphibian[™] AMPH[™] Series

Heavy Duty Polyurethane Lined Wet or Dry Material Handling Hose

General Applications:

- Agricultural dry fertilizers
- Air seeder lines
- Fly ash collection
- Hydro excavation
- Industrial vacuum equipment
- Material handling heavy duty abrasive
- Milling machine scrap recovery
- Rock, gravel, sand and crushed concrete vacuuming
- Sewer truck boom hose
- Shot blast recovery
- Slurry handling

Construction: PVC cover with polyurethane liner and rigid PVC helix.

Service Temperature:

-40°F (-40°C) to +150°F (+65°C)*

Features and Advantages:

- Thick Amphibian™ Abrasion Resistant
 Polyurethane Liner Designed for wet or dry
 applications where severe abrasion is a factor.
 Provides longer hose life and lower
 operating costs versus rubber or PVC hoses.
- Static Dissipative Cover Specially formulated to help prevent the build-up of static electricity for added safety and to help keep material flowing smoothly.







Also Available:



- "Cold-Flex" Materials Hose remains flexible in sub-zero temperatures.
- Convoluted Cover Design Provides increased hose flexibility.
- Oil Resistant Polyurethane Liner Resists most animal and petroleum based oils.
- Phthalate Free

lomi	inal	Spe	cific	ati	ons

Series		ID		ID OD		Working Pressure (psi)		Vacuum Rating Hg (in)		Min. Bending Radius	Standard Length	Weight
Number	(in)	(mm)	(in)	(mm)	68°F	104°F	68°F	104°F	at 68°F (in)	(ft)	(lbs/ft)	
AMPH400	4	101.6	4.76	120.9	35	18	Full	28	8	100	1.95	
AMPH500	5	127.0	5.75	146.0	36	18	28	25	15	100/20	2.42	
AMPH600	6	152.4	6.81	173.0	30	15	28	25	18	100/20	3.50	
AMPH800	8	203.2	9.18	233.2	30	15	28	25	22	50/21	5.91	
AMPH1000	10	254.0	11.60	294.6	22	10	24	18	26	20	9.90	

NOTE: Service life may vary depending on operating conditions and type of material being conveyed.

NOTE: For details of the following compliances, refer to footnotes listed on page 63.

*Actual service temperature range is application dependent.

PHTHALATE FREE⁽¹⁰⁾, RoHS⁽¹¹⁾











Silver Tiger™ **N**

The closest thing to metal hose™

STIG[™] Series Extremely Heavy Duty Polyurethane Lined Material Handling Hose

Our Most Internal Abrasion Resistant Hose!





General Applications:

- Fly ash collection
- Industrial Vacuum Equipment
- Material chutes
- Material handling heavy duty abrasive
- Milling machine scrap recovery
- Rock, gravel, sand and crushed concrete vacuuming
- Shot blast recovery

Construction: PVC cover with extra thick polyurethane liner, rigid PVC helix and grounding wire.

Service Temperature Range:

-4°F (-20°C) to +150°F (+65°C)*

Features and Advantages:

- Extra Thick Abrasion Resistant Polyurethane
 Liner Designed for dry applications where severe
 abrasion is a factor. Provides for longer hose life and
 lower operating costs versus rubber or PVC hoses.
- Grounding Wire Multi-strand wire helps prevent the build-up of static electricity for added safety and to help keep material flowing smoothly. It's embedded within the rigid helix to prevent contamination of transferred materials.
- Convoluted Outer Cover Provides increased hose flexibility.
- Oil Resistant Polyurethane Liner Resists most animal and petroleum based oils.
- Phthalate Free

Nominal Specifications

	ı	D	C	D	Wor Pressu	king re (psi)	Vac Rating	uum Hg (in)	Min. Bending	Standard	
Series Number	(in)	(mm)	(in)	(mm)	68°F	104°F	68°F	104°F	Radius at 68°F (in)	Length (ft)	Weight (lbs/ft)
STIG250	2-1/2	63.5	3.04	77.2	45	22	Full	28	7	100	0.92
STIG300	3	76.2	3.77	95.8	45	22	Full	28	8	100	1.50
STIG400	4	101.6	4.86	123.5	40	20	Full	28	12	100/20	2.32
STIG500	5	127.0	5.86	148.8	35	18	Full	28	16	60/20	3.43
STIG600	6	153.4	7.18	182.4	35	18	Full	28	20	100/50/20	4.54
STIG800	8	204.8	9.49	241.0	35	18	28	25	25	50/20	7.53

NOTE: Service life may vary depending on operating conditions and type of material being conveyed.

*Actual service temperature range is application dependent.

✓ CAUTION: This product is designed to dissipate static electricity when the embedded grounding wire is physically extracted and securely connected to ground, through the fitting or by other means.

PHTHALATE FREE⁽¹⁰⁾, RoHS⁽¹¹⁾













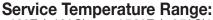
UF2[™] Series

Extra Heavy Duty Polyurethane Lined Material Handling Hose

General Applications:

- Fly ash collection
- Industrial vacuum equipment
- Material chutes
- Material handling heavy duty abrasive
- Milling machine scrap recovery
- Rock, gravel, sand and crushed concrete vacuuming
- Shot blast recovery

Construction: PVC cover with polyurethane liner and rigid PVC helix.



-40°F (-40°C) to +150°F (+65°C)*



- Extra Thick Abrasion Resistant Polyurethane **Liner -** Designed for dry applications where severe abrasion is a factor. Provides for longer hose life and lower operating costs versus rubber or PVC hoses.
- Static Dissipative Cover Specially formulated to help prevent the build-up of static electricity for added safety and to help keep material flowing smoothly.



- "Cold-Flex" Materials Hose remains flexible in sub-zero temperatures.
- Convoluted Outer Cover Provides increased hose flexibility.
- Oil Resistant Polyurethane Liner Resists most animal and petroleum based oils.
- Phthalate Free

Nominal Specifications

Series	ID		OD		Working Pressure (psi)		Vacuum Rating Hg (in)		Min. Bending Radius	Standard Length	Weight
Number	(in)	(mm)	(in)	(mm)	68°F	104°F	68°F	104°F	at 68°F (in)	(ft)	(lbs/ft)
UF2-150	1-1/2	38.1	1.88	47.8	50	25	Full	28	3	100	0.46
UF2-200	2	50.8	2.44	62.0	40	20	Full	28	4	100	0.65
UF2-250	2-1/2	63.5	3.12	79.2	40	20	Full	28	5	100	0.89
UF2-300	3	76.2	3.70	94.1	40	20	Full	28	6	100/50	1.23
UF2-400	4	101.6	4.80	122.0	35	18	Full	28	10	100/50	2.02
UF2-500	5	127.0	5.81	147.6	35	18	28	25	15	100/50/20	2.50
UF2-600	6	152.4	6.87	174.5	30	15	28	25	18	100/50/20	3.84
UF2-800	8	203.2	9.18	233.2	30	15	28	25	22	50/20	6.52
UF2-1000	10	254.0	11.61	295.0	25	12	26	20	26	20	10.92

NOTE: Service life may vary depending on operating conditions and type of material being conveyed.

NOTE: For details of the following compliances, refer to footnotes listed on page 63.

*Actual service temperature range is application dependent.

PHTHALATE FREE⁽¹⁰⁾. RoHS⁽¹¹⁾













Ureflex™

UF1[™] Series

Heavy Duty Polyurethane Lined Material Handling Hose

General Applications:

- Agricultural dry fertilizers
- Air seeder lines
- Fly ash collection
- Industrial vacuum equipment
- Material chutes
- Material handling heavy duty abrasive
- Milling machine scrap recovery
- Rock, gravel, sand and crushed concrete vacuuming
- Shot blast recovery

Construction: PVC cover with polyurethane liner and rigid PVC helix.

Service Temperature Range:

-40°F (-40°C) to +150°F (+65°C)*

- "Cold-Flex" Materials Hose remains flexible in sub-zero temperatures.
- Convoluted Outer Cover Provides increased hose flexibility.
- Oil Resistant Polyurethane Liner Resists most animal and petroleum based oils.
- Phthalate Free

Features and Advantages:

- Thick Abrasion Resistant Polyurethane Liner -Designed for dry applications where severe abrasion is a factor. Provides for longer hose life and lower operating costs versus rubber or PVC hoses.
- Static Dissipative Cover Specially formulated to help prevent the build-up of static electricity for added safety and to help keep material flowing smoothly.

Nominal Specifications

	.a. or										
Series	ID		OD		Working Pressure (psi)		Vacuum Rating Hg (in)		Min. Bending Radius	Standard Length	Weight
Number	(in)	(mm)	(in)	(mm)	68°F	104°F	68°F	104°F	at 68°F (in)	(ft)	(lbs/ft)
UF1-125	1-1/4	31.8	1.53	39.0	50	25	Full	28	2	100	0.22
UF1-150	1-1/2	38.1	1.85	47.0	50	25	Full	28	2	100/50	0.42
UF1-200	2	50.8	2.40	61.0	40	20	Full	28	3	100/50	0.59
UF1-250	2-1/2	63.5	3.07	78.0	40	20	Full	28	3	100/50	0.80
UF1-300	3	76.2	3.64	92.5	40	20	Full	28	4	100/50	1.18
UF1-350	3-1/2	88.9	4.21	107.0	35	18	Full	28	5	100/50	1.48
UF1-400	4	101.6	4.76	120.9	35	18	Full	28	6	100/50	1.95
UF1-500	5	127.0	5.75	146.0	35	18	28	25	10	100/50/20	2.42
UF1-600	6	152.4	6.81	173.0	30	15	28	25	12	100/50/20	3.50
UF1-800	8	203.2	9.18	233.2	30	15	28	25	18	50/20	5.91
UF1-1000	10	255.0	11.60	294.5	22	10	24	18	26	20	9.90

NOTE: Service life may vary depending on operating conditions and type of material being conveyed.

NOTE: For details of the following compliances, refer to footnotes listed on page 63.

*Actual service temperature range is application dependent.

PHTHALATE FREE⁽¹⁰⁾. RoHS⁽¹¹⁾









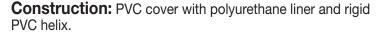




Ureflex[™] UFC[™] Series Heavy Duty Polyurethane Lined Material Handling Hose

General Applications:

- Agricultural dry fertilizer
- Air seeder lines
- Industrial vacuum equipment
- Material handling heavy duty abrasive
- Milling machine scrap recovery
- Plastic processing equipment
- Shot blast recovery



Service Temperature:

-40°F (-40°C) to +150°F (+65°C)*

Features and Advantages:

- Thick Abrasion Resistant Polyurethane Liner –
 Designed for dry applications where severe abrasion
 is a factor. Provides for longer hose life and lower
 operating costs versus rubber or PVC hoses.
- Static Dissipative Cover Specially formulated to help prevent the build-up of static electricity for added safety and to help keep material flowing smoothly.
- Phthalate Free







- Transparent Construction "See-the-flow." Allows for visual confirmation of material flow.
- "Cold-Flex" Materials Hose remains flexible in sub-zero temperatures.
- Convoluted Outer Cover Provides increased hose flexibility.
- Oil Resistant Polyurethane Liner Resists most animal and petroleum based oils.

Nomir	nal Sp	ecific	ation	S							
Series	ı	D	C)D		king re (psi)		uum Hg (in)	Min. Bending Radius	Standard Length	Weight
Number	(in)	(mm)	(in)	(mm)	68°F	104°F	68°F	104°F	at 68°F (in)	(ft)	(lbs/ft)
UFC150	1-1/2	38.1	1.85	47.0	50	25	Full	28	2	100	0.42
UFC200	2	50.8	2.40	61.0	40	20	Full	28	3	100	0.59
UFC250	2-1/2	63.5	3.07	78.0	40	20	Full	28	3	100	0.80
UFC300	3	76.2	3.64	92.5	40	20	Full	28	4	100	1.18
UFC400	4	101.6	4.76	120.9	35	18	Full	28	6	100	1.95

NOTE: Service life may vary depending on operating conditions and type of material being conveyed.

NOTE: For details of the following compliances, refer to footnotes listed on page 63.



















UBK[™] Series

Heavy Duty Polyurethane Lined Material Handling Hose

General Applications:

- Agricultural dry fertilizers
- Air seeder lines
- Fly ash collection
- Industrial vacuum equipment
- Material handling heavy duty abrasive
- Milling machine scrap recovery
- Rock, gravel, sand and crushed concrete vacuuming
- Shot blast recovery

Construction: PVC cover with polyurethane liner and rigid PVC helix.

Service Temperature Range:

-40°F (-40°C) to +150°F (+65°C)*

Features and Advantages:

- Thick Abrasion Resistant Polyurethane Liner –
 Designed for dry applications where severe
 abrasion is a factor. Provides for longer hose life
 and lower operating costs versus rubber or PVC
 hoses.
- Static Dissipative Cover Specially formulated to help prevent the build-up of static electricity for added safety and to help keep material flowing smoothly.
- "Cold-Flex" Materials Hose remains flexible in sub-zero temperatures.
- Easy Slide Helix Rigid helix design protects hose tube from cover wear, and allows hose to slide easily over rough surfaces. Easy-to-handle.
- Oil Resistant Polyurethane Liner Resists most animal and petroleum based oils.
- Phthalate Free

Nominal Specifications

Series	Series ID		OD		Working Pressure (psi)		Vacuum Rating Hg (in)		Min. Bending Radius	Standard Length	Weight
Number	(in)	(mm)	(in)	(mm)	68°F	104°F	68°F	104°F	at 68°F (in)	(ft)	(lbs/ft)
UBK200	2	50.8	2.40	61.0	40	15	Full	28	2	100/50	0.59
UBK300	3	76.2	3.64	92.5	40	15	Full	28	4	100/50	0.83
UBK400	4	101.6	4.76	120.9	35	13	Full	28	6	100/50	1.37
UBK500	5	127.0	5.69	144.5	30	10	28	15	10	100/50/20	2.28
UBK600	6	152.4	6.81	173.0	30	10	28	15	12	100/50/20	3.10
UBK800	8	203.2	9.02	229.0	30	10	28	15	15	50/20	4.51

NOTE: Service life may vary depending on operating conditions and type of material being conveyed.

NOTE: For details of the following compliances, refer to footnotes listed on page 63.

















UV3[™] Series

Heavy Duty Polyurethane Material Handling Hose With Grounding Wire

General Applications:

- Dust collection
- Material handling heavy duty abrasive
- Milling machine scrap recovery
- Plastic processing equipment
- Trench suction

Construction: Single-ply polyurethane tube with rigid PVC helix and grounding wire.

Service Temperature Range:

-40°F (-40°C) to +150°F (+65°C)*







Features and Advantages:

 Thick Abrasion Resistant Single-Ply Polyurethane Tube -

Designed for dry applications where severe abrasion is a factor. Provides for longer hose life and lower operating costs versus rubber or PVC

- **Grounding Wire –** Multi-strand wire helps prevent the build-up of static electricity for added safety and to help keep material flowing smoothly. It's embedded within the rigid helix to prevent contamination of transferred materials.
- Transparent Construction "See-the-flow." Allows for visual confirmation of material flow.
- "Cold-Flex" Materials Hose remains flexible in sub-zero temperatures.
- Easy Slide Helix Rigid helix design protects hose tube from cover wear, and allows hose to slide easily over rough surfaces. Easy-to-handle.
- Oil Resistant Polyurethane Tube Resists most animal and petroleum based oils.

Phthalate Free

Nominal Specifications

-												
	Series	ID		ID OI			king re (psi)		uum Hg (in)	Min. Bending Radius	Standard Length	Weight
	Number	(in)	(mm)	(in)	(mm)	68°F	104°F	68°F	104°F	at 68°F (in)	(ft)	(lbs/ft)
Ī	UV3-300	3	76.2	3.60	91.4	40	20	Full	28	9	100/50	0.91
	UV3-400	4	101.6	4.66	118.4	35	17	28	25	12	100/50	1.50
	UV3-500	5	127.0	5.50	145.0	35	17	28	25	14	50/20	1.82
	UV3-600	6	152.4	6.65	172.0	30	15	25	20	16	50/20	2.24
	UV3-800	8	203.5	8.76	223.0	30	15	25	20	18	50/20	3.00

NOTE: Service life may vary depending on operating conditions and type of material being conveyed.

NOTE: For details of the following compliances, refer to footnotes listed on page 63.

PHTHALATE FREE⁽¹⁰⁾. RoHS⁽¹¹⁾

^{*}Actual service temperature range is application dependent.

[✓] CAUTION: This product is designed to dissipate static electricity when the embedded grounding wire is physically extracted and securely connected to ground, through the fitting or by other means.





















Features and Advantages:

- Abrasion Resistant Polyurethane Liner –
 Designed for dry applications where severe
 abrasion is a factor. Provides for longer hose life
 and lower operating costs versus similar rubber or
 PVC hoses.
- "Cold-Flex" Materials Hose remains flexible in sub-zero temperatures.
- Static Dissipative Cover Specially formulated to help prevent the build-up of static electricity for added safety and to help keep material flowing smoothly.

Urevac™

UV2[™] Series

Medium Duty Polyurethane Lined Ducting/Material Handling Hose

General Applications:

- Agricultural dry fertilizer
- Air seeder lines
- Dust control
- Material handling medium duty
- Wand hose

Construction: PVC cover with ester polyurethane (TPU) liner and rigid PVC helix.

Service Temperature Range:

-40°F (-40°C) to +150°F (+65°C)*

- Transparent Construction "See-the-flow."
 Allows for visual confirmation of material flow.
- Easy Slide Helix Rigid helix design protects hose tube from cover wear, and allows hose to slide easily over rough surfaces. Easy-to-handle.
- Oil Resistant Polyurethane Liner Resists most animal and petroleum based oils.
- Phthalate Free

Nominal Specifications

	_				Wor	king	Va	cuum	Min.		
	ll ll	D	C	D		re (psi)	Ratin	ig Hg (in)	Bending	Standard	
Series Number	(in)	(mm)	(in)	(mm)	68°F	104°F	68°F	104°F	Radius at 68°F (in)	Length (ft)	Weight (lbs/ft)
UV2-150	1-1/2	38.1	1.87	47.5	25	10	22	16	1.5	60	0.29
UV2-200	2	50.8	2.47	62.7	25	10	21	14	2.5	60	0.40
UV2-250	2-1/2	63.5	2.96	75.2	20	8	19	12	3	60	0.53
UV2-300	3	76.2	3.54	89.8	20	8	18	11	4	60	0.67
UV2-400	4	101.6	4.57	116.1	15	7	13	9	6	60	1.02
UV2-500	5	127.0	5.58	141.7	15	7	10	7	8	60	1.22
UV2-600	6	152.4	6.62	168.1	10	5	7	5	10	60	1.68
UV2-800	8	203.2	8.67	220.2	10	5	5	3	14	20	2.24

NOTE: Service life may vary depending on operating conditions and type of material being conveyed.

NOTE: For details of the following compliances, refer to footnotes listed on page 63.

*Actual service temperature range is application dependent.

PHTHALATE FREE⁽¹⁰⁾, RoHS⁽¹¹⁾















UVPE™ Series

Heavy Duty Polyurethane Material Handling Hose With Grounding Wire

General Applications:

- Material handling heavy duty abrasive
- Plastic processing equipment

Construction: Polyurethane tube with rigid polypropylene helix.

Service Temperature Range:

-40°F (-40°C) to +150°F (+65°C)*







Features and Advantages:

- Thick Abrasion Resistant Polyurethane Tube -Designed for dry applications where severe abrasion is a factor. Provides for longer hose life and lower operating costs versus rubber or PVC hoses.
- Crush Resistant Construction Hose rebounds to shape without structural damage when crushed; material keeps flowing.
- Grounding Wire Multi-strand wire helps prevent the build-up of static electricity for added safety and to help keep material flowing smoothly.
- "Cold-Flex" Materials Hose remains flexible in sub-zero temperatures.
- Convoluted Outer Cover Provides increased hose flexibility.
- Transparent Construction "See-the-flow." Allows for visual confirmation of material flow.
- Oil Resistant Polyurethane Tube Resists most animal and petroleum based oils.
- Phthalate Free

Nominal Specifications

Series	ID		OD		Working Pressure (psi)		Vacuum Rating Hg (in)		Min. Bending Radius	Standard Length	Weight
Number	(in)	(mm)	(in)	(mm)	68°F	104°F	68°F	104°F	at 68°F (in)		(lbs/ft)
UVPE150	1-1/2	38.1	1.87	47.5	20	7	22	14	3	100	0.39
UVPE200	2	50.8	2.44	62.0	15	6	21	12	4	100	0.48
UVPE250	2-1/2	63.5	2.99	75.9	10	5	19	10	5	100	0.55
UVPE300	3	76.2	3.64	92.5	10	5	18	10	6	100	0.68

NOTE: Service life may vary depending on operating conditions and type of material being conveyed.

NOTE: For details of the following compliances, refer to footnotes listed on page 63.

PHTHALATE FREE⁽¹⁰⁾. RoHS⁽¹¹⁾



^{*}Actual service temperature range is application dependent.

[✓] CAUTION: This product is designed to dissipate static electricity when the embedded grounding wire is physically extracted and securely connected to ground, through the fitting or by other means.

















"Ground Cover" GC-C™ Series

Heavy Duty Polyurethane Lined Material Handling Hose

General Applications:

- Material handling heavy duty abrasive
- Mulch, bark, wood chips and other surfacing material delivery
- Soil, seed and compost delivery

Construction: PVC cover with Polyurethane liner and rigid PVC helix.

Service Temperature Range: -40°F (-40°C) to +150°F (+65°C)*

Features and Advantages:

- Abrasion Resistant Polyurethane Liner –
 Designed for dry applications where severe
 abrasion is a factor. Provides longer hose life and
 lower operating costs versus rubber or PVC hoses.
- "Cold-Flex" Materials Hose remains flexible in sub-zero temperatures.
- Phthalate Free
- Transparent Construction "See-the-flow."

- Allows for visual confirmation of material flow.
- Convoluted Outer Cover Provides increased hose flexibility. Allows for easier unwinding and winding on hose reels.
- Oil Resistant Polyurethane Liner Resists most animal and petroleum based oils.

	Nomir	nal Sp	ecific	ation	S							
	Series -	ID		OD		Working Pressure (psi)			uum Hg (in)	Min. Bending Radius	Standard Length	Weight
	Number	(in)	(mm)	(in)	(mm)	68°F	104°F	68°F	104°F	at 68°F (in)	(ft)	(lbs/ft)
Ī	GC-C400	4	101.6	4.59	116.6	30	15	28	25	6	100	1.00
	GC-C500	5	127.0	5.57	141.5	30	15	25	20	10	100	1.80

NOTE: Service life may vary depending on operating conditions and type of material being conveyed.

NOTE: For details of the following compliances, refer to footnotes listed on page 63.

*Actual service temperature range is application dependent.

PHTHALATE FREE⁽¹⁰⁾, RoHS⁽¹¹⁾











"Mulch Hose" MULCH™ Series Heavy Duty PVC

Heavy Duty PVC Material Handling Hose

MULCH-LT™ Series

Heavy Duty PVC Low Temperature Material Handling Hose

General Applications:

- Material handling standard duty
- Mulch, bark, wood chips and other surfacing material delivery
- Soil, seed and compost delivery

Construction: PVC tube and rigid PVC helix.

Service Temperature Range (MULCH):

-4°F (-20°C) to +150°F (+65°C)*

Service Temperature Range (MULCH-LT):

-40°F (-40°C) to +150°F (+65°C)*

Features and Advantages:

- Abrasion Resistant PVC Tube Formulated from highly durable PVC compounds for increased abrasion and tear resistance versus standard PVC hoses.
- "Cold-Flex" Materials (MULCH-LT only) Hose remains flexible in sub-zero temperatures.







- Transparent Construction "See-the-flow." Allows for visual confirmation of material flow.
- Convoluted Outer Cover Provides increased hose flexibility.
- Phthalate Free

Nominal Specifications

Series	ID .		ID OD		Working Pressure (psi)		Vacuum Rating Hg (in)		Min. Bending Radius	Standard Length	Weight
Number	(in)	(mm)	(in)	(mm)	68°F	104°F	68°F	104°F	at 68°F (in)	(ft)	(lbs/ft)
MULCH400	4	101.6	4.57	116.0	35	15	Full	28	8	100	1.42
MULCH500	5	127.0	5.61	142.6	30	12	24	22	14	100	1.75
MULCH600	6	153.4	6.79	172.4	25	10	24	22	16	100	2.42
MUI CH-LT400	4	101 6	4 57	116.0	35	15	Full	28	8	100	1.35

NOTE: Service life may vary depending on operating conditions and type of material being conveyed.

NOTE: For details of the following compliances, refer to footnotes listed on page 63.













"Bark Hose" BARK™ Series

Standard Duty PVC Material Handling Hose

General Applications:

- Lawn and leaf collection
- Material handling standard duty
- Mulch, bark, wood chips and other surfacing material delivery
- Soil, seed and compost delivery

Construction: PVC tube with rigid PVC helix.

Service Temperature Range:

-4°F (-20°C) to +150°F (+65°C)*

Features and Advantages:

- Abrasion Resistant PVC Tube Formulated from highly durable PVC compounds for increased abrasion and tear resistance versus standard PVC hoses.
- Convoluted Outer Cover Provides increased hose flexibility. Allows for easier unwinding and winding on hose reels.
- Easy Slide Helix Rigid helix design protects hose tube from cover wear, and allows hose to slide easily over rough surfaces. Easy-to-handle.
- Transparent Construction "See-the-flow."
 Allows for visual confirmation of material flow.
- Phthalate Free

Nominal Specifications											
Series	ID		OD		Working Pressure (psi)		Vacuum Rating Hg (in)		Min. Bending Radius	Standard Length	Weight
Number	(in)	(mm)	(in)	(mm)	68°F	104°F	68°F	104°F	at 68°F (in)	(ft)	(lbs/ft)
BARK400	4	101.6	4.45	113.0	18	11	15	10	10	100	0.95
BARK500	5	127.0	5.47	138.9	17	10	14	8	11	100	1.29

NOTE: Service life may vary depending on operating conditions and type of material being conveyed.

NOTE: For details of the following compliances, refer to footnotes listed on page 63.















PVC Ducting/Material Handling Hose

General Applications:

- Dust collection
- Lawn and leaf collection
- Material handling light duty

Construction: PVC tube with rigid PVC helix.

Service Temperature Range:

-20°F (-29°C) to +150°F (+65°C)*





Features and Advantages:

- "Cold-Flex" Materials Hose remains flexible in sub-zero temperatures.
- Transparent Construction (LKC series only) "See-the-flow." Allows for visual confirmation of material flow.
- Easy Slide Helix Rigid helix design protects

hose tube from cover wear, and allows hose to slide easily over rough surfaces. Easy-to-handle.

Phthalate Free

Nominal Specifications											
Series Number	ID		OD		Working Pressure (psi)		Vacuum Rating Hg (in)		Min. Bending Radius	Standard Length	Weight
	(in)	(mm)	(in)	(mm)	68°F	104°F	68°F	104°F	at 68°F (in)	(ft)	(lbs/ft)
LK/LKC400	4	101.6	4.57	114.8	8	4	13	7	3	100/50	0.85
LKC500	5	128.0	5.55	141.0	7	3	10	6	5	100	0.93
LK/LKC600	6	152.4	6.63	168.3	6	3	7	5	6	100/50	1.34
LKC700	7	177.8	7.56	192.0	4	2	6	4	7	50	1.53
LK/LKC800	8	203.2	8.63	219.3	4	2	5	3	8	50/25	2.00

NOTE: Service life may vary depending on operating conditions and type of material being conveyed.

NOTE: For details of the following compliances, refer to footnotes listed on page 63.




















Features and Advantages:

- Durable Lightweight Polyurethane Tube –
 Designed for dry applications where abrasion is a factor. Provides longer hose life and lower operating costs versus rubber or PVC hoses.
- Transparent Construction "See-the-flow."
 Allows for visual confirmation of material flow.
- Easy Slide Helix Rigid helix design protects hose tube from cover wear, and allows hose to slide easily over rough surfaces. Easy-to-handle.

Urevac™

UV1[™] Series

Polyurethane Ducting/ Material Handling Hose

UVE[™] Series

Polyurethane Ducting/ Material Handling Hose With Grounding Wire

General Applications:

- Concrete resurfacing dust collection
- Ducting, ventilation and fume removal
- Dust collection
- Insulation blowing
- Material chutes
- Material handling standard duty

Construction: Ester polyurethane (TPU) tube with rigid PVC helix.

Service Temperature Range:

-40°F (-40°C) to +150°F (+65°C)*

- "Cold-Flex" Materials Hose remains flexible in sub-zero temperatures.
- Oil Resistant Polyurethane Tube Resists most animal and petroleum based oils.
- Grounding Wire (UVE only) Multi-strand wire helps prevent the build-up of static electricity for added safety and to help keep material flowing smoothly. It's embedded within the rigid helix to prevent contamination of transferred materials.
- Phthalate Free

Nominal Specifications

	II	D	C)D	Pres	king sure si)		uum Hg (in)	Min. Bending	Standard Length (ft)		
Series Number	(in)	(mm)	(in)	(mm)	68°F	104°F	68°F	104°F	Dadius	UV1	UVE	Weight (lbs/ft)
UV1-150	1 1/2	38.1	1.82	46.2	20	7	22	14	0.75	50		0.23
UV1/UVE-200	2	50.8	2.39	60.7	15	6	21	12	1.5		100/50	0.32
UV1-250	2 1/2	63.5	2.89	73.4	10	5	19	10	1.5	50		0.39
UV1/UVE-300	3	76.2	3.46	87.9	10	5	18	10	2.5		100/50	0.58
UV1/UVE-400	4	101.6	4.50	114.3	8	4	13	8	3		100/50	0.77
UV1-500/UVE-500	5	127.0	5.50	139.7	7	3	10	7	4	50		0.89
UV1/UVE-600	6	152.4	6.54	166.1	6	3	7	5	5		100/50	1.15
UV1/UVE-800	8	203.2	8.59	218.2	4	2	5	3	7	50	50	1.75

NOTE: Service life may vary depending on operating conditions and type of material being conveyed.

NOTE: For details of the following compliances, refer to footnotes listed on page 63.

*Actual service temperature range is application dependent.

✓ CAUTION: This product is designed to dissipate static electricity when the embedded grounding wire is physically extracted and securely connected to ground, through the fitting or by other means.

PHTHALATE FREE⁽¹⁰⁾. RoHS⁽¹¹⁾

Because we continually examine ways to improve our products, we reserve the right to alter specifications or discontinue products without prior notice.











GT™ Series GTG™ Series

PVC Ducting/Material Handling Hose

General Applications:

- Cable protection
- Drain lines
- Ducting, ventilation and fume removal
- Dust collection
- Material handling light duty

Construction: PVC tube with rigid PVC helix.

Service Temperature Range:

-4°F (-20°C) to +150°F (+65°C)*







Features and Advantages:

- Transparent Construction (GT series only) "See-the-flow." Allows for visual confirmation of material flow.
- Easy Slide Helix Rigid helix design protects hose tube from cover wear, and allows hose to slide easily over rough surfaces. Easy-to-handle.
- Anti-Microbial Tube (GTG series only) Inhibits growth of bacteria, fungi, mold and yeast.
- Phthalate Free

Nomin	al Sp	ecific	ation	S							
Series	ı	D	0	D		king re (psi)		uum Hg (in)	Min. Bending Radius	Standard	Weight
Number	(in)	(mm)	(in)	(mm)	68°F	104°F	68°F	104°F	at 68°F (in)	Length (ft)	(lbs/ft)
GT/GTG150	1-1/2	38.1	1.82	46.2	20	7	22	14	1	100/50	0.23
GT/GTG200	2	50.8	2.39	60.8	15	6	21	12	2	100/50	0.30
▼ GT238	2-3/8	60.3	2.76	70.1	12	6	10	5	2	100	0.38
GT/GTG250	2-1/2	63.5	2.89	73.4	10	5	19	10	2	100/50	0.39
GT/GTG300	3	76.2	3.46	87.9	10	5	18	10	3	100/50	0.50
GT350	3-1/2	88.9	4.02	102.0	9	4	15	8	3	100/50	0.68
GT400	4	101.6	4.50	114.3	8	4	13	7	3	100/50	0.77
GT500	5	127.0	5.50	139.7	7	3	10	6	5	100/50	0.91
GT600	6	152.4	6.54	166.1	6	3	7	5	6	100/50	1.08
GT800	8	203.2	8.59	218.2	4	2	5	3	8	50	1.74
GT1000	10	254.0	11.68	296.6	2		2	_	10	50	2.70

NOTE: Service life may vary depending on operating conditions and type of material being conveyed.

NOTE: For details of the following compliances, refer to footnotes listed on page 63.

*Actual service temperature range is application dependent.











"Cover Guard" CG™/CG-SL™ Series

PVC Ducting and Cover Protection Hose

General Applications:

- Cable and hose bundle protection (MSHA)
- Dust collection
- Ducting, ventilation and fume removal
- Mine supply line cover protection

Construction: PVC tube with rigid PVC helix.

Service Temperature Range:

-4°F (-20°C) to +150°F (+65°C)*

Features and Advantages:

- MSHA⁽⁰⁸⁾ Approved Meets U.S. Dept. of Labor Administration requirements for flame-resistance for use in mines for protection of hose bundles. Optional, special order, red or green colored helix also approved.
- Transparent Construction "See-the-flow."
 Allows for visual confiurmation of material flow.
- Easy Slide Helix Rigid helix design protects hose tube from cover wear, and allows hose to slide easily over rough surfaces. Easy-to-handle.
- **CG-SL Series –** pre-slit for easy insertion of hose bundles.
- Phthalate Free

Nomin	al Sp	ecific	ations	S							
Series		D	C)D		king re (psi)		uum Hg (in)	Min. Bending Radius	Standard Length	Weight
Number	(in)	(mm)	(in)	(mm)	68°F	104°F	68°F	104°F	at 68°F (in)	(ft)	(lbs/ft)
CG-SL100	1	25.4	1.28	31.9	n/a	n/a	n/a	n/a	.5	100	0.14
CG-SL125	1-1/4	31.8	1.51	38.4	n/a	n/a	n/a	n/a	.75	100	0.18
CG-SL150	1-1/2	38.1	1.76	45.1	n/a	n/a	n/a	n/a	1	100	0.21
CG/CG-SL200	2	50.8	2.30	58.4	12	6	10	5	2	100	0.28
CG238	2-3/8	60.3	2.76	70.1	12	6	10	5	2	100	0.38
CG/CG-SL250	2-1/2	63.5	2.81	71.3	10	5	8	4	2	100	0.39
CG/CG-SL300	3	76.2	3.35	85.0	8	4	7	3	3	100	0.45
CG/CG-SL350	3-1/2	88.9	3.83	97.4	8	4	7	3	3	100	0.51
CG/CG-SL400	4	102.4	4.39	111.4	6	3	6	3	3	100	0.64

NOTE: Service life may vary depending on operating conditions and type of material being conveyed.

NOTE: For details of the following compliances, refer to footnotes listed on page 63.

MSHA(08), PHTHALATE FREE(10), ROHS(11)

^{*}Actual service temperature range is application dependent.







H™/J™/K™ Series

Standard Duty PVC Suction Hose

General Applications:

- Agricultural liquid fertilizer
- Air seeder lines
- Drain lines
- Irrigation lines
- Mining applications
- Pumps, rental and construction dewatering
- Pumps, trash
- Rock dusting
- Water suction standard duty

Construction: PVC tube with rigid PVC helix.

Service Temperature Range:

-4°F (-20°C) to +150°F (+65°C)*

Features and Advantages:

- Transparent Construction (H & K Series only) "See-the-flow." Allows for visual confirmation of material flow.
- MSHA⁽⁰⁷⁾ Approved (J Series only) Approved by the Mine Safety and Health Administration for flame-resistance for use in underground mines as water transfer hose.







- Smooth Outer Cover (Sizes 3/4" 5") Provides increased pressure rating and smooth surface for banding.
- Convoluted Outer Cover (Sizes 6" & 8") Provides increased hose flexibility.
- Phthalate Free

Nomir	Nominal Specifications														
Series	I	D	0	D		king re (psi)		uum Hg (in)	Min. Bending Radius	Standard Length	Weight				
Number	(in)	(mm)	(in)	(mm)	68°F	104°F	68°F	104°F	at 68°F (in)	(ft)	(lbs/ft)				
H/J/K075	3/4	19.0	1.01	25.6	110	70	28	26	3	100	0.19				
H/J/K100	1	25.4	1.26	32.0	85	60	28	26	3	100	0.26				
H/J/K125	1-1/4	31.7	1.56	39.6	85	60	28	24	4	100	0.35				
H/J/K150	1-1/2	38.1	1.83	46.5	70	50	28	24	5	100	0.48				
H/J/K200	2	50.8	2.32	59.0	65	45	28	24	7	100	0.66				
H/J/K250	2-1/2	63.5	2.87	73.0	65	45	28	24	8	100	0.87				
H/J/K300	3	76.2	3.43	87.0	60	40	28	22	10	100	1.24				
H/J/K400	4	101.6	4.50	114.7	50	35	28	22	15	100	1.85				
H500	5	127.0	5.58	141.3	45	30	28	24	22	100/20	2.42				
H/J/K600	6	152.4	6.75	171.4	40	25	28	20	30	100/20	3.39				
H/J/K800	8	203.2	8.86	225.0	30	20	26	20	35	20	5.63				

NOTE: For details of the following compliances, refer to footnotes listed on page 63.

*Actual service temperature range is application dependent.

MSHA⁽⁰⁷⁾. Phthalate Free⁽¹⁰⁾. RoHS⁽¹¹⁾











Tiger[™] Suction F[™]/G[™]/S[™] Series

Heavy Duty PVC Suction Hose

General Applications:

- Irrigation lines
- Pumps, rental and construction dewatering
- Pumps, trash
- Water suction heavy duty

Construction: PVC tube with rigid PVC helix.

Service Temperature Range:

-4°F (-20°C) to +150°F (+65°C)*

Features and Advantages:

- Transparent Construction (F Series only) "See-the-flow." Allows for visual confirmation of material flow.
- "Safety Orange" Color (G Series Only) For high visibility on job site. Reduces risk of running or tripping over hose.
- Smooth Outer Cover (Sizes 3/4" 4") Provides increased pressure rating and smooth surface for banding.
- Convoluted Outer Cover (Sizes 6" & 8") Provides increased hose flexibility.
- Phthalate Free

Nomir	nal Sp	ecific	ation	S							
Series	ı	D	C)D		king re (psi)		uum Hg (in)	Min. Bending Radius	Standard Length	Weight
Number	(in)	(mm)	(in)	(mm)	68°F	104°F	68°F	104°F	at 68°F (in)	(ft)	(lbs/ft)
F075	3/4	19.0	1.01	25.6	115	75	Full	28	3	100	0.21
F/G/S100	1	25.4	1.26	32.0	100	65	Full	28	3	100	0.27
F/S125	1-1/4	31.7	1.56	39.6	100	65	Full	26	4	100	0.36
F/G/S150	1-1/2	38.1	1.83	46.5	100	65	Full	26	5	100	0.48
F/G/S200	2	50.8	2.38	60.4	100	65	Full	26	7	100	0.71
F/G250	2-1/2	63.5	2.89	73.4	70	48	Full	26	8	100	0.96
F/G/S300	3	76.2	3.44	87.4	70	45	Full	26	10	100	1.25
F/G400	4	101.6	4.57	116.1	60	40	Full	26	15	100	1.95
F/G600	6	152.4	6.77	172.0	40	25	28	22	25	100/20	3.76
G800	8	203.2	8.90	226.1	30	20	28	18	30	20	6.00

NOTE: Service life may vary depending on operating conditions and type of material being conveyed.

NOTE: For details of the following compliances, refer to footnotes listed on page 63.

*Actual service temperature range is application dependent.











Low Temperature PVC Suction Hose

General Applications:

- Extreme cold conditions
- Pumps, rental and construction dewatering
- Pumps, trash
- Water suction standard duty

Construction: PVC tube with rigid PVC helix.

Service Temperature Range:

-40°F (-40°C) to +150°F (+65°C)*





Features and Advantages:

- "Cold-Flex" Materials Hose remains flexible in sub-zero temperatures. Beware of imitations! Blue Water™ truly remains flexible in extreme cold.
- Transparent Construction "See-the-flow." Allows for visual confirmation of material flow.
- Smooth Outer Cover (Sizes 1" 4") Provides increased pressure rating and smooth surface for banding.
- Convoluted Outer Cover (Sizes 5" & 6") Provides increased hose flexibility.
- Phthalate Free

Nominal	Specifications
---------	-----------------------

Series	ı	D	OD			Working Pressure (psi)		uum Hg (in)	Min. Bending Radius	Length	Weight
Number	(in)	(mm)	(in)	(mm)	68°F	104°F	68°F	104°F	at 68°F (in)	(ft)	(lbs/ft)
BW075	3/4	19.1	1.01	25.6	115	75	Full	28	3	100	0.19
BW100	1	25.4	1.26	32.0	90	65	Full	28	3	100	0.22
BW125	1-1/4	31.8	1.56	39.6	90	65	Full	26	4	100	0.36
BW150	1-1/2	38.1	1.79	45.5	90	65	Full	26	5	100	0.48
BW200	2	50.8	2.35	59.8	90	65	Full	26	7	100	0.62
BW250	2-1/2	63.5	2.87	73.0	70	48	Full	26	8	100	0.87
BW300	3	76.2	3.43	87.0	65	45	Full	26	10	100	1.23
BW400	4	101.6	4.49	114.0	55	40	Full	26	15	100	1.83
BW500	5	127.0	5.57	141.5	45	30	28	24	25	100/20	2.42
BW600	6	152.4	6.69	170.0	40	25	28	22	30	100/20	3.36

NOTE: Service life may vary depending on operating conditions and type of material being conveyed.

NOTE: For details of the following compliances, refer to footnotes listed on page 63.

NOTE: Refer to Storage and Handling, and Max Coil Stack Height on page 65.

*Actual service temperature range is application dependent.















Cold Flex[™] CF[™] Series Extra Heavy Duty

Low Temperature PVC Suction Hose

General Applications:

- Extreme cold conditions
- Irrigation lines
- Material handling standard duty
- Pumps, rental and construction dewatering
- Pumps, trash
- Slurry handling
- Water suction heavy duty

Construction: PVC tube with rigid PVC helix.

Service Temperature Range: -40°F (-40°C) to +150°F (+65°C)*

Features and Advantages:

- Superior Vacuum Rating Our toughest and most durable liquid suction hose! Extremely thick hose tube and extra large helix provide for a tough, durable hose with all sizes rated to full vacuum (at 68°F).
- **Cold Flex™ Materials** Hose remains flexible in severe sub-zero temperatures.
- Convoluted Outer Cover Provides increased hose flexibility.
- Static Dissipative Tube Specially formulated to help prevent the build-up of static electricity for added safety and help keep material flowing smoothly.
- Phthalate Free

	Nomir	nal Sp	ecific	ation	S							
	Series	I	D	C)D		king re (psi)		uum Hg (in)	Min. Bending Radius	Standard Length	Weight
Ì	Number	(in) (mm)		(in)	(mm)	68°F	104°F	68°F	104°F	at 68°F (in)	(ft)	(lbs/ft)
Ī	CF150	1-1/2	38.1	1.84	46.7	100	65	Full	28	3	100	0.40
	CF200	2	50.8	2.41	61.2	100	65	Full	28	4	100	0.75
	CF250	2-1/2	63.5	2.93	74.5	90	55	Full	28	6	100	0.99
	CF300	3	76.2	3.59	91.2	80	50	Full	28	7	100	1.34
	CF400	4	101.6	4.67	118.6	65	35	Full	28	11	100	2.15
	CF600	6	152.4	6.87	174.4	50	25	Full	28	18	100/50/20	3.76
	CF800 [†]	8	204.8	9.13	232.0	35	15	Full	26	24	20	5.92

NOTE: Service life may vary depending on operating conditions and type of material being conveyed.

NOTE: For details of the following compliances, refer to footnotes listed on page 63.

*Actual service temperature range is application dependent.











Heavy Duty PVC Liquid Suction Hose

General Applications:

- Extreme cold conditions (Sizes 4" 16")
- Fish suction
- Gold dredging
- Pumps, rental and construction dewatering
- Pumps, trash
- Slurry handling
- Water suction heavy duty

Construction: PVC tube with rigid PVC helix.

Service Temperature Range:

Sizes 1" - 3": -4°F (-20°C) to +150°F (+65°C)*; Sizes 4" - 16": -40°F (-40°C) to +150°F (+65°C)*

Features and Advantages:

- "Cold-Flex" Materials (Sizes 4" 16") Hose remains flexible in sub-zero temperatures.
- Transparent Construction "See-the-flow." Allows for visual confirmation of material flow.







- Convoluted Outer Cover Provides increased hose flexibility.
- Phthalate Free

Nomir	Nominal Specifications													
Series	I	D	0	D		king re (psi)		uum Hg (in)	Min. Bending Radius	Standard Length	Weight			
Number	(in)	(mm)	(in)	(mm)	68°F	104°F	68°F	104°F	at 68°F (in)	(ft)	(lbs/ft)			
W100	1	25.4	1.30	33.0	55	35	Full	28	1	100	0.21			
W125	1-1/4	31.7	1.60	40.6	50	30	Full	28	2	100	0.28			
W150	1-1/2	38.1	1.85	47.0	50	30	Full	28	2	100	0.34			
W200	2	50.8	2.40	61.0	50	30	Full	28	3	100	0.52			
W250	2-1/2	63.5	2.99	75.9	45	25	Full	28	4	100	0.77			
W300	3	76.2	3.64	92.5	45	25	Full	28	6	100	1.18			
W400	4	101.6	4.76	121.0	35	18	Full	28	8	100	1.92			
W500	5	127.0	5.75	146.0	35	18	28	25	12	100/20	2.95			
W600	6	152.4	7.00	177.8	30	15	28	25	14	100/20	3.76			
W800	8	203.2	9.18	233.2	30	15	28	25	24	40/20	5.99			
W1000	10	254.0	11.56	293.5	25	12	28	25	39	40/20	9.74			
W1200	12	304.8	13.64	346.5	20	10	28	25	59	40/20	12.77			
W1400 [†]	14	357.6	15.59	396.0	18	8	26	23	80	20	13.50			
W1600 [†]	16	408.4	17.72	450.0	12	5	24	20	95	20	16.00			

NOTE: Service life may vary depending on operating conditions and type of material being conveyed.

NOTE: For details of the following compliances, refer to footnotes listed on page 63.

*Actual service temperature range is application dependent.


†Non-stock item, minimum order required. Contact Kuriyama customer service for details.











Our Most Flexible Suction Hose



Features and Advantages:

- "Cold-Flex" Materials (SH Series; Sizes 2½" - 8") - Hose remains flexible in sub-zero temperatures.
- Transparent Construction "See-the-flow."
 Allows for visual conformation of material flow.

WH[™] Series

Standard Duty PVC Liquid Suction Hose

SH™ Series

Standard Duty
Low Temperature
PVC Liquid Suction Hose

General Applications:

- Drain lines
- Dust collection
- Gold dredging
- Water suction standard duty

Construction: PVC tube with rigid PVC helix.

Service Temperature Range (WH Series): -4°F (-20°C) to +150°F (+65°C)*

Service Temperature Range (SH Series): -40°F (-40°C) to +150°F (+65°C)*

- Convoluted Outer Cover Provides increased hose flexibility.
- Phthalate Free

Nomir	nal Sp	ecific	ation	S							
Series	ı	D	C)D		king re (psi)		uum Hg (in)	Min. Bending Radius	Standard Length	Weight
Number	(in)	(mm)	(in)	(mm)	68°F	104°F	68°F	104°F	at 68°F (in)	(ft)	(lbs/ft)
WH100	1	25.4	1.22	31.0	45	15	Full	24	1	100	0.15
WH125	1-1/4	31.8	1.54	39.2	40	12	Full	24	1	100	0.20
WH150	1-1/2	38.1	1.80	45.7	40	12	Full	24	1.5	100	0.25
WH200	2	50.8	2.32	58.7	35	10	26	20	2.5	100	0.31
SH250	2-1/2	63.5	9.97	75.5	30	9	24	18	3	100	0.43
SH300	3	76.2	3.48	88.4	25	7	24	18	4	100	0.64
SH400	4	101.6	4.52	114.8	25	7	18	14	6	100	1.06
SH500	5	127.0	5.57	141.5	20	6	16	12	10	100	1.47
SH600	6	153.4	6.69	169.9	20	6	14	10	12	100	2.27

NOTE: Service life may vary depending on operating conditions and type of material being conveyed.

225.0

8.86

NOTE: For details of the following compliances, refer to footnotes listed on page 63.

*Actual service temperature range is application dependent.

PHTHALATE FREE⁽¹⁰⁾, RoHS⁽¹¹⁾

SH800

24

3.34









WST[™] Series

Heavy Duty PVC Fabric Reinforced Suction & Discharge Hose

General Applications:

- Fish suction
- Irrigation lines
- Pumps, rental and construction dewatering
- Pumps, trash
- Suction and discharge
- Water suction heavy duty


Construction: Double-ply PVC tube, polyester fabric reinforcement and rigid PVC helix.

Service Temperature Range:

-4°F (-20°C) to +150°F (+65°C)*

Features and Advantages:

- Fabric Reinforcement Designed with high tensile strength polyester yarn jacket to handle both suction and higher pressure discharge applications.
- Transparent Construction "See-the-flow."
 Allows for visual confirmation of material flow.
- Easy Slide Helix Rigid helix design protects hose tube from cover wear, and allows hose to slide easily over rough surfaces. Easy-to-handle.
- Phthalate Free







Also Available:



Nomir	nal Sp	ecific	ation	S							
Series	ı	D	O)D		king re (psi)		uum Hg (in)	Min. Bending Radius	Standard Length	Weight
Number	(in)	(mm)	(in)	(mm)	68°F	104°F	68°F	104°F	at 68°F (in)	(ft)	(lbs/ft)
WST150	1-1/2	38.1	1.95	49.5	110	70	Full	28	2.5	100	0.42
WST200	2	50.8	2.60	66.0	100	65	Full	28	4	100	0.74
WST300	3	76.2	3.62	92.0	100	50	Full	28	6	100/20	1.13
WST400	4	101.6	4.76	121.0	75	37	Full	28	8	100/20	1.74
WST500	5	127.0	5.98	151.9	70	35	28	25	11	100/20	2.95
WST600	6	152.4	7.17	182.1	70	35	28	25	13	100/20	3.88
WST800	8	203.5	9 21	234.0	60	30	26	20	18	25/20	5 57

NOTE: Service life may vary depending on operating conditions and type of material being conveyed.


NOTE: For details of the following compliances, refer to footnotes listed on page 63.

*Actual service temperature range is application dependent.

📉 Kuriyama of America, Inc.









WG[™] Series Heavy Duty PVC Liquid Suction Hose

General Applications:

- Fish suction
- Irrigation lines
- Pumps, rental and construction dewatering
- Pumps, trash
- Rock dusting
- Water suction heavy duty

Construction: PVC tube with rigid PVC helix.

Service Temperature Range: -4°F (-40°C) to +150°F (+65°C)*

Features and Advantages:

- **Highly Durable PVC Tube** Formulated from highly durable PVC compound for increased abrasion and tear resistance.
- Convoluted Outer Cover Provides increased hose flexibility.
- Phthalate Free

Nomir	nal Sp	ecific	ation	S							
Series	I	D	C)D		king re (psi)		uum Hg (in)	Radius Len	Standard Length	Weight
Number	(in)	(mm)	(in)	(mm)	68°F	104°F	68°F	104°F	at 68°F (in)	(ft)	(lbs/ft)
WG150	1-1/2	38.1	1.85	47.0	50	25	Full	28	2	100	0.34
WG200	2	50.8	2.40	61.0	50	25	Full	28	3	100	0.52
WG300	3	76.2	3.64	92.5	45	25	Full	28	6	100	1.18
WG400	4	101.6	4.76	120.9	35	18	Full	28	8	100	1.93

NOTE: Service life may vary depending on operating conditions and type of material being conveyed.

NOTE: For details of the following compliances, refer to footnotes listed on page 63.

*Actual service temperature range is application dependent.





"Marine Hose" MH™ Series PVC Suction Hose

General Applications:

- Drain lines
- Marine bilge discharge
- Marine plumbing
- Recreational vehicle (RV) plumbing

Construction: PVC tube with rigid PVC helix.

Service Temperature Range:

-4°F (-20°C) to +150°F (+65°C)*







Features and Advantages:

- **Odor-resistant Tube** Special additives help eliminate the build-up of unwanted odors.
- Convoluted Outer Cover Provides increased hose flexibility.
- **Easy Installation** Ideal for working in confined areas. Permits installers to make smooth, tight turns. Requires fewer fittings than rigid pipe.
- Phthalate Free



Custom Molded Cuff — 1¹/₂" Molded cuff (shown above) is designed for use with Tigerflex® Series MH150 marine hose.

Nominal Specifications Working **Vacuum** Min. Bending Standard ID OD. Pressure (psi) Rating Hg (in) **Series** Radius Length Weight 104°F 68°F 104°F (in) (in) 68°F Number (mm) (mm) at 68°F (in) (ft) (lbs/ft) MH100 25.4 31.0 45 15 1 1.22 Full 24 100 0.15 1 MH125 1-1/432.0 1.49 38.0 40 12 Full 24 1.5 100 0.20 MH150 1-1/2 38.1 1.77 45.0 40 12 Full 24 2 100 0.25 MH200 50.8 2.32 59.0 35 10 26 20 2.5 100 0.31

NOTE: Service life may vary depending on operating conditions and type of material being conveyed.

NOTE: For details of the following compliances, refer to footnotes listed on page 63.

*Actual service temperature range is application dependent.

PHTHALATE FREE⁽¹⁰⁾, RoHS⁽¹¹⁾

Because we continually examine ways to improve our products, we reserve the right to alter specifications or discontinue products without prior notice.









"Spa Hose" FMCR™ Series

PVC Suction Hose

General Applications:

- Commonly referred to as "flex pipe"
- Drain lines
- Spa, pool and hot tub plumbing

Construction: PVC tube with rigid PVC helix.

Service Temperature Range:

-4°F (-20°C) to +150°F (+65°C)*

Features and Advantages:

 Precision Controlled OD – Designed to be glued into Schedule 40 PVC fittings. • **Easy Installation** – Ideal for working in confined areas. Permits installers to make smooth, tight turns. Requires fewer fittings than rigid pipe when plumbing a normal spa or hot tub application.

Nominal Specifications											
Series	eries IPS Size		OD		Working Pressure (psi)		uum Hg (in)	Min. Bending Radius	Standard Length	Weight	
Number	(in)	(in)	(mm)	68°F	104°F	68°F	104°F	at 68°F (in)	(ft)	(lbs/ft)	
F16MCR	1/2	0.850	21.59	100	70	28	26	2	100/50	0.14	
F20MCR	3/4	1.053	26.75	100	70	28	26	2	100/50	0.21	
F27MCR	1	1.320	33.53	100	70	28	24	3	100/50	0.28	
F36MCR	1-1/4	1.663	42.24	80	55	28	24	4	100/50	0.37	
F42MCR	1-1/2	1.904	48.36	70	50	28	24	4	100/50	0.44	
F52MCR	2	2.381	60.48	70	50	28	24	6	100/50	0.58	
F78MCR	3	3.500	88.90	65	40	28	22	8	50	1.20	

NOTE: For details of the following compliances, refer to footnotes listed on page 63.

NOTE: Use with recommended primers and PVC cements; consult with glue supplier for recommendations. Coils of Tigerflex® Spa Hose should not be stacked more than five coils high. Hose which has been stacked high may be damaged over time.

NOTE: Black color available upon request. Minimum order quantity may apply. Contact Kuriyama customer service for details.

^{*}Actual service temperature range is application dependent.



This product can expose you to DINP, which is known to the State of California to cause cancer or birth defects or other reproductive harm. For more information go to www.P65Warnings.ca.gov

Product Warning

Like other materials, Spa Hoses can be damaged by rodents or insects, including termites. Our warranty does not cover damages caused by them. Spa Hose should not be used underground in areas infested by termites. This product warning shall be given to every purchaser of Spa Hose. (Rev. 7/98)

RoHS(11)

Because we continually examine ways to improve our products, we reserve the right to alter specifications or discontinue products without prior notice.









Tiger[™] Green TG[™] Series EPDM Suction Hose

General Applications:

- Agriculture liquid fertilizers
- Irrigation lines
- · Liquid manure handling
- Marine bilge discharge
- Pumps, rental and construction dewatering
- Pumps, trash
- Septic and wastewater handling
- Used frack solution removal
- Water suction standard duty

Construction: EPDM tube with polyethylene helix.

Service Temperature Range:

-40°F (-40°C) to +160°F (+71°C)*

Features and Advantages:

- Superior Rubber Compounds Tigerflex™ uses only the best available EPDM compounds, which provide the ideal combination of light-weight, flexibility, durability and chemical resistance.
- Superior Flexibility Our tests show up to 22% more flexible than the competition, especially in sub-zero weather! Tiger™ Green Hose is more flexible coming off the truck and easier to handle than other similar hoses.



- Easy Slide Helix Rigid helix design protects hose tube from cover wear, and allows hose to slide easily over rough surfaces and around corners. Easy-to-handle.
- Convoluted Outer Cover Provides increased hose flexibility.
- "Cold-Flex" Materials Hose remains flexible in sub-zero temperatures.

Nominal Specifications

Series	ID		OD			Working Pressure (psi)		uum Hg (in)	Min. Bending Radius	Standard Length	Weight
Number	(in)	(mm)	(in)	(mm)	68°F	104°F	68°F	104°F	at 68°F (in)	(ft)	(lbs/ft)
TG100	1	25.4	1.40	35.5	65	45	FULL	28	2	100	0.28
TG125	1-1/4	31.8	1.63	41.4	60	40	FULL	28	3	100	0.33
TG150	1-1/2	38.1	1.93	49.0	50	35	FULL	28	3	100	0.44
TG200	2	50.8	2.51	63.8	50	35	FULL	28	5	100	0.67
TG250	2-1/2	63.5	3.07	78.0	45	30	FULL	28	5.5	100	0.95
TG300	3	76.2	3.60	91.5	45	30	FULL	26	7	100	1.14
TG400	4	101.6	4.70	119.5	40	25	FULL	26	11.5	100	1.84
TG600	6	152.4	6.85	174.0	30	20	28	24	20	100/20	3.07

NOTE: Service life may vary depending on operating conditions and type of material being conveyed.

NOTE: For details of the following compliances, refer to footnotes listed on page 63.

NOTE: Other colors available upon request. Minimum order quantity may apply. Contact Kuriyama Tigerflex department for details.

NOTE: Contact your nearest KOA warehouse for availability of 50 ft. lengths.

*Actual service temperature range is application dependent.

RoHS(11)











Tiger™ Yellow TY™ Series **EPDM Suction Hose**

General Applications:

- Agriculture liquid fertilizers
- Irrigation lines
- Liquid manure handling
- Marine bilge discharge
- Pumps, rental and construction dewatering
- Pumps, trash
- Septic and wastewater handling
- Used frack solution removal
- Water suction standard duty

Construction: EPDM tube with polyethylene helix.

Service Temperature Range:

-40°F (-40°C) to +160°F (+71°C)*

Features and Advantages:

- Superior Rubber Compounds Tigerflex™ uses only the best available EPDM compounds, which provide the ideal combination of light-weight, flexibility, durability and chemical resistance.
- **Superior Flexibility –** Our tests show up to 22% more flexible than the competition, especially in sub-zero weather! Tiger™ Yellow Hose is more flexible coming off the truck and easier to handle than other similar hoses.
- Easy Slide Helix Rigid helix design protects hose tube from cover wear, and allows hose to slide easily over rough surfaces and around corners. Easy-to-handle.
- Convoluted Outer Cover Provides increased hose flexibility.
- "Cold-Flex" Materials Hose remains flexible in sub-zero temperatures.

Nomir	nal Sp	ecific	ations

ı												
	Series	Series ID		OD		Working Pressure (psi)		Vacuum Rating Hg (in)		Min. Bending Radius	Standard Length	Weight
	Number	(in)	(mm)	(in)	(mm)	68°F	104°F	68°F	104°F	at 68°F (in)	(ft)	(lbs/ft)
Ī	TY100	1	25.4	1.40	35.5	65	45	FULL	28	2	100	0.28
	TY125	1-1/4	31.8	1.63	41.4	60	40	FULL	28	3	100	0.33
	TY150	1-1/2	38.1	1.93	49.0	50	35	FULL	28	3	100	0.44
	TY200	2	50.8	2.51	63.8	50	35	FULL	28	5	100	0.67
	TY300	3	76.2	3.60	91.5	45	30	FULL	26	7	100	1.14
	TY400	4	101.6	4.70	119.5	40	25	FULL	26	11.5	100	1.84

NOTE: Service life may vary depending on operating conditions and type of material being conveyed.

NOTE: For details of the following compliances, refer to footnotes listed on page 63.

NOTE: Contact your nearest KOA warehouse for availability of 50 ft. lengths.

*Actual service temperature range is application dependent.









Tiger[™] Red TRED[™] Series

Tiger[™] Blue TBLU[™] Series EPDM Suction Hoses

General Applications:

- Agriculture liquid fertilizers
- Irrigation lines
- Liquid manure handling
- Marine bilge discharge
- Pumps, rental and construction dewatering
- Pumps, trash
- Septic and wastewater handling
- Used frack solution removal
- Water suction standard duty

Construction: EPDM tube with polyethylene helix.

Service Temperature Range:

-40°F (-40°C) to 160°F (+71°C)*

Features and Benefits:

- Superior Rubber Compounds Tigerflex™ uses only the best available EPDM compounds, which provide the ideal combination of light-weight, flexibility, durability and chemical resistance.
- Superior Flexibility Our tests show up to 22% more flexible than the competition, especially in sub-zero weather! Tiger™ Red and or Tiger™ Blue Hose is more flexible coming off the truck and easier to handle than other similar hoses.



- Easy Slide Helix Rigid helix design protects hose tube from cover wear, and allows hose to slide easily over rough surfaces and around corners. Easy-to-handle.
- Convoluted Outer Cover Provides increased hose flexibility.
- "Cold-Flex" Materials Hose remains flexible in sub-zero temperatures.
- **Color Choices** Choose from colors red or blue to match company equipment.

Nomina	Nominal Specifications											
Series	ID		OD		Working Pressure (psi)		Vacuum Rating Hg (in)		Min. Bending Radius	Standard Length	Weight	
Number	(in)	(mm)	(in)	(mm)	68°F	104°F	68°F	104°F	at 68°F (in)		(lbs/ft)	
TRED/TBLU200	2	50.8	2.51	63.8	50	35	FULL	28	5	100	0.67	
TRED/TBLU300	3	76.2	3.60	91.5	45	30	FULL	26	7	100	1.14	
TRED/TBLU400	4	101.6	4.70	119.5	40	25	FULL	26	11.5	100	1.84	

NOTE: Service life may vary depending on operating conditions and type of material being conveyed.

NOTE: For details of the following compliances, refer to footnotes listed on page 63.

NOTE: Contact your nearest KOA warehouse for availability of 50 ft. lengths.

*Actual service temperature range is application dependent.

RnHS(11)















EPDM Fabric Reinforced Suction & Discharge Hose

General Applications:

- Agriculture liquid fertilizers
- Agri-foam systems
- Liquid manure handling
- Pumps, rental and construction dewatering
- Pumps, trash

MADE IN THE USA

- Septic and wastewater handling
- Suction and discharge
- Water suction heavy duty

Construction: Double-ply EPDM, polyester fabric reinforcement and polyethylene helix.

Service Temperature Range:

-40°F (-40°C) to +160°F (+71°C)*

Features and Advantages:

- Superior Rubber Compounds Tigerflex™ uses only the best available EPDM compounds, which provide the ideal combination of light-weight, flexibility, durability and chemical resistance.
- Fabric Reinforcement Designed with high tensile strength polyester yarn jacket to handle both suction, and higher pressure discharge applications.
- "Cold-Flex" Materials Hose remains flexible in sub-zero temperatures.
- Easy Slide Helix Rigid helix design protects hose tube from cover wear, and allows hose to slide easily over rough surfaces and around corners. Easy-to-handle.
- Convoluted Outer Cover Provides increased hose flexibility.

Nominal Specifications

Series	eries ID		ID OD		Working Pressure (psi)		Vacuum Rating Hg (in)		Min. Bending Radius	Standard Length	Weight
Number	(in)	(mm)	(in)	(mm)	68°F	104°F	68°F	104°F	at 68°F (in)	(ft)	(lbs/ft)
TSD125	1-1/4	31.8	1.70	43.2	100	75	FULL	28	3	100	0.41
TSD150	1-1/2	38.1	2.00	50.7	100	75	FULL	28	3	100	0.51
TSD200	2	50.8	2.54	64.5	100	75	FULL	28	5	100	0.73
TSD300	3	76.2	3.62	92.0	90	65	FULL	26	8	100	1.18
TSD400	4	101.6	4.53	121.0	75	50	28	26	9.5	100	1.40

NOTE: Service life may vary depending on operating conditions and type of material being conveyed.

NOTE: For details of the following compliances, refer to footnotes listed on page 63.

NOTE: Contact your nearest KOA warehouse for availability of 50 ft. lengths.

*Actual service temperature range is application dependent.









Standard Duty Oil Resistant PVC Suction Hose


General Applications:

- Environmental clean-up
- Oil skimming
- Oil slurries
- Oil suction
- Vapor recovery hydrocarbon emissions

Construction: Oil resistant PVC tube with rigid PVC helix.

Service Temperature Range:

5°F (-15°C) to +150°F (+65°C)*





Features and Advantages:

- Oil Resistant PVC Made with special oil resistant compounds which exhibit medium resistance to oil and other hydrocarbons.
- Convoluted Outer Cover Provides increased hose flexibility.
- Phthalate Free

Nomin	Nominal Specifications												
Series	ID		OD		Working Pressure (psi)		Vacuum Rating Hg (in)		Min. Bending Radius	Standard Length	Weight		
Number	(in)	(mm)	(in)	(mm)	68°F	104°F	68°F	104°F	at 68°F (in)		(lbs/ft)		
W0R150	1-1/2	38.1	1.92	48.8	50	25	28	24	3	100	0.31		
W0R200	2	50.8	2.40	61.0	40	20	28	24	4	100	0.50		
W0R300	3	76.2	3.64	92.5	40	20	28	24	6	100	1.17		
W0R400	4	101.6	4.72	119.9	35	18	28	22	10	100	1.74		

NOTE: Service life may vary depending on operating conditions and type of material being conveyed.


NOTE: For details of the following compliances, refer to footnotes listed on page 63.

*Actual service temperature range is application dependent.













ORV[™] Series

Standard Duty Oil Resistant PVC Suction Hose

General Applications:

- Environmental cleanup
- Oil skimming
- Oil slurries
- Oil suction
- Vapor recovery hydrocarbon emissions

Construction: Oil resistant PVC tube with rigid PVC helix.

Service Temperature: 5°F (-15°C) to +150°F (+65°C)*

Features and Benefits:

- Oil Resistant PVC Tube Made with special oil resistant compounds which exhibit medium resistance to oil and other hydrocarbons.
- Smooth Outer Cover Provides increased pressure rating and smooth surface for banding.
- Phthalate Free

Nominal Specifications												
Series	ID		OD		Working Pressure (psi)		Vacuum Rating Hg (in)		Min. Bending Radius	Standard Length	Weight	
Number	(in)	(mm)	(in)	(mm)	68°F	104°F	68°F	104°F	at 68°F (in)		(lbs/ft)	
0RV075	3/4	19.0	1.01	25.6	100	60	28	26	3	100	0.19	
ORV100	1	25.4	1.26	32.0	80	50	28	26	3	100	0.24	
ORV150	1-1/2	38.1	1.76	44.6	60	40	28	24	5	100	0.35	
0RV200	2	50.8	2.32	59.0	60	40	28	24	7	100	0.55	
ORV300	3	76.2	3.41	86.7	65	40	28	22	10	100	1.09	

NOTE: Service life may vary depending on operating conditions and type of material being conveyed.

NOTE: For details of the following compliances, refer to footnotes listed on page 63.

*Actual service temperature range is application dependent.













Heavy Duty Oil Resistant Polyurethane Suction Hose

General Applications:

- Material handling heavy duty abrasive
- Material chutes
- Oil suction heavy duty

Construction: Polyurethane tube with rigid PVC

Service Temperature Range:

-40°F (-40°C) to +150°F (+65°C)*







Features and Advantages:

- Oil Resistant Polyurethane Tube Handles most fuels and oils. Excellent resistance to gasoline, diesel, ethanol, blends (up to E30) and biodiesels (up to B100).
- Abrasion Resistant Polyurethane Tube Solid polyurethane tube outlasts other materials when severe abrasion is a factor. Provides for longer hose life and lower operating costs versus rubber or PVC hoses.
- Transparent Construction "See-the-flow." Allows for visual confirmation of material flow.
- "Cold-Flex" Materials Hose remains flexible in sub-zero temperatures.
- Phthalate Free

Nominal Specifications

Series	ID		OD		Working Pressure (psi)		Vacuum Rating Hg (in)		Min. Bending Radius	Standard Length	Weight
Number	(in)	(mm)	(in)	(mm)	68°F	104°F	68°F	104°F	at 68°F (in)	(ft)	(lbs/ft)
0V100	1	25.4	1.26	32.0	85	60	28	26	3	100	0.23
0V125	1-1/4	31.7	1.49	37.8	85	60	28	24	5	100	0.30
0V150	1-1/2	38.1	1.76	44.6	70	50	28	24	5	100	0.35
0V200	2	50.8	2.32	59.0	65	45	28	24	7	100	0.55

NOTE: Service life may vary depending on operating conditions and type of material being conveyed.

NOTE: For details of the following compliances, refer to footnotes listed on page 63.

*Actual service temperature range is application dependent.

Accessories



Banding Coils

Rigid PVC Coils



- For food grade and non-food grade applications.
- Easy assembly.
- Provides smoother surface for banding behind coupling.
- **BCWF BCRT** TV

*Refer to Tigerflex Accessories compatability chart on page 60-62.

- Packaged singly: One piece to make one complete hose assembly coupled at each end.
- Cut one piece in half into two equal pieces; thread between hose helix.

BCCF™ Series

- Clear, food grade, rigid PVC coils
- For hoses with a high-profile, counterclockwise helix*

Food Grade, High-Profile, Counterclockwise Coils

Nominal Specifications										
Part Number	Fits Hose ID (in)	Color	Weight (lbs/ea)							
BCCF1.5	1-1/2	Clear	0.20							
BCCF2	2	Clear	0.30							
BCCF3	3	Clear	0.60							
BCCF4	4	Clear	0.90							
BCCF5	5	Clear	1.10							
BCCF6	6	Clear	1.30							
BCCF8	8	Clear	1.40							

BCWF™ Series

- White, food grade, rigid PVC coils
- For hoses with a low-profile, counterclockwise helix*

Food Grade, Low-Profile, Counterclockwise Coils

Nominal Specifications										
Fits Weight Part Number Hose ID (in) Color (lbs/ea)										
BCWF2	2	White	0.25							
BCWF3 3 White 0.45										

BCRT™ Series

- Gray non-food grade, rigid PVC coils
- For hoses with a high-profile, clockwise helix*

Non-Food Grade, High-Profile, Clockwise Coils

Nominal Specifications										
Part Number	Fits Hose ID (in)	Color	Weight (lbs/ea)							
BCRT2	2	Gray	0.30							
BCRT3	3	Gray	0.60							
BCRT4	4	Gray	0.90							

For TV™ Vapor Recovery Hoses

Nominal Specifications							
Part Number	Fits Hose ID (in)	Color	Weight (lbs/ea)				
BCYL2	2.02	Yellow	0.25				
BCYL3	3.03	Yellow	0.45				
BCYL4	4.04	Yellow	0.75				

Because we continually examine ways to improve our products, we reserve the right to alter specifications or discontinue products without prior notice.

Accessories



Banding Sleeves

Flexible PVC Sleeves



- Helps prevent overbending near the coupling.
- Cut into approximately 12-inch lengths; screw onto hose at each end.
- Phthalate Free

SLV-VLT™ Series

- Clear, food grade, static dissipative PVC
- For hoses with a high-profile, counterclockwise helix*

Nominal Specifications						
Part Number	Fits Standard Weigh er Hose ID (in) Color Length (ft) (lbs/ea					
SLV-VLT3X3	3	Clear	3	3.50		
SLV-VLT4x3	4	Clear	3	4.29		

SLV-DRP™ Series

- Green, non-food grade flexible PVC
- For hoses with a high-profile, counterclockwise helix*

Nominal Specifications							
Fits Standard Weight Part Number Hose ID (in) Color Length (ft) (lbs/ea)							
SLV-DRP3X3	3.03	Green	3	3.06			
SLV-DRP4X3	4.04	Green	3	4.29			

SLV-VAP™ Series

58

- Yellow, non-food grade flexible PVC
- For hoses with low-profile, counterclockwise helix*

Nominal Specifications							
Part Number	Fits Standard Weight Number Hose ID (in) Color Length (ft) (lbs/ea)						
SLV-VAP2X3	2.02	Yellow	3	1.80			
SLV-VAP3X3	3.03	Yellow	3	3.09			
SLV-VAP4X3	4.04	Yellow	3	4.20			

For NDH™ Drop and Transfer Hoses

Nominal Specifications							
Fits Standard Weight Part Number Hose ID (in) Color Length (ft) (Ibs/ea)							
SLV-NDH2X3	2.02	Gray	3	1.83			
SLV-NDH3X3	3.03	Gray	3	3.06			
SLV-NDH4X3	4.04	Gray	3	4.29			



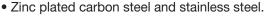
*Refer to Tigerflex Accessories compatability chart on pages 60-62.

Accessories



TigerClamps[™]

Spiral Double Bolt Clamps



- Two or more TigerClamps™ are suggested for 3" ID and larger hoses.
- Both hex nuts should be tightened equally to prevent leakage.
- Caution: proper evaluation of holding power for each clamp must be determined for each individual application.

For Counterclockwise Helix Hoses

Designed to fit most Tigerflex Hoses*

Nominal Specifications Weight Standard **Part** Fits **Torque** Number Hose ID (in) (ft. lbs.) Each (lbs) **Carton Qty.** SDBC-1.5 100 1-1/2 6 0.18 SDBC-2 100 2 6 0.36 SDBC-2.25 2-1/4 0.40 100 6 SDBC-2.5 2-1/2 8 0.48 100 8 SDBC-3 3 0.66 70 SDBC-3.5 3-1/28 0.70 70 1.02 24 40 SDBC-4 30 SDBC-5 5 24 1.76 SDBC-6 30 2.00 20 6 SDBC-8 30 2.76 10 8 SDBC-10 10 30 3.46 10 SDBC-12 30 4.14 10

For Clockwise Helix Hoses

Designed to fit Tigerflex TR1 and THT-series hoses*

Part Number	Fits Hose ID (in)	Torque (ft. lbs.)	Weight Each (lbs)	Standard Carton Qty.
SDBCR-1.5	1-1/2	6	0.18	100
SDBCR-2	2	6	0.36	100
SDBCR-3	3	8	0.66	70
SDBCR-4	4	24	1.02	40
SDBCR-5	5	24	1.76	30
SDBCR-6	6	30	2.00	20
SDBCR-8	8	30	2.76	10
SDBCR-10	10	30	3.46	10
SDBCR-12	12	30	4.14	10

^{*}Refer to Tigerflex Accessories compatability chart on pages 60-62.

TigerClamp™ Stainless Steel Spiral Double Bolt

Clamp (For Counterclockwise Spiral)

Designed to Fit Most Tigerflex™ Hoses

Part Number	Fits Hose ID (in)	Torque (ft. lbs.)	Weight Each (lbs)	Standard Carton Qty.
SDBC-SS-1.5	1-1/2	6	0.40	100
SDBC-SS-2	2	6	0.42	100
SDBC-SS-2.5	2-1/2	8	0.53	100
SDBC-SS-3	3	8	0.88	50
SDBC-SS-3.5	3-1/2	8	0.77	70
SDBC-SS-4	4	24	1.01	40
SDBC-SS-5	5	24	1.94	30
SDBC-SS-6	6	30	2.09	20
SDBC-SS-8	8	30	2.97	10
SDBC-SS-10	10	30	3.81	10
SDBC-SS-12	12	30	4.55	10

Full Flow Swivel Coupling

NEW

Fits hoses: MULCH, MULCH-LT, BARK, LK and UV1



Aluminum Full-Flow Swivel Coupling Set (NPSM Threads)

Part	Size	Weight	Std.
Number	(in)	Each (lbs)	Carton
AL-MHS400	4	2.67	



Aluminum Full-Flow Coupling Male (NPSM Threads)

Part	Size	Weight	Std.
Number	(in)	Each (lbs)	Carton
AL-MHM400	4	0.93	1



Aluminum Part D Coupler X Female (NPSM Threads)

Part	Size	Weight	Std.
Number	(in)	Each (lbs)	Carton
AL-MHD400	4	2.16	1



Aluminum Part A Male Adapter X Female (NPSM Threads)

Part	Size	Weight	Std.
Number	(in)	Each (lbs)	Carton
AL-MHA400	4	1.58	1

Because we continually examine ways to improve our products, we reserve the right to alter specifications or discontinue products without prior notice.

59

Tigerflex™ Accessories Compatability Chart

G = Suggested -- = Not Suggested

Series		В	anding Co	ils	Banding Sleeves		Cla	Cuff		
2001-200	Sorios									
2001-300			1		}					
2001-400				-	<u> </u>		-		-	
2001 other sizes		-		-			-		-	
2020-300				-	 		-		-	
2020-400		-	+	 			-			
2020 other sizes G					-	-				
AMPH400			+	-		-				
AMPH other sizes			-	-			-		-	
BARK400 G G G BARK500 G G G G BW800 G G G G			1							
BARK500 G G G BW500 G G G G			 	-	-				-	
BW500										
BW800			-							
BW other sizes			-	-	-	-	-		-	
CF200			-	-	-		-			
CF300			-	 	-	-	-		-	
CF400										
CF600 G				-	-	-	-			
CF other sizes								-		
F600										
F800								-		
F other sizes										
FT all sizes		G						G		
G600										
G800 G G G G G G G								-		
G other sizes										
GC-C400 G G G GC-C500 G GC-C600 G G GC-C600 G G G G GC-C600 G G G G G-C-C600 G G G G-C-C600 G		G						G		
GC-C500 G G G G GC-C600 G G G G GC-C600 G GC-C600 G G G G G G G GC-C600 G G G G G G G G G G G GC-C600 G G G G G G G G G G G G G GC-C600 G G G G G G G G G G G G G G G G G G										
GC-C600 G	GC-C400	G						G		
GT/GTG/GTFE150 G G G GT/GTG/GTFE200 G G G G GT/GTG/GTFE300 G G G G GT/GTG/GTFE400 G G G G GT/GTG/GTFE other sizes G G G G GT/GTG/GTFE other sizes G G G H800 G G G H other sizes G G J800 G G G J other sizes G G K600 G G G K other sizes G G K other sizes G G K other sizes G G K/LK/LKC300 G G G	GC-C500	G						G		
GT/GTG/GTFE200 G	GC-C600	G						G		
GT/GTG/GTFE300 G G G	GT/GTG/GTFE150	G						G		G
GT/GTG/GTFE400 G	GT/GTG/GTFE200		G				G	G		
GT/GTG/GTFE other sizes G G H600 G G H800 G G G	GT/GTG/GTFE300		G				G	G		
H600 <	GT/GTG/GTFE400	G					G	G		
H800 G G G	GT/GTG/GTFE other sizes	G						G		
H other sizes	H600							G		
J600 <	H800	G						G		
J800 G <t< td=""><td>H other sizes</td><td></td><td></td><td></td><td></td><td></td><td></td><td></td><td></td><td></td></t<>	H other sizes									
J other sizes	J600							G		
K600 <	J800	G						G		
K800 G G K other sizes LK/LKC300 G G G LK/LKC400 G G	J other sizes									
K other sizes	K600							G		
LK/LKC300 G G G LK/LKC400 G G	K800	G						G		
LK/LKC400 G G	K other sizes									
	LK/LKC300	G					G	G		
LK/LKC other sizes G G	LK/LKC400	G						G		
	LK/LKC other sizes	G						G		

NOTE: Banding coils and sleeves must be used in conjunction with a suitable hose clamp.

Refer to individual accessory pages in our Kuriyama-Couplings™ Catalog for detailed information on size availability.

CAUTION NOTE: This chart is provided only as a guideline for selection of hose accessories. Actual results will vary due to manufacturing tolerances.

Tigerflex™ Accessories Compatability Chart

G = Suggested -- = Not Suggested

		Ва	anding Co	ils	Baı	nding Slee	ves	Cla	ımps	Cuff
	Series	BCCF	BCWF	BCRT	SLV-VLT	SLV-DRP	SLV-VAP	SDBC	SDBC-R	A2150L1
L	MH150							G		G
L	MH200		G					G		
L	MH other sizes									
L	MILK									
L	MILK-LT									
L	MULCH400							G		
	MULCH500	G						G		
	MULCH600	G						G		
	ORV all sizes									
	OV all sizes									
	PF300	G						G		
Ī	PF400	G			G	G		G		
Ī	PF other sizes	G						G		
Ī	S300							G		
Ī	S400							G		
ı	S other sizes									
r	SH300		G					G		
r	SH400	G			G	G		G		
h	SH other sizes	G						G		
h	TG/TY/TRED/TBLU all sizes									
h	TR1-200			G					G	
ı	TR1-300			G					G	
ŀ	TR1-400			G					G	
ŀ	TR1 other sizes								G	
ŀ	TSD all sizes									
h	UBK200		G					G		
H	UBK300		G					G		
H	UBK400	G						G		
H	UBK other sizes	G						G		
H	UF1-200		G					G		
ŀ	UF1-300	G						G		
ŀ	UF1-400	G						G		
ŀ	UF1 other sizes	G						G		
ŀ	UF2-200		G					G		
┢	UF2-300	G				G		G		
H	UF2-400	G			G	G		G		
H		G						G		
-	UF2 other sizes UFC200		 G					G		
H			-							
	UFC300	 G	G					G		
-	UFC400	G						G		
H	UV1/UVF150	G						G		
H	UV1/UVF200		G				G	G		
ŀ	UV1/UVF300		G				G	G		
-	UV1/UVF400	G					G	G		
F	UV2-200	G					G	G		
L	UV2-400	G	G	Х	Х	Х	G	G	X	Х

NOTE: Banding coils and sleeves must be used in conjunction with a suitable hose clamp.

Refer to the individual accessory pages in our Kuriyama-Couplings™ Catalog for detailed information on size availability.

CAUTION NOTE: This chart is provided only as a guideline for selection of hose accessories. Actual results will vary due to manufacturing tolerances.

Tigerflex™ Accessories Compatability Chart

G = Suggested -- = Not Suggested

	Ba	anding Co	ils	Banding Sleeves			Cla	Cuff	
Series	BCCF	BCWF	BCRT	SLV-VLT	SLV-DRP	SLV-VAP	SDBC	SDBC-R	A2150L1
UV1/UVF/UVE other sizes	G						G		
UV2-300	G						G		
UV2 other sizes	G						G		
UV3-300	G	G				G	G		
UV3-400	G						G		
UV3 other sizes	G						G		
UVPE all sizes							G		
VOLT200	G					G	G		
VOLT300	G	G				G	G		
VOLT400									
	G			G	G		G		
VOLT other sizes	G						G		
VLT-SD300	G				G		G		
VLT-SD400	G			G	G		G		
VLT-SD other sizes	G						G		
W200		G					G		
W300		G					G		
W400	G			G	G		G		
W other sizes	G						G		
WBS200		G					G		
WBS300		G					G		
WBS400	G						G		
WBS other sizes	G						G		
WE200		G					G		
WE300		G			G		G		
WE400	G						G		
WE other sizes	G						G		
WG200		G					G		
WG300		G					G		
WG400	G			G	G		G		
WG other sizes	G						G		
WH200		G					G		
WOR150	G						G		
WOR200		G				G	G		
WOR300	G	G			G		G		
WOR400	G			G	G		G		
WST/WSTF300	G	G			G		G		
WST/WSTF400	G	G		G	G		G		
WST/WSTF other sizes	G						G		
WT200		G					G		
WT300	G	G					G		
WT400	G			G	G		G		
WT other sizes	G						G		

NOTE: Banding coils and sleeves must be used in conjunction with a suitable hose clamp.

Refer to the individual accessory pages in our Kuriyama-CouplingsTM Catalog for detailed information on size availability.

CAUTION NOTE: This chart is provided only as a guideline for selection of hose accessories. Actual results will vary due to manufacturing tolerances.

Quality Assurance

ISO 9001 Registration

Tigerflex™ hoses are manufactured with ISO 9001 registered quality management systems.

The ISO 9001 family of standards represents an international consensus on good manufacturing practices with the aim of ensuring that the organization consistently delivers the product or services that meet the customer's quality requirements.

ISO 9001 is a quality assurance model against which a plant's quality system can be independently audited.

Compliance Footnotes for Tigerflex™ Catalog Products

- (01) 3A Material approved by 3-A Sanitary Standards, Inc. for multi-use plastic materials, number: 20-25, as product contact surfaces in equipment for production, processing and handling of milk and milk products.
- (02) BSE/TSE The majority of the raw materials used in our formulations are not manufactured or derived from materials of animal origin. Nor do our products come into contact with materials of animal origin during processing. Our suppliers of raw materials have assured us their compounds exceed the relevant European Guidance on minimizing the Risk of Transmitting Animal Spongiform Encephalophy Agents Via Human and Veterinary Medical Products.
- (03) FDA Material conforms to CFR title 21, parts 170-199.
- (04) FDA Material conforms to CFR title 21, parts 177.1680 and 177.2600.
- (05) FDA Material conforms to CFR title 21, parts 177.2600 and 175.105.
- (06) FDA Material conforms to CFR title 21, parts 177.2800 (5)(i), 21 CFR 170.39.
- (07) MSHA Hose approved by the United States Department of Labor's Mine Safety and Health Administration as having met Part 18, Title 30 CFR, and the Interim Fire Criteria for Acceptance of Products Taken into Underground Mines as water transfer hose.
- (08) MSHA Hose approved by the United States Department of Labor's Mine Safety and Health Administration as having met the Interim Fire Criteria Acceptance of Products Taken Into Underground Mines as a hydraulic hose/hose bundle protection sleeve. Not intended for protection of electrical cables, and not intended for the repair or conveying of damaged hydraulic hoses.
- (09) NSF Hose liner certified under NSF/ANSI/CAn 61 for use in potable water applications.
 a) http://info.nsf.org/Certified/PwsComponents/Listings.asp?Company=C0208288&Standard=061
 b) Material code PF2000
- (10) Phthalate Free Manufactured from all phthalate free materials.
- (11) RoHS The product complies with the requirements of the EU directive 2002/95/EC which is on the restriction of the use of certain hazardous substances in electrical and electronic equipment.
- (12) USDA Hose complies with applicable USDA requirements for use in federally inspected meat and poultry plants.

Flexibility

The terms Flexibility and Minimum Bend Radius are often used interchangeably. However, while closely related, their meanings are different.

Minimum Bend Radius is generally defined as the smallest radius to which a hose can be bent without damage. TigerflexTM defines damage as a 5% reduction of the hose OD at the bend point (before kinking/collapse). Other manufacturers may define damage as complete hose kinking/collapse.

Flexibility is defined as the amount of force required in order to bend the hose to a specified radius without kinking. In order to provide a better understanding of the flexibility of Tigerflex[™] hoses we've performed extensive force-to-bend testing. This data provides a clearer picture of the actual flexibility of our hoses in order to assist in your hose selection process.

	Food Grade						
	Ford	Force to Bend (lbs/F) *					
Series	2" ID x 3 ft	3" ID x 5 ft	4" ID x 7 ft				
GTF/GTFE	0.3	0.8	3.5				
UVF	2.5	3.6	5.5				
WT	4.5	6.5	16.0				
WE	5.5	8.8	21.4				
2001	5.6	9.0	21.0				
PF	-	13.0	19.0				
WBS	5.5	13.1	22.0				
WSTF	-	14.0	22.0				
VOLT	7.8	15.0	22.0				
MILK-LT	10.0	15.0	-				
MILK	11.0	17.0	-				
FT	13.0	24.0	41.0				
2020	-	31.0	41.0				
VLT-SD	-	33.0	42.4				

Material Handling							
	Ford	e to Bend (lbs/	F) *				
Series	2" ID x 3 ft	3" ID x 5 ft	4" ID x 7 ft				
UV2	3.4	5.5	7.0				
BARK	-	-	7.6				
MULCH-LT	-	-	8.0				
TR1	3.4	5.0	8.0				
GC-C	-	-	9.0				
UBK	6	8	11.5				
UV3	-	7.0	13.0				
UFC	4.8	8.0	12.2				
UF1	4.8	8.0	12.2				
UVPE	5.5	7.5	-				
AMPH	5.5	10.0	15.5				
UF2	5.5	10.1	17.2				
MULCH	-	-	18.2				
THT	-	10.8	18.9				

Ducting								
	Ford	e to Bend (lbs/	F) *					
Series	2" ID x 3 ft	3" ID x 5 ft	4" ID x 7 ft					
CG/CG-SL	0.5	1.2	2.1					
GT/GTG	0.5	1.5	2.8					
LK/LKC	-	- 1.8						
UV1/UVE	3.0	3.7	5.5					

	Liquid Suction							
		Force to Bend (Lbs./F) *						
Series	2" ID x 3 ft.	3" ID x 5 ft.	4" ID x 7 ft.					
WH/SH	2.8	2.5	3.5					
МН	2.8	-	-					
WOR	2.8	5.3	10.0					
W	4.0	9.5	7.3					
WG	4.5	10.0	15.0					
BW	7.8	12.3	19.5					
ORV	10.0	12.0	-					
TG/TY	12.0	11.2	22.0					
TRED/TBLU	12.0	11.2	22.0					
WST	-	14.0	21.0					
CF	14.5	14.0	28.5					
TSD	14.8	18.8	-					
H/J/K	12.1	24.0	34.0					
OV	19.0	29.0	-					
S	24.6	29.0	35.5					
F/G	26.0	31.0	47.0					

A lower force-to-bend value indicates a more flexible hose.

These recommendations are based on our laboratory test reports which are, to the best of our knowledge, complete and accurate. However, actual hose force-to-bend requirements can vary due to many factors such as hose age and manufacturing tolerances. Therefore, no guarantee is expressed or implied by our publication of this chart. If doubt exists, we advise that a sample of the hose in question be obtained and tested under actual conditions. These values are provided for reference only and are subject to change.

^{*}Values listed indicated pounds of force required to bend a straight length of hose to 180° at 68°F.

Care and Maintenance

Hoses have a limited service life and users must be alert to signs of impending failure. Users of industrial hose should have safety and inspection procedures in place. Hose users should be trained how to properly inspect a hose for signs of impending failure. Hose should be routinely inspected for signs of damage.

Length of hose service life is affected by several factors including the type of material conveyed, pressure, vacuum, number and degree of bends, amount of flexing and exposure to environmental elements. Since we have no control over the way in which the hose is used, we do not warrant our hose for any particular service life.

Hoses and fittings should be routinely inspected for signs of damage, such as:

- Cuts, cracks, severe abrasions or holes in the hose tube, helical support or grounding wire
- Ovaling, kinking, bulging or any other deformation of the hose's normal shape
- Hardening or soft spots
- Flaking or chipping
- Misalignment or weakening of the coupling retention
- Fitting or clamp damage such as loose clamps, missing pins, worn threads excessive corrosion

If any of these signs of damage are observed, contact your hose supplier for replacement or repair.

Recommended Practices

Hoses should only be used to convey materials compatible with hose construction. Refer to the Chemical Resistance and Application Guides in this catalog.

Hoses should not be used at levels that exceed their working pressure or vacuum ratings, and should not be subjected to severe pressure spikes or abrupt drops in pressure.

Hoses can sustain damage at high temperatures. Care should be exercised to not exceed the temperature limits of the hose. Hose should not be installed near sources of high heat.

Do not subject hose to abuse during service. Hose should not be thrown, dropped or subjected to severe impacts. Machinery should not be moved by pulling on the hose. Protect the hose from sharp edges and corners by using appropriate hose covers or sleeves. If hose is used in a suspended position it should be supported in multiple points with use of proper hose slings in order to evenly distribute the hose weight.

Hose should not be used in applications where hose failure would result in contents exposure to open flame or other ignition sources.

When not in service hoses should be drained and stored properly.

Kuriyama of America, Inc.

65

Storage and Handling













The following storage conditions and handling procedures can enhance and substantially extend the ultimate life of Tigerflex™ hose.

Upon receipt of Tigerflex™ product, skids should be broken down and product inspected for shipping damage. Skids are configured for shipping purposes only.

Hose should be stored indoors out of direct sunlight. Hose should be stored a minimum of ten feet from fluorescent light fixtures.

Hose should always be stored flat on smooth surfaces. Hose should not be stored on its side as this can cause the section of the hose resting on the ground to become deformed, or "egg shaped".

Hose coils should not be stacked more than six coils high. Larger diameter hoses, 4" and above, should be stacked fewer than six coils high. Please refer to the following chart for recommended maximum stacking height requirements by hose size:

Hose Size (ID)	3/4"	1"	1-1/4"	1-1/2"	2"	2-1/2"	3"	4"	5"	6"	8"+
Max Coil Stack Height	6	6	6	6	6	6	6	5	3	2	1

Exceeding these coil stacking requirements may cause the compression load factor on the bottom coil to exceed the hose's load limitations, causing the bottom coil to flatten out.

Hose should be pulled from inventory on a first-in, first-out (FIFO) basis.

During storage, hose should be kept in its original wrapping when possible, and kept free of dust and dirt.

Hose should not be exposed to water, oils, solvents, or corrosive liquids and fumes during storage. Hose should be protected from rodents and insects.

Rubber hoses should not be stored near electrical equipment. The motor in the equipment can generate ozone, which can attack and damage rubber hose.

Hose should not be subjected to extreme temperatures. Ideal hose storage temperature is between 50°F and 70°F, and ideally should not exceed 100°F. Be aware, when the air temperature is over 90°F outdoor ground surfaces such as asphalt, concrete and gravel can be in excess of 150°F. Such extreme heat conditions could reduce service life of thermoplastic products. Do not store hoses near heat sources such as heat vents, heaters or radiators. Hoses should not be exposed to dampness or high humidity during storage.

Hose should not be kinked or run over by any equipment. Do not drag the hose during storage & shipping. In the handling of larger ID hose, dollies should be used in transporting whenever possible. Slings or handling rigs, properly placed in multiple locations throughout the hose, should be used to support heavier hose. Hanging and supporting coils using forklift forks without protection may damages hose.

The Effect of Temperature on Working Pressure & Vacuum Ratings

As a general rule, the working pressure and vacuum ratings for plastic reinforced hoses are based on room temperature conditions. The maximum allowable working pressure or vacuum/suction for a hose decreases as the temperature increases and the material becomes softer and more elastic. Excessive bending of a hose while in service can also

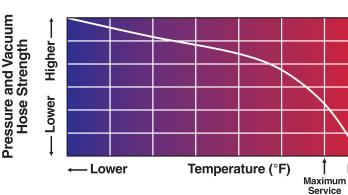
affect the allowable service application working pressure and vacuum.

Working pressure and vacuum ratings can be affected significantly by the type of fitting used, the method of attachment, and the temperature to which the hose assembly is exposed in service. The graph below demonstrates the overall trend.

Higher —→

Temperature

Pressure and vacuum hose strength decreases as temperature increases



Working Pressure Ratings

Working pressure and vacuum ratings are given in this catalog at 68°F and 104°F. Between 104°F and the maximum service temperature, it must be noted that a rapid decline in the pressure or vacuum rating of the hose may occur, and all factors relating to the hose. fittings and service conditions must be taken into consideration.

No warranty is expressed or implied, as

applications and methods of fitting installation may vary widely. Before placing a hose in service, the user must determine the suitability of the product under the correct working conditions, and assumes all risk and liability in connection therewith.

Chemical Resistance Guides

Many new materials have been developed to handle the wide range of modern chemicals being used in industry today. Many of these materials are now being used in the construction of Tigerflex[™] hose.

The Chemical Resistance Guides which appears on the following pages have been prepared to assist the user in the selection of the correct hose for the application.

These recommendations are based on laboratory and test reports which are, to the best of our

knowledge, complete and accurate. However, the degree of chemical resistance of any given material depends upon many variables, including such factors as length of exposure, temperature, pressure, fluid velocity, and chemical concentration.

Therefore, no guarantee is expressed or implied by our publication of these Chemical Resistance Guides. If an element of doubt exists, we advise that a sample of the specific hose selected be obtained and tested under actual conditions.

Furthermore, listings in these Chemical Resistance Guides do not imply conformance to any U. S. Department of Agriculture (USDA), Food and Drug Administration (FDA) or any other federal, provincial or state laws which may be applicable when handling food products. For information on the conformance of any specific hose product with FDA, USDA, or 3-A Sanitary Standards, please refer to the notes accompanying the information and specifications for each hose featured in this catalog.

Warning

The Chemical Resistance Guides shown on the following pages are intended for general guidance only. The information contained therein is based upon tests we believe to be reliable, but the accuracy or completeness thereof is not guaranteed. No warranty is expressed or implied, as specific application

parameters, such as temperature, pressure and chemical concentrations vary widely. Furthermore, use of these hoses for handling multiple chemical products, either singly or as a mixture, may introduce uncontrollable factors relating to chemical resistance.

Before using any hose, the user is

responsible for determining the suitability of the hose for the intended application. Therefore, the user assumes all risk and responsibility for determining the suitability of any hose for handling any chemical or chemicals.

Key: E — Excellent

G - Good

L - Limited

U - Unsatisfactory

Material Handled		= Excellent G = Good					
Acetaldehyde		and Temperatures					
Acetaldehyde 40 Pct.	Material Handled	P					
Acetale Solvents-Furie		68°F	104°F	68°F	104°F		
Acetale Solvents-Crude		U	U		U		
Acetale Solvents-Pure							
Acetic Acid 10-20 Pct.							
Acetic Acid 30-30 Pct							
Acetic Acid 30 -60 Pct.							
Acetic Acid Vapors			_	_	_		
Acetic Anhydride		L		-	Ü		
Acetion							
Acetylene		_					
Acrylonitrile		_		_			
Adipic Acid Alcohol (See Type) Alcohol (See Type) Alcohol (See Type) U U U U U U U U U U U U U U U U U U				E	Е		
Alcohol (See Type)							
Allyl Chloride		_		_	_		
Aluminum Acetate	Allyl Alcohol 96 Pct.						
Aluminum Acetate							
Aluminum Chloride				E			
Aluminum Hydroxide			Е	L	L		
Aluminum Nitrate							
Aluminum Oxalate							
Aluminum Oxychloride			-				
Ammonia - Aqueous		E	Е	_	_		
Ammonia - Dry Gas L U L U Ammonia-Liquid U U U L U Ammonia Liquid U U U L U Ammonium Bicarbonate — — — — — Ammonium Carbonate E E E E E E Ammonium Carbonate E E E E E Ammonium Carbonate L U U L U U L U U L U U L U U L U U L U U L U U L U U L U							
Ammonia-Liquid U U L U Ammonium Bicarbonate — — — — Ammonium Bicarbonate E Ammonium Chloride — <td< td=""><td></td><td>_</td><td></td><td>_</td><td></td></td<>		_		_			
Ammoniated Latex E L —							
Ammonium Carbonate E E E E Ammonium Chloride E E G L Ammonium Fluoride 25 Pct. U U U L U Ammonium Hydrosulphide —		E		_	_		
Ammonium Chloride E E G L Ammonium Fluoride 25 Pct. U U L U Ammonium Hydrosulphide — — — — Ammonium Hydrosulde 28 Pct. G G L U Ammonium Metaphosphate E E E G G Ammonium Prosulfate E E E G G Ammonium Phosphate E E E G G Ammonium Phosphate-Neutral E E E E E E E E E E E Ammonium Phosphate-Neutral E		_	_	_	_		
Ammonium Fluoride 25 Pct. U U L U Ammonium Hydroxulphide — — — — Ammonium Hydroxide 28 Pct. G G L U Ammonium Metaphosphate E E E G G Ammonium Porsphate E E E G G Ammonium Phosphate E E E G G Ammonium Phosphate E E E E E Ammonium Sulfate E E E E E E Ammonium Sulfate E E E E E E E E E E E Ammonium Sulfate E E E E E E E E E E E E <td></td> <td></td> <td></td> <td></td> <td></td>							
Ammonium Hydrosulphide —							
Ammonium Metaphosphate E E G G Ammonium Nitrate E E E G G Ammonium Prosphate E E E G G Ammonium Phosphate-Neutral E Ammonium Sulfate E E E E E E E E E E E E E Ammonium Sulfate E E E E E E E E E E E E E E E Ammonium Sulfate E Ammonium Sulfate Indi	Ammonium Hydrosulphide	_	_	_	_		
Ammonium Nitrate E E G G Ammonium Persulifate E E G G Ammonium Phosphate — — — — (Ammoniacal) — — — — Ammonium Phosphate-Neutral E E E E E E Ammonium Sulfate E E E E E Ammonium Sulfate E E E E E E Ammonium Sulfate E E E E E E Ammonium Sulfate E E E E E E E Ammonium Sulfate E E E E E E E Ammonium Sulfate E E E E E E Ammonium Sulfate E E E E E E E E E E E E E Ammonium Sulfate U U U U U U U							
Ammonium Persulfate E E G G Ammonium Phosphate — — — — — Ammonium Phosphate-Neutral E E E G G Ammonium Sulfate E E E E E E A G G Ammonium Thiocyanate E E E E E A G A M July U U U U U U							
(Ammoniacal) — <t< td=""><td></td><td></td><td></td><td></td><td></td></t<>							
Ammonium Phosphate-Neutral E E G G Ammonium Sulfate E A G G Ammonium Sulfate E E E E G G G Ammonium Sulfate U							
Ammonium Sulfate E E E E E Ammonium Sulfide E E E E E E Ammonium Thiocyanate E E E G G G Amyl Accetate U Antinino D U U U U U U U U U U U <t< td=""><td></td><td></td><td></td><td>_</td><td>_</td></t<>				_	_		
Ammonium Sulfide E E E E Amonium Thiocyanate E E G G G Amyl Acetate U A A A E E E E E E E E E E E E E E E E E E </td <td></td> <td></td> <td></td> <td></td> <td></td>							
Amyl Acetate U U U U U U Amyl Alcohol L U Aniline E E E E E E —		Е	E	Е	Е		
Amyl Alcohol L U U U Amyl Chloride U U U — — Aniline Chlorohydrate U Antimon pricholoride E <td></td> <td></td> <td></td> <td></td> <td></td>							
Amyl Chloride U U — — Aniline L U Antimal Dils E E E E E E E E E E E E E — <td< td=""><td></td><td></td><td></td><td></td><td></td></td<>							
Aniline				-			
Aniline Hydrochloride U U U U U U U U U U U U U U Anhille Sulphate —	Aniline	L	U		_		
Aniline Sulphate							
Animal Oils		l <u> </u>					
Anthraqunonesulfonic Acid E E U U Antimony Prentaculcride — — — — Antimony Prentaculcride E E E E E Antimony Prentaculcride E E E E E E A —	Animal Oils			_	_		
Antimony Pentaculcride							
Antimony Trichloride E E E E Apple (Sauce or Juice) E E E — — Aqua Regia L U U — — — Aromatic Hydrocarbons U U U — <		E	E	U			
Apple (Sauce or Juice) E E — — Aqua Regia L U U U — — Aromatic Hydrocarbons U U U — — — Arsenic Acid 80 Pct. E E G U E E E E ASTM Fuel #1 0il L U E E E E E ASTM Fuel #2 0il L U E E E E E ASTM Fuel #3 0il L U U G L L E		E	E	E			
Aromatic Hydrocarbons	Apple (Sauce or Juice)	E	Е	_	_		
Arsenic Acid 80 Pct. E G U U Arylsulfonic Acid L U U U U U U U U U U E E E ASTM Fuel #1 0il G L E E E E ASTM Fuel #1 0il L U U E E E E ASTM Fuel A G L L E E E ASTM Fuel B U U U G L ASTM Fuel C U U U G L ASTM Fuel C U U U G L Basipy Food E				U			
Arylsulfonic Acid L U U U U Asphalt U U E E E E ASTM Fuel #1 0il G L E E E ASTM Fuel #3 0il L U E E E ASTM Fuel A G L E E E ASTM Fuel B U U U G L ASTM Fuel C U U U G L Bashy Food E E E E E E E Barium Carbonate E E E E E E Bashy Food E				- 11			
ASTM Fuel #1 0il							
ASTM Fuel #3 0il							
ASTM Fuel A							
ASTM Fuel B U U G L ASTM Fuel C U U U G L Baby Food E E E — — Barium Carbonate E E E E Barium Chloride E E E E Barium Hydroxide E E G L Barium Sulfate E E E E							
Baby Food E E — — Barium Carbonate E E E E Barium Chloride E E E E Barium Hydroxide E E E G L Barium Sulfate E E E E E	ASTM Fuel B	U	U	G	L		
Barium Carbonate E E E E Barium Chloride E E E E Barium Hydroxide E E G L Barium Sulfate E E E E					L		
Barium Chloride E E E E Barium Hydroxide E E G L Barium Sulfate E E E E					F		
Barium Hydroxide E E G L Barium Sulfate E E E E							
	Barium Hydroxide	Е	E	G	L		
Darium Suillue E E E E E							
	Danum Sumae	<u>_</u>		E	E		

	Hose Materials of Construction and Temperatures			
Material Handled	Pi	vc		oplastic ethane
	68°F	104°F	68°F	104°F
Barley Beer	E E	U E	_	
Beet-Sugar Liquor	E	Ē	_	_
Benzaldehyde Benzene	U U	U U	U L	U U
Benzene-Sulfonic Acid 10 Pct.	Ē	Ē	Ū	Ü
Benzoic Acid Benzol	G U	L U	U	U U
Benzyl Alcohol	_	_	_	_
Berries Bismuth Carbonate	E E	E E	<u>—</u> Е	— E
Black Liquor (Paper industry)	E	E	_	_
Bleach-12.5 Pct. Active CL Borax	G E	L G	L E	U E
Bordeaux Mixture	E	E	_	
Boric Acid	E E	E E	U	Ü
Boron Trifluoride Brine	E	E	E G	E U
Bromic Acid	E	L U	U	U
Bromine-Liquid Bromine-Water	U U	U	U U	U U
Brussel Sprouts	E	E	_	_
Butadiene Butane	L E	U E	— E	— E
Butanediol Primary	_	_	_	_
Butanol-Primary Butanol-Secondary	U U	U U	L L	U U
Butter	G	Ĺ	_	_
Butyl Acetate Butyl Alcohol	U E	U L	L L	U U
Butyl Cellosolve	Ū	Ū	_	_
Butyl Phenol Butylene	L E	U G	— Е	E
Butynedial (Erythritol)	Ū	Ü	Ū	Ū
Butyraldehyde Butyric Acid 20 Pct.		U	_ L	U
Calcium Bisulfite	Е	E	Е	E
Calcium Carbonate Calcium Chlorate	E E	E E	E G	E L
Calcium Chloride	Ē	Ē	L	Ü
Calcium Hydroxide Calcium Hypochlorite	E E	E E	G U	L U
Calcium Nitrate	E	E	E	E
Calcium Phosphate Calcium Sulfate	 E	— E	<u>—</u> Е	 E
Camphor Oil	_	_	_	_
Cane Sugar Liquors Carbon Bisulfide	E U	E U	_	_
Carbon Dioxide (Aqueous Solution)	E E	E	E E	E
Carbon Dioxide Gas (Wet)	E U	E	Е	E
Carbon Disulphide Carbon Monoxide	E	U E	E	E
Carbon Tetrachloride	U E	U E	L U	U U
Carbonic Acid Carrots	E	E	-	-
Casein Castor Oil	E E	G E	E E	E E
Catsup	E	G	_	
Caustic Potash Caustic Soda	E L	E L	L L	U U
Cellosolve	L	U	G	L
Cheese Cherries	E E	G E	_	_
Chloracetic Acid	Е	U	U	U
Chloral Hydrate	E E	E E	G U	L U
Chloric Acid 20 Pct. Chlorinated Hydrocarbons	U	Ū	_	_
Chlorine Gas (Dry)	E	E U	U U	U U
Chlorine Gas (Moist) Chlorine Water 2 Pct.	L L	U	U L	U
Chlorine Water Saturated				
Chlorobenzene Chloroform	U U	U U	U U	U U
Chlorsulfonic Acid	Ĺ	U	Ü	Ü
Chocolate Chrome Alum	G E	L E	— E	 E

Because we continually examine ways to improve our products, we reserve the right to alter specifications or discontinue products without prior notice.

Key: E - Excellent

G-Good

L — Limited

U - Unsatisfactory

Key: E -			G – (
		Materials of and Temp		
Material Handled	P	vc		oplastic ethane
	68°F	104°F	68°F	104°F
Chromic Acid 10 Pct.	G	Ŀ	U	U
Chromic Acid 25 Pct. Chromic Acid 30 Pct.	G L	L U	U U	U U
Chromic Acid 40 Pct.	Ĺ	Ü	Ü	Ü
Chromic Acid 50 Pct.	L	U	U	U
Chromic Acid Plating Solution Cider		_	U	U
Citric Acid	Е	Е	U	U
Coal Tar	U	U	U	U
Coconut Oil Cola Drinks	L E	U E	E —	E —
Copper Chloride	Е	G	Е	Е
Copper Cyanide	E E	E E	_	— Е
Copper Fluoride 2 Pct. Copper Nitrate	E	G	E E	E
Copper Sulfate	Е	G	E	Е
Core Oils Corn Oils	E E	E G	E	E
Cottonseed Oil	G	L L	 E	E
Creosote	Ü	U	_	_
Cresol Cresylic Acid 50 Pct.	U U	U U	L U	U U
Crude Oil-Sour	E E	E	E	E
Crude Oil-Sweet	E	E	Е	E
Cyclohexane Cyclohexanol	L U	U U	L L	— U
Cyclohexanone	Ü	U	U	Ü
Demineralized Water	E	Ē	G	U
Detergents, Synthetic Developers, Photographic	E E	G E		
Dextrin	E	E	E	Е
Dextrose	E	G	E	Е
Di-acetone Alcohol Di-isodecyl Phthalate	U U	U		
Diazo Salts	Ĕ	Ĕ	_	_
Dibutyl Phthalate	U	U	- - - - - -	_
Dichlorobenzene Diesel Oils	U L	U U	_	_
Diethyl Ether	–	–	_	_
Diethyl Ether	L	Ü	_	_
Diethylene Glycol Diglycolic Acid	E E	E G		_
Dimethylamine	U	U	U	U
Dioctyl Phthalate Diotylphthalate	U U	U U	— G	L
Disodium Phosphate	E	E	E	Ē
Distilled Water	E	E	G	U
Eggs (yolks or white) Emulsifiers	E E	E E	_	_
Emulsions, Photographic	Ē	Ē	_	_
Ethers	U	U	G	L
Ethyl Acetate Ethyl Acrylate	U U	U U	L —	U —
Ethyl Alcohol	G	L	_	_
Ethyl Alcohol 0-50 Pct.	G	L	G	L
Ethyl Alcohol 50-98 Pct. Ethyl Butyrate	L —	U —	L —	U —
Ethyl Chloride	U	U	U	U
Ethyl Ether	U	U	G	L
Ethyl Formate Ethylene Bromide	E	U	U	U
Ethylene Dichloride	U	U	U	U
Ethylene Glycol Ethylene Oxide	E U	E U	G U	L U
Fatty Acids	E	G	G	L
Ferric Chloride	E	E	G	L
Ferric Nitrate Ferric Sulfate	E E	E E	E E	E E
Ferrous Ammonium Citrate	_	_	_	_
Ferrous Chloride	E	E	E	E
Ferrous Sulfate Figs	E E	E E	E	E
Fish Solubles	E	E	E	G
Fixing Solution Photographic	E	G	_	-
Flour Fluorine Gas-Dry	E U	U U	 U	U
	<u> </u>			

		Materials o and Temp	of Construction of Constructio	ction
Material Handled	P	vc		oplastic ethane
	68°F	104°F	68°F	104°F
Fluorine Gas-Wet	U	U	U	U
Fluoroboric Acid	E	E	E	E
Fluorosilicic Acid Fluorosilicic Acid 40 Pct.	E	E	U	U
Fluorosilicic Acid Concentrate		_	_	
Food Products, such as Milk, Buttermilk,				
Molasses, Salad Oils, Fruit	E	Е	_	_
Foric Acid	E	L	U	U
Formaldehyde 40 Pct. Aqueous	U	U		
Formic Acid 10 Pct. Formic Acid 100 Pct.	E U	G U	U U	U U
Formic Acid 25 Pct.	E	G	_	_
Formic Acid 3 Pct.	E	G	U	U
Formic Acid 50 Pct.	L	U	U	U
Freon-12	E	G	E	E
Fructose	E	E	E	E
Fruit Pulps and Juices Fuel Oil	E G	E L	E E	E E
Furfural	U	U	U	U
Furfuryl Alcohol	Ē	Ĺ	_	_
Gallic Acid	Е	Е	_	_
Gas-Coke Oven	G	G	G	G
Gas-Manufactured	U	U	_	_
Gas-Natural (Dry) Gas-Natural (Wet)	E E	E E	E E	E E
Gasoline	Ū	U	_	-
Gasoline – Refined	L	Ü	Е	G
Gasoline – Sour	L	U	Е	G
Gelatine	E	E	E	E
Gin	E E	G E	_	
Ginger Ale Glucose	E	E	E	E
Glycerine (Glycerol)	Ē	Ē	Ē	Ē
Glycol	E	Е	G	G
Glycolic Acid 30 Pct.	E	Е	U	U
Grade Sugar	_	_	_	_
Grape Juice Grapefruit Juice	E E	E E	_	_
Grease	Ē	Ĺ	_	
Green Liquor (Paper industry)	Ē	Ē	_	_
Heptachlor	E	L		-
Heptane	L	U	E	
Hexadecanol	_ L	 U	_	_
Hexane Hexanol, Tertiary	L	U	G	
Honey	Ē	E	_	_
Hydrochloric Acid 10 Pct.	E	Ē	U	U
Hydrochloric Acid 48 Pct.	Е	L	U	U
Hydrocyanic Acid 10 Pct.	_			
Hydrofluoric Acid 10 Pct. Hydrofluoric Acid 4 Pct.	G G	L G	U U	U U
Hydrofluoric Acid 48 Pct.	G	U U	U	U
Hydrofluoric Acid 60 Pct.	G	Ü	Ü	Ü
Hydrofluoroboric Acid	E	Ĕ	_	_
Hydrofluorosilic Acid	G	L	U	U
Hydrogen Bramida (Dru)	E	G	E	E
Hydrogen Bromide (Dry) Hydrogen Chloride (Dry) (Liquid)			— E	E E
Hydrogen Cyanide	E	E	Ü	Ü
Hydrogen Peroxide 3 –12 Pct.	Ē	G	_	-
Hydrogen Peroxide 30 Pct.	E	G	G	L
Hydrogen Peroxide 50 Pct.	E	L	L	U
Hydrogen Peroxide 90 Pct.	U	U	U	U
Hydrogen Phosphide Hydrogen Sulfide – Aqueous Solution	E E	L E		
Hydrogen Sulfide – Dry	E	E	_	_
Hydrombromic Acid 20 Pct.	Е	G	U	U
Hydroquinone	Е	Е	E	E
Hydroxylamine Sulfate	E	E	_	
Hypochlorous Acid	E	E	L	U —
Inks lodine (In Alcohol)	U	 U	U U	U U
iouino (iii Alconoi)	G	L	_	_
Iso-octane				
Iso-octane Isopropyl Acetate	U	U	_	_
			_	_ _

Because we continually examine ways to improve our products, we reserve the right to alter specifications or discontinue products without prior notice.

KTFCA0519

Key: E — Excellent

G — Good

L — Limited

U - Unsatisfactory

rtey. E -				3000		
	Hose Materials of Construction and Temperatures					
Material Handled	P	vc		oplastic ethane		
	68°F	104°F	68°F	104°F		
Jet Fuels JP 3,4,5	U	U	G	L		
Kerosene Ketones	U U	U U	E	G		
Kraft Liquor (Paper industry)	l E	E E	_			
Lacquer Thinners	Ĺ	Ū	G	_		
Lactic Acid 28 Pct.	E	Е	U	U		
Lard (marginal)	G	L	<u>—</u> Е	_		
Lard Oil Lauric Acid	E E	G E	L	G U		
Lauryl Chloride	Ē	Ē	Ē	Ğ		
Lauryl Sulfate	Е	Е	_	_		
Lead Accetate	E	Е	E	Е		
Lead Arsenate Lead Nitrate	_		_			
Lead Tetra-ethyl	_	_	_	_ _ _		
Lemon Juice	E	G	_	_		
Lime Sulfur	E	E	_			
Linoleic Acid Linseed Oil	E E	E E	L E	U E		
Liquors (Chemical)	E	G	_			
Lubricating Oils	U	Ü	Е	Е		
Magnesium Carbonate	E	E	E	E		
Magnesium Chloride Magnesium Hydroxide	E E	E E	G G	L L		
Magnesium Nitrate	E	E	E	E		
Magnesium Sulfate	Ē	Ē	Ē	Ē		
Maleic Acid 25 Pct. Aqueous	E	Е	L	U		
Maleic Acid 50 Pct.	_	_	_	_		
Maleic Acid Concentrated Malic Acid	E	E	L	U		
Manganese Suphate	_	_	_			
Mayonnaise	Е	Е	_	_		
Mercuric Chloride	G	G	G	L		
Mercuric Cyanide Mercurous Nitrate	G G	G G	G G	G G		
Mercury	G	G	_	<u> </u>		
Metallic Soaps	_	_	_	_		
Methyl Acetate	U	U	_			
Methyl Alcohol Methyl Bromide	L U	U U	L	U —		
Methyl Chloride	Ü	Ü	U	U		
Methyl Ethyl Ketone	U	Ü	L	Ü		
Methyl Isobutyl Ketone	U	U	_	_		
Methyl Sulfate Methyl Sulfuric Acid	E E	G E	E U	G U		
Methylated Spirit		_	_	_		
Methylene Chloride	U	U	U	U		
Milk	E	E	_	_		
Mineral Oils Mineral Spirits	E	G	E	E		
Molasses	E	E	E	E		
Monochlorobenzene	Ū	Ū	_	_		
Naphtha	U	U	Е	E		
Napthalene Nickel Acetate	L E	U E	 E	 E		
Nickel Chloride	Ē	Ē	Ē	Ē		
Nickel Nitrate	Е	Е	Е	Е		
Nickel Sulphate	E	E	E	E		
Nicotine Nicotine Acid	E E	E G	E L	E U		
Nitric Acid (Anhydrous)	Ü	U	Ū	U		
Nitric Acid 10 Pct.	E	G	U	U		
Nitric Acid 25 Pct.	G	L	U	U		
Nitric Acid 35 Pct. Nitric Acid 40 Pct.	G G	L L	U U	U U		
Nitric Acid 40 Fet.	<u> </u>		_	ا ت		
Nitric Acid 60 Pct.	G	U	U	U		
Nitric Acid 68 Pct.	L	U	U	U		
Nitric Acid 70 Pct. Nitrobenzene	U U	U U	U	U U		
Nitrous Oxide	E	E	E	E		
Oats	Ē	Ū	_	_		
Octyl Alcohol	_	_	_	_		
Oils and Fats Oils, Petroleum	E E	G G	E E	E E		
Oleic Acid	G	L	Ü	Ü		
	<u> </u>					

	Hose Materials of Construction and Temperatures			
Material Handled	PVC Thermopl Polyureth			
	68°F	104°F	68°F	104°F
Oleum Olives	U E	U E	U	U
Orange Juice	Ē	E		
Oxalic Acid	E	E	Ū	Ū
Oxygen Ozone	E L	E U	E —	E
Palmitic Acid 10 Pct.	Е	G	U	U
Palmitic Acid 70 Pct. Paraffin	L E	U G	U	U
Peaches	Ē	E		
Peanut Butter	E	G	_	_
Peas Pentachlorophenol in Oil	E G	E L	_	_
Pentane	G	U	-	_
Peracetic Acid 40 Pct. Perchloric Acid 10 Pct.	U G	U L	U U	U U
Perchloric Acid 70 Pct.	Ľ	Ū	Ü	Ü
Perchlorethylene Petrol	U	U		
Petroleum Ether	L	L		
Phenol	U	U	U	U
Phenylhydrazine Phenylhydrazine Hydrochloride	U L	U U		
Phosgene (Gas)	Е	G	_	_
Phosgene (Liquid) Phosphoric Acid — 0-25 Pct.	U E	U E	U	U
Phosphoric Acid — 25-50 Pct.	Е	Е	Ü	U
Phosphoric Acid — 50-90 Pct.	E G	E L	U	U
Phosphorus (Yellow) Phosphorus Pentoxide	U	U	_	_
Phosphorus Trichloride	U	U	_	_
Photographic Chemicals Photographic Developers	E	E —	E	G —
Photographic Emulsions	_	_	_	_
Photographic Fixers Picric Acid	U	U	 U	 U
Pineapple Juice	E	E	_	_
Pitch Plating Solutions	G	L	_	
Brass	E	E	E	E
Cadmium Chromium	E G	E G	E G	E G
Copper	E	E	E	E
Gold	E E	E E	E E	E E
Judium Lead	E	E	E	E
Nickel	E	E	E	E
Rhodium Silver	E E	E E	E E	E E
Tin	E	E	E	E
Zinc Potassium Acid Sulfate	E E	G E	E E	E E
Potassium Antimonate	E	Е	E	E
Potassium Bicarbonate Potassium Bichromate	E E	E E	E E	E E
Potassium Bisulfite	Е	Е	Е	Е
Potassium Bisulphate Potassium Borate 1 Pct.	 E	— Е	 E	— Е
Potassium Bromate 10 Pct.	Е	Е	Е	Е
Potassium Bromide Potassium Carbonate	E E	E E	E E	E E
Potassium Chlorate	Е	Е	G	G
Potassium Chloride Potassium Chromate 40 Pct.	E E	E E	E G	G G
Potassium Cuprocyanide	Е	Е	_	_
Potassium Cyanide Potassium Dichromate 40 Pct.	E E	E E	E G	E G
Potassium Ferricyanide	E	E	E	E
Potassium Fluoride	E	E	E	G
Potassium Hydroxide 10 Pct. Potassium Hydroxide 20 Pct.	E E	E E	L U	U U
Potassium Hydroxide 35 Pct.	Ē	Ē	Ŭ	Ü
Potassium Hydroxide Conc. Potassium Hypochlorite	 G	L L	 U	U
Potassium Nitrate	Е	Е	Е	Е
Potassium Perborate	E	Е	E	E

Because we continually examine ways to improve our products, we reserve the right to alter specifications or discontinue products without prior notice.

Key: E — Excellent

G - Good

L — Limited

U - Unsatisfactory

Key: E — Excellent G — Good				
	Hose Materials of Construction and Temperatures			
Material Handled	PVC			oplastic ethane
	68°F	104°F	68°F	104°F
Potassium Perchlorite	E	E	G	L
Potassium Permanganate 10 Pct. Potassium Persulfate	G E	G E	G E	L E
Potassium Phosphate Potassium Sulfate	— Е	— Е	— Е	— Е
Potassium Sulfide	Е	Е	Е	Е
Potassium Thiosulfate Potatoes	E E	E E	E	E
Propane	Е	Е	Е	Е
Propargyl Alcohol Propyl Alcohol	E E	E L	— G	
Propylene Dichloride	U	U	U	U
Propylene Glycol Prune Juice	U E	U E	U —	U —
Raisins	E E	E	_	_
Ritchfield "A" Weed Killer Salicylic Acid		L —		
Salt Water Selenic Acid	E E	E G	G U	U U
Shortening	G	L	_	_
Silicic Acid Silicone Fluids	E	E	U	U
Silver Cyanide	Е	Е	E	E
Silver Nitrate Silver Plating Solutions	E E	E G	E E	E E
Soap Solution	Е	Е	G	U
Soda Sodium Acetate	E E	E E		<u>—</u> Е
Sodium Acid Sulfate	Ē	Ē	Ē	Ē
Sodium Aluminate Sodium Antimonate	 E	<u>—</u> Е	E	 E
Sodium Arsenite	Е	Е	Е	Е
Sodium Benzoate Sodium Bicarbonate	E E	G E	E E	E E
Sodium Bisulfate	E	E E	E E	E
Sodium Bisulfite Sodium Bromide	E E	E	E	E G
Sodium Carbonate (Soda Ash) Sodium Chlorate	E G	E L	E G	E G
Sodium Chloride	E	Е	E	G
Sodium Cyanide Sodium Dichromate	E E	E G	E E	E G
Sodium Ferricyanide	Е	E	Е	E
Sodium Ferrocyanide Sodium Fluoride	E E	E E	E E	E G
Sodium Hydroxide 10 Pct.	L	L	L	U
Sodium Hydroxide 35 Pct. Sodium Hydroxide 50 Pct.	U U	U U	U —	U —
Sodium Hydroxide Saturated Sodium Hypochlorite	E E	E E	U U	U U
Sodium Nitrate	Е	Е	E	E
Sodium Nitrite Sodium Phosphate-Acid	E G	E G	E U	E U
Sodium Silicate	Е	Е	Е	Е
Sodium Sulfate Sodium Sulfide	E E	E E	E E	E E
Sodium Sulfite	Е	Е	E	Е
Sodium Thisulfate (Hypo) Soya Beans	E E	E U	E —	G —
Soya Oil Soybean Oil	E E	G E	_	_
Spinach	Е	Е	_	_
Squash Stannic Chloride	E E	E E	— Е	 G
Stannous Chloride	Ē	Ğ	Ē	G
Starch Stearic Acid	<u>—</u> Е	— G	 L	 U
Stoddard Solvent	L	Ü	G	G
Styrene Sucrose	U —	U —	_	
Sugar (All Forms)	E	E	_	_
Sulfur Sulfuric Acid 0-10 Pct.	G E	G G	L L	U
Sulfuric Acid 10-40 Pct. Sulfuric Acid 50-60 Pct.	E E	G G	U U	U U
Sulfuric Acid 70 Pct.	Ē	G	Ü	U

	Hose Materials of Construction and Temperatures			
Material Handled	Thermoplast PVC Polyurethan			
	68°F 104°F		68°F	104°F
Sulfuric Acid 95 Pct. Sulfuric Acid 95 Pct. to Fuming Sulfurous Acid Sulphur Dioxide Gas-Dry Sulphur Dioxide Gas-Wet Sulphur Dioxide Gas-Wet Sulphur Dioxide Cas-Wet Sulphur Dioxide Sulphur Dioxide Sulphurous Acid 10 Pct. Sulphurous Acid 10 Pct. Sulphurous Acid 30 Pct. Tall Oil Tallow Tannic Acid Tanning Extracts Tanning Extracts Tanning Extracts Tanning Extracts Tanning Extracts Tanning Extracts Tanning Liquors Tertarlo Acid Tea (Brewed) Tetrathyl Lead Tetrahydrofurane Tetrahydrofurane Tetrahydronaphihalene Thionyl Chloride Tinchoride Titanium Trichloride Titanium Trichloride Titanium Trichloride Toluole Tontole Liges	U L G E U L E U E E E E G U U E E U		U U U U U U U U U U U U U U U U U U U	U U U U U U U U U U U U U U U U U U U
Tomato Juice Tomato Puree & Paste Tomatoes Transformer Oil Tributyl Phosphate Trichlorobenzene Trichloroethylene Tricresyl Phosphate Triethanolamine	E E U U U L	E E E U U U U		
Triethylamine Trimethyl Propane Trisodium Phosphate Turpentine Urea Urine Vanilla Extract Varnish Vegetable Oils Vinegar Vinyl Acetate	G L E L E E U G E U	L U E U G E U L G U		 E G E G L
Vinyl Chloride Vodka Water-Acid Mine Water Water-Distilled Water-Fresh Water-Salt Wetting Agents Whey Whiskey White Gasoline White Liquor (Paper industry)	U E E E E E E E E E E E E E E E E E E E	0 G E E E E G E E		U U U U U G —
Wines Xylene or Xylol Yeast Yogurt Zinc Chloride Zinc Chromate Zinc Cyanide Zinc Nitrate Zinc Sulfate	E U E E E E E E			 - -
Mixtures of Acids: Nitric 15 Pct., Hydrofluoric 4 Pct. Sodium Dichromate 13 Pct., Nitric Acid 16 Pct., Water 71 Pct.	E E	G G	U	U

Because we continually examine ways to improve our products, we reserve the right to alter specifications or discontinue products without prior notice.

EPDM Chemical Resistance Guide

Key: G — Good L - Limited U - Unsatisfactory

	-	-
Material Handled	68°F	104°F
Acetic Acid	G	G
Acetone	G	G
Aluminum Acetate	G	G
Aluminum Chloride	G	G
Aluminum Hydroxide	G	G
Aluminum Sulfate	G	G
Ammonia (Gas)	G	G
Ammonia (Liquid)	G	G
Ammonium Acetate (Conc.)	G	G
Ammonium Chloride	G	G
Ammonium Hydroxide	G	G
Ammonium Nitrate	G	G
Aniline	L	L
Aniline Sulfate	U	U
Barium Chloride	G	G
Barium Hydroxide	G	G
Beer	G	G
Benzen Alcohol	L	L
Benzene	U	U
Bromine	U	U
Butyl Alcohol	L	L
Calcium Carbonate	G	G
Calcium Chloride (Conc.)	G	G
Calcium Hyprocholite (Conc.)L	L	
Carbon Monoxide	G	G
Carbon Tetrachloride	L	L
Carbonic Acid	G	G
Carbonic Acid Gas	G	G
Cetyl Alcohol	L	L
Chlorine - 10% Gas	L	L
- 100% Gas	L	L
(Solution)	L	L
Chloroform	U	U
Chromate (Plating Solution)	L	L
Citric Acid	G	G
Copper Chloride	G	G
Copper Nitrate	G	G
Copper Sulfate	G	G
Creosote Oil	U	U

Material Handled	68°F	104°F
Development Sol.	L	L
Dextrin	G	G
Dichlorethylene	U	U
Dichloro Benzene	U	U
Diethyl Ether	G	G
Emulsifier	G	G
Ether	G	G
Ethyl Acetate	L	L
Ethyl Alcohol - 6%	G	G
- 100%	G	G
Ethylene Chloride	L	L
Ethylene Glycol	G	G
Fluorine	U	U
Glycerol	G	G
Grape Sugar	G	G
Hormamide- 40%	G	G
Hydrochloric Acid - 10%	G	L
- 20%	G	L
Concentrate	G	L
Hydrogen	G	G
Hydrogen Chloride (Anhydrous)	G	L
Hydrogen Peroxide - 3%	U	U
- 30%	U	U
(Above 80%)	U	U
Hydrogen Sulfide	G	G
lodine	U	U
Iron Chloride	G	G
Iron Sulfate	G	G
Isopropyl Alcohol	G	G
Magnesium Carbonate	G	G
Magnesium Chloride	G	G
Magnesium Hydroxide	G	G
Magnesium Sulfate	G	G
Methanol - 20%	G	G
Methyl Alcohol- 6%	G	G
- 100%	G	G
Methyl Ethel Ketone	G	G
Methylene Chloride	L	L
Mineral Oil	U	U

Material Handled	68°F	104°F
Monochloro Benzene	U	U
Nitric Acid - 5%	L	L
- 50%	L	L
- 70%	U	U
- 95%	U	U
Oleic Acid	L	L
Ozone	G	G
Parraffin	U	U
Perchlorethylene	U	U
Phenol	L	L
Phosphoric Acid - 30%	G	G
Photosensitive Emulsion	G	G
Potassium Bichromate	U	U
Potassium Bromide	G	G
Potassium Chloride	G	G
Potassium Cyanide	G	G
Potassium Fluoride	G	G
Potassium Hydroxide - 10%	G	G
(Conc.)	G	G
Potassium Permanganate	U	U
Potassium Phosphate	G	G
Propylene Glycol	G	G
Sake (Alcohol)	G	G
Salt Water	G	G
Sauce	G	G
Sodium Bicarbonate	G	G
Sodium Chloride	G	G
Sodium Hydroxide - 10%	G	G
(Conc.)	G	G
Sodium Hypoclorite - 15%	G	G
Soy Sauce	G	G
Stearic acid	L	L
Sulfur Dioxide	U	U
Sulfuric Acid	L	L
Sulfurous Acid - 30%	L	L
Tetrahydrofuron	L	L
Toluene	U	U
Transformer Oil	U	U
Water	G	G
Zinc Chloride	G	G

SBR Chemical Resistance Guide

 $\text{Key: G} - \text{Good} \qquad \text{L} - \text{Limited} \qquad \text{U} - \text{Unsatisfactory}$

Material Handled	68°F
1,1-dichloroethylene	U
1,2-dichloroethane	U
Acetic Acid (10%)	L
Acetone	L
Aluminum Acetate	L
Aluminum Chloride	G
Aluminum Hydroxide	G
Aluminum Sulfide	L
Ammonia (Gas)	G
Ammonia (Liquid)	G
Ammonium Acetate (Conc.)	G
Ammonium Bicarbonate	G
Ammonium Chloride	G
Ammonium Hydroxide	U
Ammonium Nitrate	G
Aniline	U
Aniline Sulfate	U
Barium Chloride	G
Barium Hydroxide	G
Beer	L
Benzene	U
Benzyl Alcohol	U
Bromine	U
Butyl Alcohol	G
Calcium Carbonate	G
Calcium Chloride (Conc.)	G
Calcium Chloride (in 20% Mesh)	G
Calcium Hypochlorite (15% Cl2)	U
Calcium Hypochlorite (Conc.)	U
Carbon Dioxide	U
Carbon Monoxide	L
Carbon Tetrachloride	U
Carbonic Acid	L
Carbonic Acid Gas	G
Cetyl Alcohol	L
Chlorine (10% Gas)	U
Chlorine (100% Gas)	U
Chlorine (Solution)	U
Chloroform	U

Material Handled	68°F
Chromate (25%)	U
Citric Acid	G
Copper Chloride	G
Copper Nitrate	G
Copper Sulfate	L
Creosote Oil	U
Dextrin	G
Dichlorobenzene	U
Dichloromethane	U
Diethyl Ether	U
Emulsifier	G
Ether	L
Ethyl Acetate	U
Ethyl Alcohol (100%)	G
Ethyl Alcohol (6%)	G
Ethylene Glycol	G
Fluorine	U
Formaldehyde (40%)	L
Glycerol	G
Grape Sugar	G
Hydrochloric Acid (10%)	L
Hydrochloric Acid (20%)	L
Hydrochloric Acid (Conc.)	L
Hydrogen	L
Hydrogen Chloride (Anhydride)	L
Hydrogen Peroxide (3%)	U
Hydrogen Peroxide (30%)	U
Hydrogen Peroxide (80% or more)	U
Hydrogen Sulfide	U
lodine	U
Iron Chloride	G
Iron Sulfate	G
Isopropyl Alcohol	L
Magnesium Carbonate	G
Magnesium Chloride	G
Magnesium Hydroxide	L
Magnesium Sulfate	L
Methyl Alcohol (100%)	G
Methyl Alcohol (6%)	G

Material Handled	68°F
Methyl Ethyl Ketone (MEK)	U
Mineral Oil	U
Monochlorobenzene	U
Nitric Acid (5%)	U
Nitric Acid (50%)	U
Nitric Acid (70%)	U
Nitric Acid (95%)	U
Nitrous Acid (10%)	L
Oleic Acid	U
Oxalic Acid	L
Ozone	U
Paraffin	U
Perchloroethylene	U
Phenol	U
Phosphoric Acid (30%)	U
Potassium Bichromate	U
Potassium Bromide	G
Potassium Chloride	G
Potassium Cyanide	G
Potassium Fluoride	G
Potassium Hydroxide (10%)	L
Potassium Hydroxide (Conc.)	L
Potassium Permanganate	U
Potassium Sulfate	G
Propylene Glycol	L
Sake	G
Salt Water	G
Sodium Bicarbonate	G
Sodium Chloride	G
Sodium Hydroxide (10%)	G
Sodium Hydroxide (Conc.)	G
Soy Sauce	G
Stearic Acid	L
Sulfuric Acid (10%)	U
Tetrahydrofuran	U
Toluene	U
Transformer Oil	U
Water	G
Zinc chloride	G

Tigerflex[™] Products Custom Inquiry Form

Company Profile				
Company Name			_ Contact	
Address	C	ity	St	ate Zip
Phone	Fax		_ E-mail	
Application Details				
Application				
				Indoor 🛚 Outdoor 🔾
Material conveyed				Solid 🛭 Liquid 🖫 Gas 🖫
Type of fittings to be used				
Hose Construction				
Hose style:				
• Smooth profile (e.g. F series): □				
• Convoluted profile (e.g. W series):	i i			
• Externally reinforced (e.g. GT series	s): 🗖			
• Other: Describe				
Similar to existing Tigerflex [™] hose p	art number(s) (if applicable)		
Flex material		Flex color		Food Grade? Yes ☐ No ☐
				Food Grade? Yes 🖬 No 🖫
Yarn reinforcement? Yes ☐ No ☐	Polyur	ethane liner? Yes 🖵	No 🖵	Grounding wire? Yes ☐ No ☐
Hose size(s) (ID)				-
Required working pressure	PSI @ 68°	F Required vac	uum rating	gin/g @ 68° F
Required bending radius	in F	Required hose weigh	t	lbs
Hose Length	ft 7	olerance +/	in	
Approvals required?				
Other requirements				
Delivery Information				
Estimated annual volume		_ Reoccurring? Yes	⊒ No □	Required ship date
Special packaging or shipping requir	ements			
Submit to:				
Fax: (847) 885-9010 • Email: custom	erservice@kı	ıriyama.com • Subm	ission dat	e

Cautionary Statement

All Products sold and distributed by Kuriyama of America, Inc. are in the nature of commodities and they are sold by published specifications and not for particular purposes, uses or applications. Purchaser shall first determine their suitability for the intended purposes, uses or applications and shall either conduct its own engineering studies or tests, or retain qualified engineers, consultants or testing laboratories and consult with them before determining the proper use, suitability or propriety of the merchandise or Products for the intended purposes, uses or applications.

Kuriyama of America, Inc. ("Seller") does not recommend the Products for any particular purpose, use or application, and the Purchaser or user thereof shall assume full responsibility for the suitability, propriety, use and application of the Products. Purchaser shall follow all instructions contained in Seller's catalogs, brochures, technical bulletins and other documents regarding the Products. The Products, including but not limited to, hose, tubing or couplings, may fail due to the use or conveyance of substances at elevated or lowered temperatures or at excessive pressure, the conveyance of abrasive, injurious, flammable, explosive or damaging substances.

Hose or tubing used in bent configurations will be subjected to increased abrasion. Hose clamps or couplings may loosen after initial installation and all sections of hose and tubing including connections, couplings, clamps, conductivity and bonding should be inspected frequently, regularly and consistently, and should be replaced, adjusted or re-tightened for the avoidance of leakage, for the prevention of injuries or damages, and for general safety purposes. Except as indicated in its Limited Warranty, Seller shall not be liable or responsible for direct or indirect injuries or damages caused by or attributed to the failure or malfunction of any Products sold or distributed by it.

Purchasers or users of the Products should frequently and consistently undertake inspections and protective measures with respect to the use and application of Products, which should include the examination of tube and cover, conditions of the hose or tubing, and the identification, repair or replacement of sections showing cracking, blistering, separations, internal and external abrasions, leaking or slipped couplings or connections and make proper proof tests.

Limited Warranty

The Products sold or distributed by Seller are warranted to its customers to be free from defects in material and workmanship at the time of shipment by us, subject to the following provisions. ALL WARRANTY CLAIMS SHALL BE MADE WITHIN SIX (6) MONTHS AFTER SELLER SHIPPED THE PRODUCTS. SELLER'S LIABILITY HEREUNDER IS LIMITED AT SELLER'S EXCLUSIVE DISCRETION. TO 1) THE PURCHASE PRICE OF ANY PRODUCTS PROVING DEFECTIVE; 2) REPAIR OF ANY DEFECTIVE PRODUCT OR PART THEREOF; OR 3) REPLACEMENT OF ANY DEFECTIVE PRODUCT OR PART UPON ITS AUTHORIZED RETURN TO SELLER.

THIS WARRANTY IS IN LIEU OF AND EXCLUDES ALL OTHER WARRANTIES, EXPRESSED, IMPLIED, STATUTORY, OR OTHERWISE CREATED UNDER APPLICABLE LAW INCLUDING, BUT NOT LIMITED TO, THE WARRANTY OF MERCHANTABILITY AND THE WARRANTY OF FITNESS FOR A PARTICULAR PURPOSE. IN NO EVENT SHALL SELLER OR THE MANUFACTURER OF THE PRODUCT BE LIABLE FOR SPECIAL, INCIDENTAL, OR CONSEQUEN-TIAL DAMAGES, INCLUDING LOSS OF PROFITS, WHETHER OR NOT CAUSED BY OR RESULTING FROM THE NEGLIGENCE OF SELLER AND/OR THE MANUFACTURER OF THE PRODUCT, UNLESS SPECIFICALLY PROVIDED HEREIN. IN ADDITION, THIS WARRANTY SHALL NOT APPLY TO ANY PRODUCTS OR PORTIONS THEREOF WHICH HAVE BEEN SUBJECTED TO ABUSE, MISUSE, IMPROPER INSTALLATION, MAINTENANCE, OR OPERATION, ELECTRICAL FAILURE OR ABNORMAL CONDITIONS, AND TO PRODUCTS WHICH HAVE BEEN TAMPERED WITH, ALTERED, MODIFIED, REPAIRED, REWORKED BY ANYONE NOT APPROVED BY SELLER, OR USED IN ANY MANNER INCONSISTENT WITH THE PROVISIONS OF THE "CAUTIONARY STATEMENT" ABOVE OR ANY INSTRUCTIONS OR SPECIFICATIONS PROVIDED WITH OR FOR THE PRODUCT.

09/17/18 REV

Distributed by:

Kuriyama of America, Inc.

Headquarters, Sales Office and Warehouse Location 360 E. State Parkway, Schaumburg, IL 60173-5335 Phone: (847) 755-0360 • Toll-free FAX: (800) 800-0320 International FAX: (847) 885-0996

> Web Site: http://www.kuriyama.com E-Mail: sales@kuriyama.com











CONTACT OUR SALES/WAREHOUSE **LOCATIONS BELOW WHICH SERVE YOUR AREA**

SOUTHWEST WAREHOUSE KURIYAMA OF AMERICA, INC. HOUSTON 200 PORTWALL STREET, SUITE 100 HOUSTON, TX 77029 Phone: (713) 674-8212 Toll Free Phone: (800) 501-6808 FAX: (713) 674-5214 Toll Free FAX: (800) 800-5214 E-Mail: sales@kuriyama.com

WESTERN WAREHOUSE KURIYAMA OF AMERICA, INC. **SANTA FE SPRINGS** 10749 SHOEMAKER AVENUE SANTA FE SPRINGS, CA 90670-4039 Phone: (562) 941-4507 FAX: (562) 941-8940 Toll-Free FAX: (800) 326-8940 E-Mail: sales@kuriyama.com

SOUTHEAST WAREHOUSE FORTNEY SALES CO., INC. 4221 CANTRELL ROAD NW ACWORTH, GA 30101 PHONE: (770) 427-6528 FAX: (770) 423-9249 Toll Free FAX: (800) 423-9249 Web Site: www.fortneysales.com E-Mail: sales@fortneysales.com

EASTERN WAREHOUSE EASTERN RUBBER & PLASTICS CO., INC. 100 GOLDMAN DR. PLUMSTED INDUSTRIAL PARK CREAM RIDGE, NJ 08514 Phone: (609) 758-0100 FAX: (609) 758-0102 Toll Free FAX: (800) 445-7138 Web Site: www.easternrubber.com E-Mail: sales@easternrubber.com

IN CANADA:

KURI TEC CORPORATION 140 ROY BOULEVARD BRANTFORD, ON, CANADA N3R 7K2 Phone: (519) 753-6717 FAX: (519) 753-7737 Web Site: http://www.kuritec.com E-Mail: sales@kuritec.com

IN MEXICO:

KURIYAMA DE MÉXICO S DE RL DE CV AV JOSE PALOMO MARTINEZ NO 520-20 **BODEGA 5** PARQUE INDUSTRIAL OMOLAP APODACA, N.L. CP:66633, MÉXICO Telefonos: (81) 1086-1870 O 71 Lada sin Costo 01 800 822 52 00 FAX: (81) 1086-1869 Internet: www.kuriyama.com Correo Electronico: ventas@kuriyama.com



